Optimization Toolbox 3 User's Guide

MATLAB®



How to Contact The MathWorks



a

www.mathworks.comWebcomp.soft-sys.matlabNewsgroupwww.mathworks.com/contact_TS.htmlTechnical Support

suggest@mathworks.com bugs@mathworks.com doc@mathworks.com service@mathworks.com info@mathworks.com Product enhancement suggestions Bug reports Documentation error reports Order status, license renewals, passcodes Sales, pricing, and general information



>

508-647-7001 (Fax)

508-647-7000 (Phone)

The MathWorks, Inc. 3 Apple Hill Drive Natick, MA 01760-2098

For contact information about worldwide offices, see the MathWorks Web site.

Optimization Toolbox User's Guide

© COPYRIGHT 1990–2007 by The MathWorks, Inc.

The software described in this document is furnished under a license agreement. The software may be used or copied only under the terms of the license agreement. No part of this manual may be photocopied or reproduced in any form without prior written consent from The MathWorks, Inc.

FEDERAL ACQUISITION: This provision applies to all acquisitions of the Program and Documentation by, for, or through the federal government of the United States. By accepting delivery of the Program or Documentation, the government hereby agrees that this software or documentation qualifies as commercial computer software or commercial computer software documentation as such terms are used or defined in FAR 12.212, DFARS Part 227.72, and DFARS 252.227-7014. Accordingly, the terms and conditions of this Agreement and only those rights specified in this Agreement, shall pertain to and govern the use, modification, reproduction, release, performance, display, and disclosure of the Program and Documentation by the federal government (or other entity acquiring for or through the federal government) and shall supersede any conflicting contractual terms or conditions. If this License fails to meet the government's needs or is inconsistent in any respect with federal procurement law, the government agrees to return the Program and Documentation, unused, to The MathWorks, Inc.

Trademarks

MATLAB, Simulink, Stateflow, Handle Graphics, Real-Time Workshop, and xPC TargetBox are registered trademarks, and SimBiology, SimEvents, and SimHydraulics are trademarks of The MathWorks, Inc.

Other product or brand names are trademarks or registered trademarks of their respective holders.

Patents

The MathWorks products are protected by one or more U.S. patents. Please see www.mathworks.com/patents for more information.

Revision History

November 1990 December 1996 January 1999 September 2000 June 2001 September 2003 June 2004 October 2004 March 2005 September 2005 March 2006 September 2006 March 2007 First printing Second printing Third printing Fourth printing Online only Sixth printing Seventh printing

For MATLAB 5 For Version 2 (Release 11) For Version 2.1 (Release 12) Revised for Version 2.3 (Release 12.1) Revised for Version 2.3 (Release 13SP1) Revised for Version 3.0 (Release 14) Revised for Version 3.0.1 (Release 14SP1) Revised for Version 3.0.2 (Release 14SP2) Revised for Version 3.0.3 (Release 14SP3) Revised for Version 3.0.4 (Release 2006a) Revised for Version 3.1 (Release 2006b) Revised for Version 3.1.1 (Release 2007a)

Acknowledgments

The MathWorks would like to acknowledge the following contributors to Optimization Toolbox.

Thomas F. Coleman researched and contributed the large-scale algorithms for constrained and unconstrained minimization, nonlinear least squares and curve fitting, constrained linear least squares, quadratic programming, and nonlinear equations.

Dr. Coleman is Dean of Faculty of Mathematics and Professor of Combinatorics and Optimization at University of Waterloo.

Dr. Coleman has published 4 books and over 70 technical papers in the areas of continuous optimization and computational methods and tools for large-scale problems.

Yin Zhang researched and contributed the large-scale linear programming algorithm.

Dr. Zhang is Professor of Computational and Applied Mathematics on the faculty of the Keck Center for Interdisciplinary Bioscience Training at Rice University.

Dr. Zhang has published over 50 technical papers in the areas of interior-point methods for linear programming and computation mathematical programming.

Getting Started

1

What Is Optimization Toolbox?	1-2
Introduction	1-2
Optimization Functions	1-2
Optimization Toolbox GUI	1-2
Optimization Example	1-4
optimization znampie internet interne	1-4
The Problem	
	1-4
The Problem	1-4 1-5

Tutorial

Introduction	2-3
Problems Covered by the Toolbox	2-3
Using the Optimization Functions	2-6
Medium- and Large-Scale Algorithms	2-7
Examples That Use Standard Algorithms	2-9
Introduction	2-9
Unconstrained Minimization Example	2-10
Nonlinear Inequality Constrained Example	2-12
Constrained Example with Bounds	2-13
Constrained Example with Gradients	2-15
Gradient Check: Analytic Versus Numeric	2-17
Equality Constrained Example	2-18
Maximization	2-19
Greater-Than-Zero Constraints	2-19
Avoiding Global Variables via Anonymous and Nested	
Functions	2-20
Nonlinear Equations with Analytic Jacobian	2-22

Nonlinear Equations with Finite-Difference Jacobian	2-25
Multiobjective Examples	2-26
Large-Scale Examples	2-40
Introduction	2-40
Problems Covered by Large-Scale Methods	2-41
Nonlinear Equations with Jacobian	2-45
Nonlinear Equations with Jacobian Sparsity Pattern	2-47
Nonlinear Least-Squares with Full Jacobian Sparsity	
Pattern	2-50
Nonlinear Minimization with Gradient and Hessian	2-51
Nonlinear Minimization with Gradient and Hessian	
Sparsity Pattern	2-53
Nonlinear Minimization with Bound Constraints and	
Banded Preconditioner	2-55
Nonlinear Minimization with Equality Constraints	2-59
Nonlinear Minimization with a Dense but Structured	
Hessian and Equality Constraints	2-61
Quadratic Minimization with Bound Constraints	2-65
Quadratic Minimization with a Dense but Structured	
Hessian	2-67
Linear Least-Squares with Bound Constraints	2-72
Linear Programming with Equalities and Inequalities	2-73
Linear Programming with Dense Columns in the	
Equalities	2-75
Default Options Settings	2-78
Introduction	2-78
Changing the Default Settings	2-78
Displaying Itanative Output	2-81
Displaying Iterative Output Most Common Output Headings	2-81 2-81
Function-Specific Output Headings	2-81 2-82
Function-specific Output freadings	4-04
Calling an Output Function Iteratively	2-88
What the Example Does	2-88
Output Function	2-89
Creating the M-File for the Example	2-90
Running the Example	2-92
Optimizing Anonymous Functions Instead of	
M-Files	2-95

Other Examples That Use this Technique	2-96
Typical Problems and How to Deal with Them	2-98
Selected Bibliography	2-102

Standard Algorithms

Optimization Overview	3-4
Demos of Medium-Scale Methods	3-5
Unconstrained Optimization	3-6
Introduction	3-6
Quasi-Newton MethodsLine Search	3-7 3-9
	J-J
Quasi-Newton Implementation	3-11
Hessian Update	3-11
Line Search Procedures	3-11
Least-Squares Optimization	3-18
Introduction	3-18
Gauss-Newton Method	3-20
Levenberg-Marquardt Method	3-21
Nonlinear Least-Squares Implementation	3-22
Nonlinear Systems of Equations	3-25
Introduction	3-25
Gauss-Newton Method	3-25
Trust-Region Dogleg Method	3-25
Nonlinear Equations Implementation	3-27
	0-41
Constrained Optimization	3-29
Introduction	3-29
Sequential Quadratic Programming (SQP)	3-30

Quadratic Programming (QP) Subproblem	3-31
SQP Implementation	3-32
Simplex Algorithm	3-39
Multiobjective Optimization	3-43
Introduction	3-43
Weighted Sum Method	3-46
Epsilon-Constraint Method	3-47
Goal Attainment Method	3-49
Algorithm Improvements for the Goal Attainment Method	3-50
neenou	0-00
Selected Bibliography	3-53

Large-Scale Algorithms

Trust-Region Methods for Nonlinear Minimization	4-3
Demos of Large-Scale Methods	4-6
Preconditioned Conjugate Gradients	4-7
Algorithm	4-7
Linearly Constrained Problems	4-9
Linear Equality Constraints	4-9
Box Constraints	4-10
Nonlinear Least-Squares	4-12
Quadratic Programming	4-13
Linear Least-Squares	4-14
Large-Scale Linear Programming	4-15
Introduction	4-15

Main Algorithm Preprocessing	
Selected Bibliography	4-20

Optimization Tool

Getting Started with the Optimization Tool	5-2
Introduction	5 -2
Opening the Optimization Tool	5 -2
Steps for Using the Optimization Tool	5-4
Selecting a Solver	5-5
Defining the Problem	5-7
Introduction	5-7
bintprog Problem Setup	5-8
fgoalattain Problem Setup	5-10
fminbnd Problem Setup	5-11
fmincon Problem Setup	5-12
fminimax Problem Setup	5-14
fminsearch Problem Setup	5-15
fminunc Problem Setup	5-16
fseminf Problem Setup	5-17
fsolve Problem Setup	5-18
fzero Problem Setup	5-19
linprog Problem Setup	5-20
lsqcurvefit Problem Setup	5-22
lsqlin Problem Setup	5-23
lsqnonlin Problem Setup	5-24
lsqnonneg Problem Setup	5-25
quadprog Problem Setup	5-26
Running a Problem in the Optimization Tool	5-28
Introduction	5-28
Pausing and Stopping the Algorithm	5-28
Viewing Results	5-29
Final Point	5-29

Specifying the Options	5-30
Stopping Criteria	5-30
Function Value Check	5-32
User-Supplied Derivatives	5-32
Approximated Derivatives	5-33
Algorithm Settings	5-34
Multiobjective Problem Settings	5-37
Inner Iteration Stopping Criteria	5-37
Plot Functions	5-39
Output function	5-40
Display to Command Window	5-40
Getting Help in the Optimization Tool Quick Reference Additional Help Importing and Exporting Your Work	5-42 5-42 5-42 5-43
Starting a New Problem	5-43
Exporting to the MATLAB Workspace	5-43 5-44
Generating an M-File	5-45
Closing the Optimization Tool	5-46
Importing Your Work	5-46
Optimization Tool Examples	5-47
Optimization Tool with the fmincon Solver	5-47
Optimization Tool with the lsqlin Solver	5-51

Argument and Options Reference

Function Arguments	6-2
Optimization Options	6-8
Options Structure	6-8
Output Function	6-16
Plot Functions	6-25

7

8

Minimization	7-2
Equation Solving	7-2
Least Squares (Curve Fitting)	7-3
Graphical User Interface	7-3
Utility	7-3

Functions — Alphabetical List

Index

Getting Started

What Is Optimization Toolbox? (p. 1-2)

Optimization Example (p. 1-4)

Introduces the toolbox and describes the types of problems it is designed to solve.

Presents an example that illustrates how to use the toolbox.

What Is Optimization Toolbox?

- "Introduction" on page 1-2
- "Optimization Functions" on page 1-2
- "Optimization Toolbox GUI" on page 1-2

Introduction

Optimization Toolbox extends the capability of the MATLAB® numeric computing environment. The toolbox includes routines for many types of optimization including

- Unconstrained nonlinear minimization
- Constrained nonlinear minimization, including goal attainment problems, minimax problems, and semi-infinite minimization problems
- Quadratic and linear programming
- Nonlinear least-squares and curve fitting
- Nonlinear system of equation solving
- Constrained linear least squares
- Sparse and structured large-scale problems

Optimization Functions

All the toolbox functions are MATLAB M-files, made up of MATLAB statements that implement specialized optimization algorithms. You can view the MATLAB code for these functions using the statement

```
type function_name
```

You can extend the capabilities of Optimization Toolbox by writing your own M-files, or by using the toolbox in combination with other toolboxes, or with MATLAB or Simulink[®].

Optimization Toolbox GUI

The Optimization Tool (optimtool) is a GUI for selecting a solver, specifying the optimization options, and running problems. You can define and modify

problems quickly with the GUI. You can also import and export from the MATLAB workspace and generate M-files containing your configuration for the solver and options.

Optimization Example

This section presents an example that illustrates how to solve an optimization problem using the toolbox function lsqlin, which solves linear least squares problems. This section covers the following topics:

- "The Problem" on page 1-4
- "Setting Up the Problem" on page 1-4
- "Finding the Solution" on page 1-5
- "More Examples" on page 1-6

The Problem

The problem in this example is to find the point on the plane $x_1 + 2x_2 + 4x_3 = 7$ that is closest to the origin. The easiest way to solve this problem is to minimize the square of the distance from a point $x = (x_1, x_2, x_3)$ on the plane to the origin, which returns the same optimal point as minimizing the actual distance. Since the square of the distance from an arbitrary point (x_1, x_2, x_3) to the origin is $x_1^2 + x_2^2 + x_3^2$, you can describe the problem as follows:

$$\min_{x} f(x) = x_1^2 + x_2^2 + x_3^2$$

subject to the constraint

 $x_1 + 2x_2 + 4x_3 = 7$

The function f(x) is called the *objective function* and $x_1 + 2x_2 + 4x_3 = 7$ is an *equality constraint*. More complicated problems might contain other equality constraints, inequality constraints, and upper or lower bound constraints.

Setting Up the Problem

This section shows how to set up the problem before applying the function lsqlin, which solves linear least squares problems of the following form:

$$\min_{x} f(x) = \|Cx - d\|^2$$

where $||Cx - d||^2$ is the norm of Cx - d squared, subject to the constraints

 $\begin{array}{l} Ax \leq b \\ Aeq \cdot x = b \, eq \end{array}$

To set up the problem, you must create variables for the parameters C, d, A, b, Aeq, and beq. lsqlin accepts these variables as input arguments with the following syntax:

x = lsqlin(C, d, A, b, Aeq, beq)

To create the variables, do the following steps:

Create Variables for the Objective Function

1 Since you want to minimize $x_1^2 + x_2^2 + x_3^2 = ||x||^2$, you can set *C* to be the 3-by-3 identity matrix and *d* to be a 3-by-1 vector of zeros, so that Cx - d = x.

C = eye(3); d = zeros(3,1);

Create Variables for the Constraints

2 Since this example has no inequality constraints, you can set A and b to be empty matrices in the input arguments.

You can represent the equality constraint $x_1 + 2x_2 + 4x_3 = 7$ in matrix form as

 $Aeq \cdot x = beq$

where Aeq = [1 2 4] and beq = [7]. To create variables for Aeq and beq, enter

Aeq = [1 2 4]; beq = [7];

Finding the Solution

To solve the optimization problem, enter

The minimum occurs at the point x and fval is the square of the distance from x to the origin.

Note In this example, lsqlin issues a warning that it is switching from its default *large-scale* algorithm to its *medium-scale* algorithm. This message has no bearing on the result, so you can safely ignore it. "Using the Optimization Functions" on page 2-6 provides more information on large- and medium-scale algorithms.

More Examples

The following sections contain more examples of solving optimization problems:

- "Examples That Use Standard Algorithms" on page 2-9
- "Large-Scale Examples" on page 2-40
- Optimization Tool Example contains the example shown above for lsqlin using the Optimization Tool.

2

Tutorial

The Tutorial provides information on how to use the toolbox functions. It also provides examples for solving different optimization problems.

Summarizes, in tabular form, Introduction (p. 2-3) functions available for minimization, equation solving, and solving least-squares or data fitting problems. It also provides basic guidelines for using optimization routines and introduces algorithms and line-search strategies available for solving medium- and large-scale problems. Examples That Use Standard Presents medium-scale algorithms through a selection of minimization Algorithms (p. 2-9) examples. These examples include unconstrained and constrained problems, as well as problems with and without user-supplied gradients. This section also discusses maximization, greater-than-zero constraints, passing additional arguments, and multiobjective examples.

Large-Scale Examples (p. 2-40)	Presents large-scale algorithms through a selection of large-scale examples. These examples include specifying sparsity structures, and preconditioners, as well as unconstrained and constrained problems.
Default Options Settings (p. 2-78)	Describes the use of default options settings, how to change them and how to determine which options are used by a specified function. It also Includes examples of setting some commonly used options.
Displaying Iterative Output (p. 2-81)	Describes iterative output you can display in the Command Window.
Calling an Output Function Iteratively (p. 2-88)	Describes how to make an optimization function call an output function at each iteration.
Optimizing Anonymous Functions Instead of M-Files (p. 2-95)	Describes how to represent a mathematical function at the command line by creating an anonymous function from a string expression. It also includes an example for passing additional parameters.
Typical Problems and How to Deal with Them (p. 2-98)	Provides tips to improve solutions found using optimization functions, improve efficiency of algorithms, overcome common difficulties, and transform problems typically not in standard form.
Selected Bibliography (p. 2-102)	Lists published materials that support concepts implemented in Optimization Toolbox.

Introduction

Optimization is the process of finding the minimum or maximum of a function, usually called the *objective function*. Optimization Toolbox consists of functions that perform minimization (or maximization) on general nonlinear functions. The toolbox also provides functions for nonlinear equation solving and least-squares (data-fitting) problems.

This introduction includes the following sections:

- "Problems Covered by the Toolbox" on page 2-3
- "Using the Optimization Functions" on page 2-6
- "Medium- and Large-Scale Algorithms" on page 2-7

Problems Covered by the Toolbox

The following tables show the functions available for minimization, equation solving, binary integer programming problems, and solving least-squares or data-fitting problems.

Minimization

Туре	Notation	Function
Scalar minimization	$\min_{x} f(x) \text{ such that } x_1 < x < x_2$	fminbnd
Unconstrained minimization	$\min_{x} f(x)$	fminunc, fminsearch
Linear programming	$ \begin{array}{l} \min_{x} f^{T}x \text{such that} \\ A \cdot x \leq b, A eq \cdot x = b eq, l \leq x \leq u \end{array} $	linprog
Quadratic programming	$ \begin{array}{l} \min_{x} \frac{1}{2}x^{T}Hx + f^{T}x \text{such that} \\ A \cdot x \leq b, Aeq \cdot x = beq, l \leq x \leq u \end{array} $	quadprog

Minimization (Continued)

Туре	Notation	Function
Constrained minimization	$ \min_{x} f(x) \text{ such that} c(x) \le 0, \ ceq(x) = 0 A \cdot x \le b, \ Aeq \cdot x = beq, \ l \le x \le u $	fmincon
Goal attainment	$F(x) - w\gamma \leq \text{goal}$ $\min_{x, \gamma} \gamma \text{ such that } \begin{array}{l} c(x) \leq 0, \ ceq(x) = 0 \\ A \cdot x \leq b, \ Aeq \cdot x = beq, \ l \leq x \leq u \end{array}$	fgoalattain
Minimax	$\begin{array}{l} \min\limits_{x} \max\limits_{\{F_i\}} \{F_i(x)\} \\ \text{such that} \\ c(x) \leq 0, \ ceq(x) = 0 \\ A \cdot x \leq b, \ Aeq \cdot x = beq, \ l \leq x \leq u \end{array}$	fminimax
Semi-infinite minimization	$\begin{array}{l} \min_{x} f(x) \; \text{such that} \\ K(x,w) \leq 0 \; \text{for all} \; w \\ c(x) \leq 0, \; ceq(x) = \; 0 \\ A \cdot x \leq b, \; Aeq \cdot x = beq, \; l \leq x \leq u \end{array}$	fseminf
Binary integer programming	$\begin{array}{ll} \underset{x}{\operatorname{ninimize}} & f' \cdot x \\ & x \\ & \text{such that} \\ & A \cdot x \leq b \\ & A eq \cdot x = b eq \\ & x \\ & x \\ & x \\ & x \\ \end{array}$	bintprog

Equation Solving

Туре	Notation	Function
Linear equations	$C \cdot x = d, n$ equations, n variables	\ (matrix left division)
Nonlinear equation of one variable	f(a) = 0	fzero
Nonlinear equations	F(x) = 0, n equations, n variables	fsolve

Least-Squares (Curve Fitting)

Туре	Notation	Function
Linear least-squares	$\min_{x} \ C \cdot x - d\ _{2}^{2}, m \text{ equations, } n \text{ variables}$	\ (matrix left division)
Nonnegative linear-least-squares	$\min_{x} \ C \cdot x - d\ _{2}^{2} \text{ such that } x \ge 0$	lsqnonneg
Constrained linear-least-squares	$\min_{\substack{x \\ A \ x \le b}} \frac{\ C \cdot x - d\ _2^2}{\ c - x - d\ _2} \text{ such that}$	lsqlin
Nonlinear least-squares	$ \min_{\substack{x \\ l \leq x \leq u}} \frac{1}{2} \ F(x)\ _2^2 = \frac{1}{2} \sum_{i} F_i(x)^2 \text{ such that } $	lsqnonlin
Nonlinear curve fitting	$\min_{x} \frac{1}{2} \ F(x, xdata) - ydata\ _{2}^{2} \text{ such that} \\ l \le x \le u$	lsqcurvefit

Using the Optimization Functions

This section provides some basic information about using the optimization functions.

Defining the Objective Function

Many of the optimization functions require you to create a MATLAB function that computes the objective function. The function should accept vector inputs and return a scalar output of type double. There are two ways to create the objective function:

• Create an anonymous function at the command line. For example, to create an anonymous function for x^2 , enter

square = $@(x) x.^2;$

You then call the optimization function with square as the first input argument. You can use this method if the objective function is relatively simple and you do not need to use it again in a future MATLAB session.

• Write an M-file for the function. For example, to write the function *x*² as a M-file, open a new file in the MATLAB editor and enter the following code:

```
function y = square(x)
y = x.^2;
```

You can then call the optimization function with @square as the first input argument. The @ sign creates a function handle for square. Use this method if the objective function is complicated or you plan to use it for more than one MATLAB session.

Note Because the functions in Optimization Toolbox only accept inputs of type double, user-supplied objective and nonlinear constraint functions must return outputs of type double.

Maximizing Versus Minimizing

The optimization functions in the toolbox minimize the objective function. To maximize a function f, apply an optimization function to minimize -f. The

resulting point where the maximum of f occurs is also the point where the minimum of -f occurs.

Changing Options

You can change the default options for an optimization function by passing in an options structure, which you create using the function optimset, as an input argument. See "Default Options Settings" on page 2-78 for more information.

Supplying the Gradient

Many of the optimization functions use the gradient of the objective function to search for the minimum. You can write a function that computes the gradient and pass it to an optimization function using the options structure. "Constrained Example with Gradients" on page 2-15 provides an example of how to do this. Providing a gradient function improves the accuracy and speed of the optimization function. However, for some objective functions it might not be possible to provide a gradient function, in which case the optimization function calculates it using an adaptive finite-difference method.

Medium- and Large-Scale Algorithms

This guide separates "medium-scale" algorithms from "large-scale" algorithms. Medium-scale is not a standard term and is used here only to distinguish these algorithms from the large-scale algorithms, which are designed to handle large-scale problems efficiently.

Medium-Scale Algorithms

Optimization Toolbox routines offer a choice of algorithms and line search strategies. The principal algorithms for unconstrained minimization are the Nelder-Mead simplex search method and the BFGS (Broyden, Fletcher, Goldfarb, and Shanno) quasi-Newton method. For constrained minimization, minimax, goal attainment, and semi-infinite optimization, variations of *sequential quadratic programming* (SQP) are used. Nonlinear least-squares problems use the Gauss-Newton and Levenberg-Marquardt methods. Nonlinear equation solving also uses the trust-region dogleg algorithm. A choice of line search strategy is given for unconstrained minimization and nonlinear least-squares problems. The line search strategies use safeguarded cubic and quadratic interpolation and extrapolation methods.

Large-Scale Algorithms

All the large-scale algorithms, except linear programming, are trust-region methods. Bound constrained problems are solved using reflective Newton methods. Equality constrained problems are solved using a projective preconditioned conjugate gradient iteration. You can use sparse iterative solvers or sparse direct solvers in solving the linear systems to determine the current step. Some choice of preconditioning in the iterative solvers is also available.

The linear programming method is a variant of Mehrotra's predictor-corrector algorithm, a primal-dual interior-point method.

Examples That Use Standard Algorithms

- "Introduction" on page 2-9
- "Unconstrained Minimization Example" on page 2-10
- "Nonlinear Inequality Constrained Example" on page 2-12
- "Constrained Example with Bounds" on page 2-13
- "Constrained Example with Gradients" on page 2-15
- "Gradient Check: Analytic Versus Numeric" on page 2-17
- "Equality Constrained Example" on page 2-18
- "Maximization" on page 2-19
- "Greater-Than-Zero Constraints" on page 2-19
- "Avoiding Global Variables via Anonymous and Nested Functions" on page 2-20
- "Nonlinear Equations with Analytic Jacobian" on page 2-22
- "Nonlinear Equations with Finite-Difference Jacobian" on page 2-25
- "Multiobjective Examples" on page 2-26

Introduction

This section presents the *medium-scale* (i.e., standard) algorithms through a tutorial. Examples similar to those in the first part of this tutorial ("Unconstrained Minimization Example" on page 2-10 through the "Equality Constrained Example" on page 2-18) can also be found in the tutorial walk-through demo, tutdemo. (From the MATLAB Help browser or the MathWorks Web site documentation, you can click the demo name to display the demo.)

Note Medium-scale is not a standard term and is used to differentiate these algorithms from the large-scale algorithms described in Chapter 4, "Large-Scale Algorithms".

The tutorial uses the functions fminunc, fmincon, and fsolve. The other optimization routines, fgoalattain, fminimax, lsqnonlin, and fseminf, are used in a nearly identical manner, with differences only in the problem formulation and the termination criteria. The section "Multiobjective Examples" on page 2-26 discusses multiobjective optimization and gives several examples using lsqnonlin, fminimax, and fgoalattain, including how Simulink can be used in conjunction with the toolbox.

Unconstrained Minimization Example

Consider the problem of finding a set of values $[x_1, x_2]$ that solves

$$\underset{x}{\text{minimize}} \quad f(x) = e^{x_1} (4x_1^2 + 2x_2^2 + 4x_1x_2 + 2x_2 + 1)$$
(2-1)

To solve this two-dimensional problem, write an M-file that returns the function value. Then, invoke the unconstrained minimization routine fminunc.

Step 1: Write an M-file objfun.m.

```
function f = objfun(x)
f = \exp(x(1))*(4*x(1)^2+2*x(2)^2+4*x(1)*x(2)+2*x(2)+1);
```

Step 2: Invoke one of the unconstrained optimization routines.

```
x0 = [-1,1]; % Starting guess
options = optimset('LargeScale','off');
[x,fval,exitflag,output] = fminunc(@objfun,x0,options)
```

After 40 function evaluations, this produces the solution

x = 0.5000 -1.0000

The function at the solution x is returned in fval:

fval = 3.6609e-015

The exitflag tells whether the algorithm converged. exitflag = 1 means a local minimum was found.

```
exitflag =
1
```

The output structure gives more details about the optimization. For fminunc, it includes the number of iterations in iterations, the number of function evaluations in funcCount, the final step-size in stepsize, a measure of first-order optimality (which in this unconstrained case is the infinity norm of the gradient at the solution) in firstorderopt, and the type of algorithm used in algorithm:

```
output =
    iterations: 8
    funcCount: 66
    stepsize: 1
    firstorderopt: 1.2284e-007
    algorithm: 'medium-scale: Quasi-Newton line search'
    message: [1x85 char]
```

When more than one local minimum exists, the initial guess for the vector $[x_1, x_2]$ affects both the number of function evaluations and the value of the solution point. In the preceding example, x0 is initialized to [-1, 1].

The variable options can be passed to fminunc to change characteristics of the optimization algorithm, as in

```
x = fminunc(@objfun,x0,options);
```

options is a structure that contains values for termination tolerances and algorithm choices. An options structure can be created using the optimset function:

```
options = optimset('LargeScale','off');
```

In this example, we have turned off the default selection of the large-scale algorithm and so the medium-scale algorithm is used. Other options include controlling the amount of command line display during the optimization iteration, the tolerances for the termination criteria, whether a user-supplied gradient or Jacobian is to be used, and the maximum number of iterations or function evaluations. See optimset, the individual optimization functions, and "Optimization Options" on page 6-8 for more options and information.

Nonlinear Inequality Constrained Example

If inequality constraints are added to Equation 2-1, the resulting problem can be solved by the fmincon function. For example, find x that solves

$$\underset{x}{\text{minimize }} f(x) = e^{x_1} (4x_1^2 + 2x_2^2 + 4x_1x_2 + 2x_2 + 1)$$
(2-2)

subject to the constraints

$$\begin{array}{l} x_1 x_2 - x_1 - x_2 \leq -1.5 \\ x_1 x_2 \geq -10 \end{array}$$

Because neither of the constraints is linear, you cannot pass the constraints to fmincon at the command line. Instead you can create a second M-file, confun.m, that returns the value at both constraints at the current x in a vector c. The constrained optimizer, fmincon, is then invoked. Because fmincon expects the constraints to be written in the form $c(x) \leq 0$, you must rewrite your constraints in the form

$$x_1 x_2 - x_1 - x_2 + 1.5 \le 0$$

-x_1 x_2 - 10 \le 0 (2-3)

Step 1: Write an M-file objfun.m for the objective function.

```
function f = objfun(x)
f = \exp(x(1))*(4*x(1)^2 + 2*x(2)^2 + 4*x(1)*x(2) + 2*x(2) + 1);
```

Step 2: Write an M-file confun.m for the constraints.

```
function [c, ceq] = confun(x)
% Nonlinear inequality constraints
c = [1.5 + x(1)*x(2) - x(1) - x(2);
        -x(1)*x(2) - 10];
% Nonlinear equality constraints
ceq = [];
```

Step 3: Invoke constrained optimization routine.

```
x0 = [-1,1]; % Make a starting guess at the solution
options = optimset('LargeScale','off');
[x, fval] = ...
fmincon(@objfun,x0,[],[],[],[],[],[],@confun,options)
```

After 38 function calls, the solution x produced with function value fval is

```
x =
-9.5474 1.0474
fval =
0.0236
```

You can evaluate the constraints at the solution by entering

[c,ceq] = confun(x)

This returns very small numbers close to zero, such as

```
c =
1.0e-007 *
-0.9032
0.9032
ceq =
[]
```

Note that both constraint values are, to within a small tolerance, less than or equal to 0; that is, x satisfies $c(x) \leq 0$.

Constrained Example with Bounds

The variables in x can be restricted to certain limits by specifying simple bound constraints to the constrained optimizer function. For fmincon, the command

```
x = fmincon(@objfun,x0,[],[],[],[],lb,ub,@confun,options);
```

limits x to be within the range $lb \leq x \leq ub$.

To restrict x in Equation 2-2 to be greater than 0 (i.e., $x_1 \geq 0$, $x_2 \geq 0),$ use the commands

```
x0 = [-1,1]; % Make a starting guess at the solution
lb = [0,0]; % Set lower bounds
ub = []; % No upper bounds
options = optimset('LargeScale','off');
[x,fval] = ...
fmincon(@objfun,x0,[],[],[],[],lb,ub,@confun,options)
[c, ceq] = confun(x)
```

Note that to pass in the lower bounds as the seventh argument to fmincon, you must specify values for the third through sixth arguments. In this example, we specified [] for these arguments since there are no linear inequalities or linear equalities.

After 13 function evaluations, the solution produced is

```
x =
0 1.5000
fval =
8.5000
c =
0
-10
ceq =
[]
```

When 1b or ub contains fewer elements than x, only the first corresponding elements in x are bounded. Alternatively, if only some of the variables are bounded, then use - inf in 1b for unbounded below variables and inf in ub for unbounded above variables. For example,

```
lb = [-inf 0];
ub = [10 inf];
```

bounds $x_1 \le 10$, $0 \le x_2 x_1$ has no lower bound, and x_2 has no upper bound. Using inf and -inf give better numerical results than using a very large positive number or a very large negative number to imply lack of bounds. Note that the number of function evaluations to find the solution is reduced because we further restricted the search space. Fewer function evaluations are usually taken when a problem has more constraints and bound limitations because the optimization makes better decisions regarding step size and regions of feasibility than in the unconstrained case. It is, therefore, good practice to bound and constrain problems, where possible, to promote fast convergence to a solution.

Constrained Example with Gradients

Ordinarily the medium-scale minimization routines use numerical gradients calculated by finite-difference approximation. This procedure systematically perturbs each of the variables in order to calculate function and constraint partial derivatives. Alternatively, you can provide a function to compute partial derivatives analytically. Typically, the problem is solved more accurately and efficiently if such a function is provided.

To solve Equation 2-2 using analytically determined gradients, do the following.

Step 1: Write an M-file for the objective function and gradient.

Step 2: Write an M-file for the nonlinear constraints and the gradients of the nonlinear constraints.

ceq=[]; DCeq = [];

G contains the partial derivatives of the objective function, f, returned by objfungrad(x), with respect to each of the elements in x:

$$\frac{\partial f}{\partial x} = \begin{bmatrix} e^{x_1}(4x_1^2 + 2x_2^2 + 4x_1x_2 + 2x_2 + 1) + e^{x_1}(8x_1 + 4x_2) \\ e^{x_1}(4x_1 + 4x_2 + 2) \end{bmatrix}$$
(2-4)

The columns of DC contain the partial derivatives for each respective constraint (i.e., the ith column of DC is the partial derivative of the ith constraint with respect to x). So in the above example, DC is

$$\begin{bmatrix} \frac{\partial c_1}{\partial x_1} & \frac{\partial c_2}{\partial x_1} \\ \frac{\partial c_1}{\partial x_2} & \frac{\partial c_2}{\partial x_2} \end{bmatrix} = \begin{bmatrix} x_2 - 1 & -x_2 \\ x_1 - 1 & -x_1 \end{bmatrix}$$
(2-5)

Since you are providing the gradient of the objective in objfungrad.m and the gradient of the constraints in confungrad.m, you *must* tell fmincon that these M-files contain this additional information. Use optimset to turn the options GradObj and GradConstr to 'on' in the example's existing options structure:

```
options = optimset(options,'GradObj','on','GradConstr','on');
```

If you do not set these options to 'on' in the options structure, fmincon does not use the analytic gradients.

The arguments 1b and ub place lower and upper bounds on the independent variables in x. In this example, there are no bound constraints and so they are both set to [].

Step 3: Invoke the constrained optimization routine.

x0 = [-1,1]; % Starting guess

```
options = optimset('LargeScale','off');
options = optimset(options,'GradObj','on','GradConstr','on');
lb = []; ub = []; % No upper or lower bounds
[x,fval] = fmincon(@objfungrad,x0,[],[],[],[],lb,ub,...
@confungrad,options)
[c,ceq] = confungrad(x) % Check the constraint values at x
```

After 20 function evaluations, the solution produced is

```
x =
    -9.5474   1.0474
fval =
        0.0236
c =
        1.0e-14 *
        0.1110
        -0.1776
ceq =
        []
```

Gradient Check: Analytic Versus Numeric

When analytically determined gradients are provided, you can compare the supplied gradients with a set calculated by finite-difference evaluation. This is particularly useful for detecting mistakes in either the objective function or the gradient function formulation.

If you want such gradient checks, set the DerivativeCheck option to 'on' using optimset:

```
options = optimset(options, 'DerivativeCheck', 'on');
```

The first cycle of the optimization checks the analytically determined gradients (of the objective function and, if they exist, the nonlinear constraints). If they do not match the finite-differencing gradients within a given tolerance, a warning message indicates the discrepancy and gives the option to abort the optimization or to continue.

Equality Constrained Example

For routines that permit equality constraints, nonlinear equality constraints must be computed in the M-file with the nonlinear inequality constraints. For linear equalities, the coefficients of the equalities are passed in through the matrix Aeq and the right-hand-side vector beq.

For example, if you have the nonlinear equality constraint $x_1^2 + x_2 = 1$ and the nonlinear inequality constraint $x_1x_2 \ge -10$, rewrite them as

$$x_1^2 + x_2 - 1 = 0$$
$$-x_1 x_2 - 10 \le 0$$

and then solve the problem using the following steps.

Step 1: Write an M-file objfun.m.

function f = objfun(x) f = $\exp(x(1))*(4*x(1)^2+2*x(2)^2+4*x(1)*x(2)+2*x(2)+1);$

Step 2: Write an M-file confuneq.m for the nonlinear constraints.

```
function [c, ceq] = confuneq(x)
% Nonlinear inequality constraints
c = -x(1)*x(2) - 10;
% Nonlinear equality constraints
ceq = x(1)^2 + x(2) - 1;
```

Step 3: Invoke constrained optimization routine.

```
x0 = [-1,1]; % Make a starting guess at the solution
options = optimset('LargeScale','off');
[x,fval] = fmincon(@objfun,x0,[],[],[],[],[],[],[],...
@confuneq,options)
[c,ceq] = confuneq(x) % Check the constraint values at x
```

After 21 function evaluations, the solution produced is

```
x =
	-0.7529 0.4332
fval =
		1.5093
c =
		-9.6739
ceq =
		4.0684e-010
```

Note that ceq is equal to 0 within the default tolerance on the constraints of 1.0e-006 and that c is less than or equal to 0 as desired.

Maximization

The optimization functions fminbnd, fminsearch, fminunc, fmincon, fgoalattain, fminimax, lsqcurvefit, and lsqnonlin all perform minimization of the objective function f(x). Maximization is achieved by supplying the routines with -f(x). Similarly, to achieve maximization for quadprog supply -H and -f, and for linprog supply -f.

Greater-Than-Zero Constraints

Optimization Toolbox assumes that nonlinear inequality constraints are of the form $C_i(x) \leq 0$. Greater-than-zero constraints are expressed as less-than-zero constraints by multiplying them by -1. For example, a constraint of the form $C_i(x) \geq 0$ is equivalent to the constraint $(-C_i(x)) \leq 0$; a constraint of the form $C_i(x) \geq b$ is equivalent to the constraint $(-C_i(x) + b) \leq 0$.

Parameterizing Your Function as a Nested Function

As an alternative to writing your function as an anonymous function, you can write a single M-file that

- Accepts the additional parameters to your function as inputs.
- Invokes the optimization function.
- Contains your function as a nested function.

The following example illustrates how to write an M-file to find zeros of the $x^3 + bx + c$, for different values of the coefficients b and c.

```
function y = findzero(b, c, x0)
options = optimset('Display', 'off'); % Turn off Display
y = fsolve(@poly, x0, options);
function y = poly(x) % Compute the polynomial.
y = x^3 + b*x + c;
end
end
```

The main function, findzero, does two things:

- Invokes the function fzero to find a zero of the polynomial.
- Computes the polynomial in a nested function, poly, which is called by fzero.

You can call findzero with any values of the coefficients b and c, which are then automatically passed to poly because it is a nested function.

As an example, to find a zero of the polynomial with b = 2 and c = 3.5, using the starting point x0 = 0, call findzero as follows.

x = findzero(2, 3.5, 0)

This returns the zero

x =

-1.0945

Avoiding Global Variables via Anonymous and Nested Functions

The optimization functions in the toolbox use several types of functions that you define, including

- The objective function
- The constraint functions (for fmincon, fseminf, fgoalattain, and fminimax)

- The Hessian and Jacobian multiply functions, HessMult and JacobMult respectively, for the large-scale fmincon, fminunc, lsqnonlin, lsqcurvefit and fsolve
- An output function

Sometimes these functions might require some additional parameters besides the independent variable. There are two ways to provide these additional parameters to the function:

- Parameterize your function and then create a function handle to an anonymous function that calls your function. This is explained in "Parameterizing Your Function Using an Anonymous Function" on page 2-21.
- Write your function as a nested function within an outer function that calls the solver. This method has the additional advantage that you can share variables between your functions, as explained in "Parameterizing Your Function as a Nested Function" on page 2-19.

Parameterizing Your Function Using an Anonymous Function

As an example, suppose you want to find the zeros of the function ellipj using fsolve. fsolve expects the objective function to take one input argument, but the ellipj function takes two, u and m. You can see this function by typing

```
type ellipj
```

You are solving for the variable u, whiled m is simply a second parameter to specify which Jacobi elliptic function. To look for a zero near u0 = 3 for m = 0.5, you can create a function handle to an anonymous function that captures the current value of m from the workspace. Then, when the solver fsolve calls this function handle, the parameter m exists and ellipj will be called with two arguments. You pass this function handle to fsolve with the following commands:

```
u0 = 3;
m = 0.5;
options = optimset('Display','off'); % Turn off Display
x = fsolve(@(u) ellipj(u,m), u0, options)
```

x =

3.7081

Sharing Variables Using Nested Functions

The preceding example uses an existing function ellipj that has more arguments than would be passed by fsolve. If you are writing your own function, you can use the technique above, or you might find it more convenient to use a nested function. Nested functions have the additional advantage that you can share variables between them. For example, suppose you want to minimize an objective function, subject to an additional nonlinear constraint that the objective function should never exceed a certain value. To avoid having to recompute the objective function value in the constraint function, you can use a nested function.

You can see an example of sharing variables via nested functions in "Simulink Example Using fminimax" on page 2-33.

Nonlinear Equations with Analytic Jacobian

This example demonstrates the use of the default medium-scale fsolve algorithm. It is intended for problems where

- The system of nonlinear equations is square, i.e., the number of equations equals the number of unknowns.
- There exists a solution x such that F(x) = 0.

The example uses folve to obtain the minimum of the banana (or Rosenbrock) function by deriving and then solving an equivalent system of nonlinear equations. The Rosenbrock function, which has a minimum at F(x) = 0, is a common test problem in optimization. It has a high degree of nonlinearity and converges extremely slowly if you try to use steepest descent type methods. It is given by

$$f(x) = 100(x_2 - x_1^2)^2 + (1 - x_1)^2$$

First generalize this function to an *n*-dimensional function, for any positive, even value of *n*:

$$f(x) = \sum_{i=1}^{n/2} 100 (x_{2i} - x_{2i-1}^2)^2 + (1 - x_{2i-1})^2$$

This function is referred to as the generalized Rosenbrock function. It consists of n squared terms involving n unknowns.

Before you can use fsolve to find the values of x such that F(x) = 0, i.e., obtain the minimum of the generalized Rosenbrock function, you must rewrite the function as the following equivalent system of nonlinear equations:

$$F(1) = 1 - x_1$$

$$F(2) = 10(x_2 - x_1^2)$$

$$F(3) = 1 - x_3$$

$$F(4) = 10(x_4 - x_3^2)$$

$$\vdots$$

$$F(n-1) = 1 - x_{n-1}$$

$$F(n) = 10(x_n - x_{n-1}^2)$$

This system is square, and you can use fsolve to solve it. As the example demonstrates, this system has a unique solution given by $x_i = 1, i = 1, ..., n$.

Step 1: Write an M-file bananaobj.m to compute the objective function values and the Jacobian.

```
function [F,J] = bananaobj(x);
% Evaluate the vector function and the Jacobian matrix for
% the system of nonlinear equations derived from the general
% n-dimensional Rosenbrock function.
% Get the problem size
n = length(x);
if n == 0, error('Input vector, x, is empty.'); end
if mod(n,2) ~= 0,
    error('Input vector, x, must have an even number of
```

```
components.');
end
% Evaluate the vector function
odds = 1:2:n;
evens = 2:2:n;
F = zeros(n,1);
F(odds, 1) = 1 - x(odds);
F(evens, 1) = 10.*(x(evens)-x(odds).^{2});
% Evaluate the Jacobian matrix if nargout > 1
if nargout > 1
   c = -ones(n/2, 1);
                         C = sparse(odds,odds,c,n,n);
   d = 10*ones(n/2,1); D = sparse(evens, evens, d, n, n);
   e = -20.*x(odds);
                        E = sparse(evens,odds,e,n,n);
   J = C + D + E;
end
```

Step 2: Call the solve routine for the system of equations.

```
n = 64;
x0(1:n,1) = -1.9;
x0(2:2:n,1) = 2;
options=optimset('Display','iter','Jacobian','on');
[x,F,exitflag,output,JAC] = fsolve(@bananaobj,x0,options);
```

Use the starting point x(i) = -1.9 for the odd indices, and x(i) = 2 for the even indices. Accept the fsolve default 'off' for the LargeScale option, and the default medium-scale nonlinear equation algorithm 'dogleg'. Then set Jacobian to 'on' to use the Jacobian defined in bananaobj.m. The fsolve function generates the following output:

			Norm of	First-order	Trust-region
Iteration	Func-coun	t f(x)	step	optimality	radius
0	1	4281.92		615	1
1	2	1546.86	1	329	1
2	3	112.552	2.5	34.8	2.5
3	4	106.24	6.25	34.1	6.25
4	5	106.24	6.25	34.1	6.25
5	6	51.3854	1.5625	6.39	1.56
6	7	51.3854	3.90625	6.39	3.91
7	8	43.8722	0.976562	2.19	0.977

8	9	37.0713	2.44141	6.27	2.44
9	10	37.0713	2.44141	6.27	2.44
10	11	26.2485	0.610352	1.52	0.61
11	12	20.6649	1.52588	4.63	1.53
12	13	17.2558	1.52588	6.97	1.53
13	14	8.48582	1.52588	4.69	1.53
14	15	4.08398	1.52588	3.77	1.53
15	16	1.77589	1.52588	3.56	1.53
16	17	0.692381	1.52588	3.31	1.53
17	18	0.109777	1.16206	1.66	1.53
18	19	0	0.0468565	0	1.53

Optimization terminated successfully:

First-order optimality is less than options.TolFun

Nonlinear Equations with Finite-Difference Jacobian

In the preceding example, the function bananaobj evaluates F and computes the Jacobian J. What if the code to compute the Jacobian is not available? By default, if you do not indicate that the Jacobian can be computed in the objective function (by setting the Jacobian option in options to 'on'), fsolve, lsqnonlin, and lsqcurvefit instead use finite differencing to approximate the Jacobian. This is the default Jacobian option. You can select finite differencing by setting Jacobian to 'off' using optimset.

This example uses bananaobj from the preceding example as the objective function, but sets Jacobian to 'off' so that fsolve approximates the Jacobian and ignores the second bananaobj output. It accepts the fsolve default 'off' for the LargeScale option, and the default nonlinear equation medium-scale algorithm 'dogleg':

```
n = 64;
x0(1:n,1) = -1.9;
x0(2:2:n,1) = 2;
options=optimset('Display','iter','Jacobian','off');
[x,F,exitflag,output,JAC] = fsolve(@bananaobj,x0,options);
```

			Norm of	First-order	Trust-region
Iteration	n Func-c	ount f(x)	step	optimality	radius
0	65	4281.92		615	1
1	130	1546.86	1	329	1
2	195	112.552	2.5	34.8	2.5
3	260	106.24	6.25	34.1	6.25
4	261	106.24	6.25	34.1	6.25
5	326	51.3854	1.5625	6.39	1.56
6	327	51.3854	3.90625	6.39	3.91
7	392	43.8722	0.976562	2.19	0.977
8	457	37.0713	2.44141	6.27	2.44
9	458	37.0713	2.44141	6.27	2.44
10	523	26.2485	0.610352	1.52	0.61
11	588	20.6649	1.52588	4.63	1.53
12	653	17.2558	1.52588	6.97	1.53
13	718	8.48582	1.52588	4.69	1.53
14	783	4.08398	1.52588	3.77	1.53
15	848	1.77589	1.52588	3.56	1.53
16	913	0.692381	1.52588	3.31	1.53
17	978	0.109777	1.16206	1.66	1.53
18	1043	0	0.0468565	0	1.53

The example produces the following output:

Optimization terminated successfully:

First-order optimality is less than options.TolFun

The finite-difference version of this example requires the same number of iterations to converge as the analytic Jacobian version in the preceding example. It is generally the case that both versions converge at about the same rate in terms of iterations. However, the finite-difference version requires many additional function evaluations. The cost of these extra evaluations might or might not be significant, depending on the particular problem.

Multiobjective Examples

The previous examples involved problems with a single objective function. This section shows how to solve problems with multiobjective functions using lsqnonlin, fminimax, and fgoalattain. The first two examples show how to optimize parameters in a Simulink model. This section presents the following examples:

- "Simulink Example Using lsqnonlin" on page 2-27
- "Simulink Example Using fminimax" on page 2-33
- "Signal Processing Example" on page 2-36

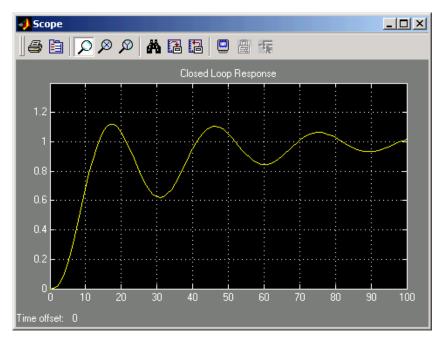
Simulink Example Using Isqnonlin

Suppose that you want to optimize the control parameters in the Simulink model optsim.mdl. (This model can be found in Optimization Toolbox optim directory. Note that Simulink must be installed on your system to load this model.) The model includes a nonlinear process plant modeled as a Simulink block diagram shown in Plant with Actuator Saturation on page 2-27.



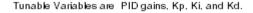
Plant with Actuator Saturation

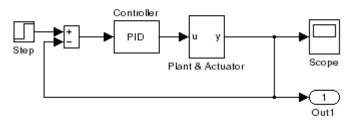
The plant is an under-damped third-order model with actuator limits. The actuator limits are a saturation limit and a slew rate limit. The actuator saturation limit cuts off input values greater than 2 units or less than -2 units. The slew rate limit of the actuator is 0.8 units/sec. The closed-loop response of the system to a step input is shown in Closed-Loop Response on page 2-28. You can see this response by opening the model (type optsim at the command line or click the model name), and selecting **Start** from the **Simulation** menu. The response plots to the scope.



Closed-Loop Response

The problem is to design a feedback control loop that tracks a unit step input to the system. The closed-loop plant is entered in terms of the blocks where the plant and actuator have been placed in a hierarchical Subsystem block. A Scope block displays output trajectories during the design process. See Closed-Loop Model on page 2-28.





Closed-Loop Model

One way to solve this problem is to minimize the error between the output and the input signal. The variables are the parameters of the Proportional Integral Derivative (PID) controller. If you only need to minimize the error at one time unit, it would be a single objective function. But the goal is to minimize the error for all time steps from 0 to 100, thus producing a multiobjective function (one function for each time step).

The routine lsqnonlin is used to perform a least-squares fit on the tracking of the output. The tracking is performed via an M-file function tracklsq, which returns the error signal yout, the output computed by calling sim, minus the input signal 1. The code for tracklsq, shown below, is contained in the file runtracklsq.m, which is included in Optimization Toolbox.

The function runtracklsq sets up all the needed values and then calls lsqnonlin with the objective function tracklsq, which is nested inside runtracklsq. The variable options passed to lsqnonlin defines the criteria and display characteristics. In this case you ask for output, use the medium-scale algorithm, and give termination tolerances for the step and objective function on the order of 0.001.

To run the simulation in the model optsim, the variables Kp, Ki, Kd, a1, and a2 (a1 and a2 are variables in the Plant block) must all be defined. Kp, Ki, and Kd are the variables to be optimized. The function tracklsq is nested inside runtracklsq so that the variables a1 and a2 are shared between the two functions. The variables a1 and a2 are initialized in runtracklsq.

The objective function tracklsq must run the simulation. The simulation can be run either in the base workspace or the current workspace, that is, the workspace of the function calling sim, which in this case is the workspace of tracklsq. In this example, the simset command is used to tell sim to run the simulation in the current workspace by setting 'SrcWorkspace' to 'Current'. You can also choose a solver for sim using the simset function. The simulation is performed using a fixed-step fifth-order method to 100 seconds.

When the simulation is completed, the variables tout, xout, and yout are now in the current workspace (that is, the workspace of tracklsq). The Outport block in the block diagram model puts yout into the current workspace at the end of the simulation.

The following is the code for runtracklsq:

```
function [Kp,Ki,Kd] = runtracklsq
% RUNTRACKLSQ demonstrates using LSQNONLIN with Simulink.
optsim
                              % Load the model
pid0 = [0.63 0.0504 1.9688]; % Set initial values
a1 = 3; a2 = 43;
                             % Initialize model plant variables
options = optimset('LargeScale', 'off', 'Display', 'iter',...
      'TolX',0.001, 'TolFun',0.001);
pid = lsqnonlin(@tracklsq, pid0, [], [], options);
Kp = pid(1); Ki = pid(2); Kd = pid(3);
    function F = tracklsq(pid)
      % Track the output of optsim to a signal of 1
      % Variables a1 and a2 are needed by the model optsim.
      % They are shared with RUNTRACKLSQ so do not need to be
      % redefined here.
      Kp = pid(1);
      Ki = pid(2);
      Kd = pid(3);
      % Compute function value
      simopt = simset('solver','ode5',...
                       'SrcWorkspace', 'Current');
      % Initialize sim options
      [tout,xout,yout] = sim('optsim',[0 100],simopt);
      F = yout - 1;
    end
end
```

When you run runtracklsq, the optimization gives the solution for the proportional, integral, and derivative (Kp, Ki, Kd) gains of the controller after 64 function evaluations.

[Kp, Ki, Kd] = runtracklsq Directional Iteration Func-count Residual Step-size derivative Lambda 0 4 8.66531

1	18	5.21604	85.4	-0.00836	6.92469
2	25	4.53699	1	-0.107	0.0403059
3	32	4.47316	0.973	-0.00209	0.0134348
4	40	4.46854	2.45	9.72e-005	0.00676229
5	47	4.46575	0.415	-0.00266	0.00338115
6	48	4.46526	1	-0.000999	0.00184785

Optimization terminated: directional derivative along

search direction less than TolFun and infinity-norm of gradient less than 10*(TolFun+TolX).

Kp =

3.0956

Ki =

0.1466

Kd =

14.1378

The resulting closed-loop step response is shown in Closed-Loop Response Using lsqnonlin on page 2-32.

Closed-Loop Response Using Isqnonlin

Note The call to sim results in a call to one of the Simulink ordinary differential equation (ODE) solvers. A choice must be made about the type of solver to use. From the optimization point of view, a fixed-step solver is the best choice if that is sufficient to solve the ODE. However, in the case of a stiff system, a variable-step method might be required to solve the ODE.

The numerical solution produced by a variable-step solver, however, is not a smooth function of parameters, because of step-size control mechanisms. This lack of smoothness can prevent the optimization routine from converging. The lack of smoothness is not introduced when a fixed-step solver is used. (For a further explanation, see [1].)

The Simulink Response Optimization is recommended for solving multiobjective optimization problems in conjunction with variable-step solvers in Simulink. It provides a special numeric gradient computation that works with Simulink and avoids introducing a problem of lack of smoothness.

Simulink Example Using fminimax

Another approach to optimizing the control parameters in the Simulink model shown in Plant with Actuator Saturation on page 2-27 is to use the fminimax function. In this case, rather than minimizing the error between the output and the input signal, you minimize the maximum value of the output at any time t between 0 and 100.

The code for this example, shown below, is contained in the function runtrackmm, in which the objective function is simply the output yout returned by the sim command. But minimizing the maximum output at all time steps might force the output to be far below unity for some time steps. To keep the output above 0.95 after the first 20 seconds, the constraint function trackmmcon contains the constraint yout \geq 0.95 from t=20 to t=100. Because constraints must be in the form g <= 0, the constraint in the function is g = -yout(20:100)+.95.

Both trackmmobj and trackmmcon use the result yout from sim, calculated from the current PID values. The nonlinear constraint function is always called immediately after the objective function in fmincon, fminimax, fgoalattain, and fseminf with the same values. This way you can avoid calling the simulation twice by using nested functions so that the value of yout can be shared between the objective and constraint functions as long as it is initialized in runtrackmm.

The following is the code for runtrackmm:

```
function [Kp, Ki, Kd] = runtrackmm
optsim
pid0 = [0.63 0.0504 1.9688];
% a1, a2, yout are shared with TRACKMMOBJ and TRACKMMCON
a1 = 3; a2 = 43; % Initialize plant variables in model
yout = []; % Give yout an initial value
options = optimset('Display','iter',...
    'TolX',0.001, 'TolFun',0.001);
pid = fminimax(@trackmmobj,pid0,[],[],[],[],[],[],...
    @trackmmcon,options);
Kp = pid(1); Ki = pid(2); Kd = pid(3);
    function F = trackmmobj(pid)
        % Track the output of optsim to a signal of 1.
        % Variables a1 and a2 are shared with RUNTRACKMM.
        % Variable yout is shared with RUNTRACKMM and
        % RUNTRACKMMCON.
        Kp = pid(1);
        Ki = pid(2);
        Kd = pid(3);
        % Compute function value
        opt = simset('solver','ode5','SrcWorkspace','Current');
        [tout,xout,yout] = sim('optsim',[0 100],opt);
        F = yout;
    end
    function [c,ceq] = trackmmcon(pid)
        % Track the output of optsim to a signal of 1.
        % Variable yout is shared with RUNTRACKMM and
        % TRACKMMOBJ
```

```
% Compute constraints.
% Objective TRACKMMOBJ is called before this
% constraint function, so yout is current.
c = -yout(20:100)+.95;
ceq=[];
end
end
```

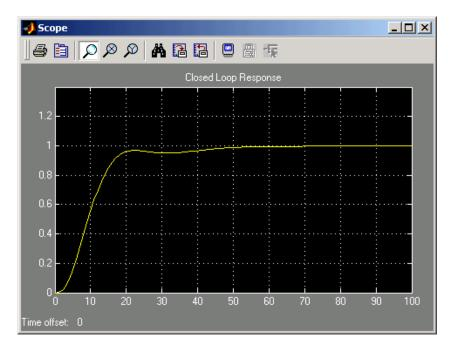
When you run the code, it returns the following results:

[Kp,Ki,Kd] = runtrackmm

		Max		Directional	
Iter	F-count	{F,constraints}	Step-size	derivative	Procedure
0	5	1.11982			
1	11	1.264	1	1.18	
2	17	1.055	1	-0.172	
3	23	1.004	1	-0.0128	Hessian modified twice
4	29	0.9997	1	3.48e-005	Hessian modified
5	35	0.9996	1	-1.36e-006	Hessian modified twice
Optimiz	ation ter	minated: magnitud	le of direct	ional derivativ	e in search
direct	ion less	than 2*options.To	lFun and max	ximum constrain	t violation
is le	ess than o	ptions.TolCon.			
lower	• upp	er ineqlin	ineqnonlin		
			1		
			14		
			182		
Kp =					
0.5	894				
Ki =					
0.0	605				
Kd =					
5.5	295				

The last value shown in the MAX{F, constraints} column of the output shows that the maximum value for all the time steps is 0.9996. The closed loop response with this result is shown in the following Closed-Loop Response Using fminimax on page 2-36.

This solution differs from the solution lsqnonlin because you are solving different problem formulations.



Closed-Loop Response Using fminimax

Signal Processing Example

Consider designing a linear-phase Finite Impulse Response (FIR) filter. The problem is to design a lowpass filter with magnitude one at all frequencies between 0 and 0.1 Hz and magnitude zero between 0.15 and 0.5 Hz.

The frequency response H(f) for such a filter is defined by

$$H(f) = \sum_{n=0}^{2M} h(n)e^{-j2\pi fn}$$

= $A(f)e^{-j2\pi fM}$
 $A(f) = \sum_{n=0}^{M-1} a(n)\cos(2\pi fn)$ (2-6)

where A(f) is the magnitude of the frequency response. One solution is to apply a goal attainment method to the magnitude of the frequency response. Given a function that computes the magnitude, the function fgoalattain will attempt to vary the magnitude coefficients a(n) until the magnitude response matches the desired response within some tolerance. The function that computes the magnitude response is given in filtmin.m. This function takes a, the magnitude function coefficients, and w, the discretization of the frequency domain we are interested in.

To set up a goal attainment problem, you must specify the goal and weights for the problem. For frequencies between 0 and 0.1, the goal is one. For frequencies between 0.15 and 0.5, the goal is zero. Frequencies between 0.1 and 0.15 are not specified, so no goals or weights are needed in this range.

This information is stored in the variable goal passed to fgoalattain. The length of goal is the same as the length returned by the function filtmin. So that the goals are equally satisfied, usually weight would be set to abs(goal). However, since some of the goals are zero, the effect of using weight=abs(goal) will force the objectives with weight 0 to be satisfied as hard constraints, and the objectives with weight 1 possibly to be underattained (see "Goal Attainment Method" on page 3-49). Because all the goals are close in magnitude, using a weight of unity for all goals will give them equal priority. (Using abs(goal) for the weights is more important when the magnitude of goal differs more significantly.) Also, setting

```
options = optimset('GoalsExactAchieve',length(goal));
```

specifies that each objective should be as near as possible to its goal value (neither greater nor less than).

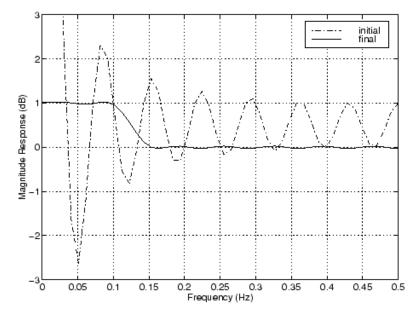
Step 1: Write an M-file filtmin.m.

```
function y = filtmin(a,w)
n = length(a);
y = cos(w'*(0:n-1)*2*pi)*a;
```

Step 2: Invoke optimization routine.

```
% Plot with initial coefficients
a0 = ones(15,1);
incr = 50;
w = linspace(0, 0.5, incr);
y0 = filtmin(a0,w);
clf, plot(w,y0,'.r');
drawnow;
% Set up the goal attainment problem
w1 = linspace(0, 0.1, incr);
w2 = linspace(0.15, 0.5, incr);
w0 = [w1 w2];
goal = [1.0*ones(1,length(w1)) zeros(1,length(w2))];
weight = ones(size(goal));
% Call fgoalattain
options = optimset('GoalsExactAchieve',length(goal));
[a,fval,attainfactor,exitflag]=fgoalattain(@(x) filtmin(x,w0)...
    a0,goal,weight,[],[],[],[],[],[],[],options);
% Plot with the optimized (final) coefficients
y = filtmin(a,w);
hold on, plot(w,y,'r')
axis([0 0.5 -3 3])
xlabel('Frequency (Hz)')
ylabel('Magnitude Response (dB)')
legend('initial', 'final')
grid on
```

Compare the magnitude response computed with the initial coefficients and the final coefficients (Magnitude Response with Initial and Final Magnitude Coefficients on page 2-39). Note that you could use the firpm function in the Signal Processing Toolbox to design this filter.



Magnitude Response with Initial and Final Magnitude Coefficients

Large-Scale Examples

- "Introduction" on page 2-40
- "Problems Covered by Large-Scale Methods" on page 2-41
- "Nonlinear Equations with Jacobian" on page 2-45
- "Nonlinear Equations with Jacobian Sparsity Pattern" on page 2-47
- "Nonlinear Least-Squares with Full Jacobian Sparsity Pattern" on page 2-50
- "Nonlinear Minimization with Gradient and Hessian" on page 2-51
- "Nonlinear Minimization with Gradient and Hessian Sparsity Pattern" on page 2-53
- "Nonlinear Minimization with Bound Constraints and Banded Preconditioner" on page 2-55
- "Nonlinear Minimization with Equality Constraints" on page 2-59
- "Nonlinear Minimization with a Dense but Structured Hessian and Equality Constraints" on page 2-61
- "Quadratic Minimization with Bound Constraints" on page 2-65
- "Quadratic Minimization with a Dense but Structured Hessian" on page 2-67
- "Linear Least-Squares with Bound Constraints" on page 2-72
- "Linear Programming with Equalities and Inequalities" on page 2-73
- "Linear Programming with Dense Columns in the Equalities" on page 2-75

Introduction

Some of the optimization functions include algorithms for continuous optimization problems especially targeted to large problems with sparsity or structure. The main large-scale algorithms are iterative, i.e., a sequence of approximate solutions is generated. In each iteration a linear system is (approximately) solved. The linear systems are solved using the sparse matrix capabilities of MATLAB and a variety of sparse linear solution techniques, both iterative and direct. Generally speaking, the large-scale optimization methods preserve structure and sparsity, using exact derivative information wherever possible. To solve the large-scale problems efficiently, some problem formulations are restricted (such as only solving overdetermined linear or nonlinear systems), or require additional information (e.g., the nonlinear minimization algorithm requires that the gradient be computed in the user-supplied function).

This section summarizes the kinds of problems covered by large-scale methods and provides examples.

Problems Covered by Large-Scale Methods

This section describes how to formulate problems for functions that use large-scale methods. It is important to keep in mind that there are some restrictions on the types of problems covered by large-scale methods. For example, the function fmincon cannot use large-scale methods when the feasible region is defined by either of the following:

- Nonlinear equality or inequality constraints
- · Both upper- or lower-bound constraints and equality constraints

When a function is unable to solve a problem using large-scale methods, it reverts to medium-scale methods.

Formulating Problems with Large-Scale Methods

The following table summarizes how to set up problems for large-scale methods and provide the necessary input for the optimization functions. For each function, the second column of the table describes how to formulate the problem and the third column describes what additional information is needed for the large-scale algorithms. For fminunc and fmincon, the gradient must be computed along with the objective in the user-supplied function (the gradient is not required for the medium-scale algorithms).

Since these methods can also be used on small- to medium-scale problems that are not necessarily sparse, the last column of the table emphasizes what conditions are needed for large-scale problems to run efficiently without exceeding your computer system's memory capabilities, e.g., the linear constraint matrices should be sparse. For smaller problems the conditions in the last column are unnecessary. **Note** The following table lists the functions in order of increasing problem complexity.

Several examples, which follow this table, clarify the contents of the table.

Large-Scale Problem Coverage and Requirements

Function	Problem Formulations	Additional Information Needed	For Large Problems
fminunc	$\min_{x} f(x)$	Must provide gradient for f(x) in fun.	 Provide sparsity structure of the Hessian, or compute the Hessian in fun. The Hessian should be sparse.
fmincon	 min f(x) such that l ≤ x ≤ u where l < u. min f(x) such that Aeq x = beq, and Aeq is an m-by-n matrix where m ≤ n. 	Must provide gradient for f(x) in fun.	 Provide sparsity structure of the Hessian or compute the Hessian in fun. The Hessian should be sparse. A eq should be sparse.

Function	Problem Formulations	Additional Information Needed	For Large Problems
lsqnonlin	$\begin{array}{rcl} \min_{x} & \frac{1}{2} \ F(x)\ _{2}^{2} = & \frac{1}{2} \sum_{i} F_{i}\left(x\right)^{2} \\ & & \min_{x} & \frac{1}{2} \ F(x)\ _{2}^{2} = & \frac{1}{2} \sum_{i} F_{i}\left(x\right)^{2} \\ & & \text{such that } l \leq x \leq u \text{ where } l < u. \\ \hline F(x) \text{ must be overdetermined} \\ & & (\text{have at least as many equations} \\ & & \text{as variables}). \end{array}$	None	 Provide sparsity structure of the Jacobian or compute the Jacobian in fun. The Jacobian should be sparse.
lsqcurvefit	• $\min_{x} \frac{1}{2} \ F(x, xdata) - ydata\ _{2}^{2}$ • $\min_{x} \frac{1}{2} \ F(x, xdata) - ydata\ _{2}^{2}$ such that $l \le x \le u$ where $l < u$ F(x, xdata) must be overdetermined (have at least as many equations as variables).	None	 Provide sparsity structure of the Jacobian or compute the Jacobian in fun. The Jacobian should be sparse.
fsolve	F(x) = 0 F(x) must have the same number of equations as variables.	None	 Provide sparsity structure of the Jacobian or compute the Jacobian in fun. The Jacobian should be sparse.

Large-Scale Problem Coverage and Requirements (Continued)

Function	Problem Formulations	Additional Information Needed	For Large Problems
lsqlin	$\begin{array}{l} \min_{x} \ C \cdot x - d\ _{2}^{2} \\ \text{such that } l \leq x \leq u \text{ where } l < u. \\ C \text{ is an m-by-n matrix where} \\ m \geq n, \text{ i.e., the problem must be} \\ \text{overdetermined.} \end{array}$	None	C should be sparse.
linprog	$ \begin{array}{l} \min_{x} f^{T}_{x} \\ \text{such that } A x \leq b \text{ and} \\ Aeq x = beq, \text{ where } l \leq x \leq u. \end{array} $	None	A and Aeq should be sparse.
quadprog	• $\min_{x} \frac{1}{2}x^{T}Hx + f^{T}x$ such that $l \le x \le u$ where $l < u$ • $\min_{x} \frac{1}{2}x^{T}Hx + f^{T}x$ such that $Aeq \cdot x = beq$, and Aeq is an m-by-n matrix where $m \le n$.	None	 <i>H</i> should be sparse. <i>Aeq</i> should be sparse.

Large-Scale Problem Coverage and Requirements (Continued)

In the following examples, many of the M-file functions are available in Optimization Toolbox optim directory. Most of these do not have a fixed problem size, i.e., the size of your starting point xstart determines the size problem that is computed. If your computer system cannot handle the size suggested in the examples below, use a smaller-dimension start point to run the problems. If the problems have upper or lower bounds or equalities, you must adjust the size of those vectors or matrices as well.

Nonlinear Equations with Jacobian

Consider the problem of finding a solution to a system of nonlinear equations whose Jacobian is sparse. The dimension of the problem in this example is 1000. The goal is to find x such that F(x) = 0. Assuming n = 1000, the nonlinear equations are

$$\begin{split} F(1) &= 3x_1 - 2x_1^2 - 2x_2 + 1 \\ F(i) &= 3x_i - 2x_i^2 - x_{i-1} - 2x_{i+1} + 1 \\ F(n) &= 3x_n - 2x_n^2 - x_{n-1} + 1 \end{split}$$

To solve a large nonlinear system of equations, F(x) = 0, use the large-scale method available in fsolve.

Step 1: Write an M-file nlsf1.m that computes the objective function values and the Jacobian.

```
function [F,J] = nlsf1(x);
% Evaluate the vector function
n = length(x);
F = zeros(n,1);
i = 2:(n-1);
F(i) = (3-2*x(i)).*x(i)-x(i-1)-2*x(i+1)1+ 1;
F(n) = (3-2*x(n)).*x(n)-x(n-1) + 1;
F(1) = (3-2*x(1)).*x(1)-2*x(2) + 1;
% Evaluate the Jacobian if nargout > 1
if nargout > 1
d = -4*x + 3*ones(n,1); D = sparse(1:n,1:n,d,n,n);
c = -2*ones(n-1,1); C = sparse(1:n-1,2:n,c,n,n);
e = -ones(n-1,1); E = sparse(2:n,1:n-1,e,n,n);
J = C + D + E;
end
```

Step 2: Call the solve routine for the system of equations.

```
xstart = -ones(1000,1);
fun = @nlsf1;
options =
```

```
optimset('Display','iter','LargeScale','on','Jacobian','on');
[x,fval,exitflag,output] = fsolve(fun,xstart,options);
```

A starting point is given as well as the function name. The default method for fsolve is medium-scale, so it is necessary to specify 'LargeScale' as 'on' in the options argument. Setting the Display option to 'iter' causes fsolve to display the output at each iteration. Setting Jacobian to 'on', causes fsolve to use the Jacobian information available in nlsf1.m.

The commands display this output:

			Norm of	First-order	CG -
Iteration	Func-co	ount f(x)	step	optimality	Iterations
1	2	1011	1	19	0
2	3	16.1942	7.91898	2.35	3
3	4	0.0228027	1.33142	0.291	3
4	5	0.000103359	0.0433329	0.0201	4
5	6	7.3792e-007	0.0022606	0.000946	4
6	7	4.02299e-010	0.000268381	4.12e-005	5
Optimization terminated successfully:					

Relative function value changing by less than OPTIONS.TolFun

A linear system is (approximately) solved in each major iteration using the preconditioned conjugate gradient method. The default value for PrecondBandWidth is 0 in options, so a diagonal preconditioner is used. (PrecondBandWidth specifies the bandwidth of the preconditioning matrix. A bandwidth of 0 means there is only one diagonal in the matrix.)

From the first-order optimality values, fast linear convergence occurs. The number of conjugate gradient (CG) iterations required per major iteration is low, at most five for a problem of 1000 dimensions, implying that the linear systems are not very difficult to solve in this case (though more work is required as convergence progresses).

It is possible to override the default choice of preconditioner (diagonal) by choosing a banded preconditioner through the use of the option PrecondBandWidth. If you want to use a tridiagonal preconditioner, i.e., a preconditioning matrix with three diagonals (or bandwidth of one), set PrecondBandWidth to the value 1:

```
options = optimset('Display','iter','Jacobian','on',...
```

```
'LargeScale','on','PrecondBandWidth',1);
[x,fval,exitflag,output] = fsolve(fun,xstart,options);
```

In this case the output is

			Norm of	First-order	CG -	
Iteration	Func-cour	nt f(x)	step	optimality	Iterations	
1	2	1011	1	19	0	
2	3	16.0839	7.92496	1.92	1	
3	4	0.0458181	1.3279	0.579	1	
4	5	0.000101184	0.0631898	0.0203	2	
5	6 3	3.16615e-007	0.00273698	0.00079	2	
6	7 9	.72481e-010	0.00018111	5.82e-005	2	
Optimization terminated successfully:						
Relative function value changing by less than OPTIONS.TolFun						

Note that although the same number of iterations takes place, the number of PCG iterations has dropped, so less work is being done per iteration. See "Preconditioned Conjugate Gradients" on page 4-7.

Nonlinear Equations with Jacobian Sparsity Pattern

In the preceding example, the function nlsf1 computes the Jacobian J, a sparse matrix, along with the evaluation of F. What if the code to compute the Jacobian is not available? By default, if you do not indicate that the Jacobian can be computed in nlsf1 (by setting the Jacobian option in options to 'on'), fsolve, lsqnonlin, and lsqcurvefit instead uses finite differencing to approximate the Jacobian.

In order for this finite differencing to be as efficient as possible, you should supply the sparsity pattern of the Jacobian, by setting JacobPattern to 'on' in options. That is, supply a sparse matrix Jstr whose nonzero entries correspond to nonzeros of the Jacobian for all x. Indeed, the nonzeros of Jstr can correspond to a superset of the nonzero locations of J; however, in general the computational cost of the sparse finite-difference procedure will increase with the number of nonzeros of Jstr.

Providing the sparsity pattern can drastically reduce the time needed to compute the finite differencing on large problems. If the sparsity pattern is not provided (and the Jacobian is not computed in the objective function either) then, in this problem nlsfs1, the finite-differencing code attempts to compute all 1000-by-1000 entries in the Jacobian. But in this case there are only 2998 nonzeros, substantially less than the 1,000,000 possible nonzeros the finite-differencing code attempts to compute. In other words, this problem is solvable if you provide the sparsity pattern. If not, most computers run out of memory when the full dense finite-differencing is attempted. On most small problems, it is not essential to provide the sparsity structure.

Suppose the sparse matrix Jstr, computed previously, has been saved in file nlsdat1.mat. The following driver calls fsolve applied to nlsf1a, which is the same as nlsf1 except that only the function values are returned; sparse finite-differencing is used to estimate the sparse Jacobian matrix as needed.

Step 1: Write an M-file nlsf1a.m that computes the objective function values.

```
function F = nlsf1a(x);
% Evaluate the vector function
n = length(x);
F = zeros(n,1);
i = 2:(n-1);
F(i) = (3-2*x(i)).*x(i)-x(i-1)-2*x(i+1) + 1;
F(n) = (3-2*x(n)).*x(n)-x(n-1) + 1;
F(1) = (3-2*x(1)).*x(1)-2*x(2) + 1;
```

Step 2: Call the system of equations solve routine.

```
xstart = -ones(1000,1);
fun = @nlsf1a;
load nlsdat1 % Get Jstr
options = optimset('Display','iter','JacobPattern',Jstr,...
'LargeScale','on','PrecondBandWidth',1);
[x,fval,exitflag,output] = fsolve(fun,xstart,options);
```

In this case, the output displayed is

			Norm of	First-order	CG -
Iteratio	n Func-count	f(x)	step	optimality	Iterations
1	6	1011	1	19	0
2	11	16.0839	7.92496	1.92	1

3	16	0.0458181	1.3279	0.579	1		
4	21	0.000101184	0.0631898	0.0203	2		
5	26	3.16615e-007	0.00273698	0.00079	2		
6	31	9.72482e-010	0.00018111	5.82e-005	2		
Optimization terminated successfully:							
Relative function value changing by less than OPTIONS.TolFun							

Alternatively, it is possible to choose a sparse direct linear solver (i.e., a sparse QR factorization) by indicating a "complete" preconditioner. For example, if you set PrecondBandWidth to Inf, then a sparse direct linear solver is used instead of a preconditioned conjugate gradient iteration:

and the resulting display is

				Norm of	First-order	CG -	
	Iteration	Func-cour	nt f(x)	step	optimality	Iterations	
	1	6	1011	1	19	0	
	2	11	15.9018	7.92421	1.89	1	
	3	16	0.0128163	1.32542	0.0746	1	
	4	21 1	.73538e-008	0.0397925	0.000196	1	
	5	26 1	.13169e-018	4.55544e-005	2.76e-009	1	
Optimization terminated successfully:							
	Deleting function value changing by lass they ODTIONO TalFun						

Relative function value changing by less than OPTIONS.TolFun

When the sparse direct solvers are used, the CG iteration is 1 for that (major) iteration, as shown in the output under CG-Iterations. Notice that the final optimality and f(x) value (which for fsolve, f(x), is the sum of the squares of the function values) are closer to zero than using the PCG method, which is often the case.

Nonlinear Least-Squares with Full Jacobian Sparsity Pattern

The large-scale methods in lsqnonlin, lsqcurvefit, and fsolve can be used with small- to medium-scale problems without computing the Jacobian in fun or providing the Jacobian sparsity pattern. (This example also applies to the case of using fmincon or fminunc without computing the Hessian or supplying the Hessian sparsity pattern.) How small is small- to medium-scale? No absolute answer is available, as it depends on the amount of virtual memory available in your computer system configuration.

Suppose your problem has m equations and n unknowns. If the command J = sparse(ones(m,n)) causes an Out of memory error on your machine, then this is certainly too large a problem. If it does not result in an error, the problem might still be too large, but you can only find out by running it and seeing if MATLAB is able to run within the amount of virtual memory available on your system.

Let's say you have a small problem with 10 equations and 2 unknowns, such as finding *x* that minimizes

$$\sum_{k=1}^{10} (2+2k-e^{kx_1}-e^{kx_2})^2$$

starting at the point x = [0.3, 0.4].

Because lsqnonlin assumes that the sum of squares is not explicitly formed in the user function, the function passed to lsqnonlin should instead compute the vector valued function

$$F_k(x) = 2 + 2k - e^{kx_1} - e^{kx_2}$$

for k = 1 to 10 (that is, F should have 10 components).

Step 1: Write an M-file myfun.m that computes the objective function values.

```
function F = myfun(x)
k = 1:10;
```

 $F = 2 + 2*k - \exp(k*x(1)) - \exp(k*x(2));$

Step 2: Call the nonlinear least-squares routine.

```
x0 = [0.3 0.4] % Starting guess
[x,resnorm] = lsqnonlin(@myfun,x0) % Invoke optimizer
```

Because the Jacobian is not computed in myfun.m, and no Jacobian sparsity pattern is provided by the JacobPattern option in options, lsqnonlin calls the large-scale method with JacobPattern set to Jstr = sparse(ones(10,2)). This is the default for lsqnonlin. Note that the Jacobian option in options is set to 'off' by default.

When the finite-differencing routine is called the first time, it detects that Jstr is actually a dense matrix, i.e., that no speed benefit is derived from storing it as a sparse matrix. From then on the finite-differencing routine uses Jstr = ones(10,2) (a full matrix) for the optimization computations.

After about 24 function evaluations, this example gives the solution

```
x =
    0.2578 0.2578
resnorm % Residual or sum of squares
resnorm =
    124.3622
```

Most computer systems can handle much larger full problems, say into the 100s of equations and variables. But *if* there is some sparsity structure in the Jacobian (or Hessian) that can be taken advantage of, the large-scale methods will always run faster if this information is provided.

Nonlinear Minimization with Gradient and Hessian

This example involves solving a nonlinear minimization problem with a tridiagonal Hessian matrix H(x) first computed explicitly, and then by providing the Hessian's sparsity structure for the finite-differencing routine.

Tutorial

The problem is to find *x* to minimize

$$f(x) = \sum_{i=1}^{n-1} \left[(x_i^2)^{(x_{i+1}^2+1)} + (x_{i+1}^2)^{(x_i^2+1)} \right]$$
(2-7)

where n = 1000.

Step 1: Write an M-file brownfgh.m that computes the objective function, the gradient of the objective, and the sparse tridiagonal Hessian matrix.

This file is rather long and is not included here. You can view the code with the command

type brownfgh

Because brownfgh computes the gradient and Hessian values as well as the objective function, you need to use optimset to indicate that this information is available in brownfgh, using the GradObj and Hessian options.

Step 2: Call a nonlinear minimization routine with a starting point xstart.

```
n = 1000;
xstart = -ones(n,1);
xstart(2:2:n,1) = 1;
options = optimset('GradObj','on','Hessian','on');
[x,fval,exitflag,output] = fminunc(@brownfgh,xstart,options);
```

This 1000 variable problem is solved in about 7 iterations and 7 conjugate gradient iterations with a positive exitflag indicating convergence. The final function value and measure of optimality at the solution x are both close to zero. For fminunc, the first order optimality is the infinity norm of the gradient of the function, which is zero at a local minimum:

```
exitflag =
1
fval =
2.8709e-017
output.iterations
```

```
ans =
7
output.cgiterations
ans =
7
output.firstorderopt
ans =
4.7948e-010
```

Nonlinear Minimization with Gradient and Hessian Sparsity Pattern

Next, solve the same problem but the Hessian matrix is now approximated by sparse finite differences instead of explicit computation. To use the large-scale method in fminunc, you *must* compute the gradient in fun; it is *not* optional as in the medium-scale method.

The M-file function brownfg computes the objective function and gradient.

Step 1: Write an M-file brownfg.m that computes the objective function and the gradient of the objective.

```
function [f,g] = brownfg(x)
% BROWNFG Nonlinear minimization test problem
%
% Evaluate the function
n=length(x); y=zeros(n,1);
i=1:(n-1);
y(i)=(x(i).^2).^(x(i+1).^2+1) + ...
        (x(i+1).^2).^(x(i).^2+1);
f=sum(y);
% Evaluate the gradient if nargout > 1
    if nargout > 1
```

```
 \begin{array}{l} i=1:(n-1); \ g = zeros(n,1); \\ g(i) = 2^*(x(i+1).^{2}+1).^*x(i).^* \dots \\ & ((x(i).^2).^(x(i+1).^2))^+ \dots \\ & 2^*x(i).^*((x(i+1).^2).^(x(i).^{2}+1)).^* \dots \\ & \log(x(i+1).^2); \\ g(i+1) = g(i+1) + \dots \\ & 2^*x(i+1).^*((x(i).^2).^(x(i+1).^{2}+1)).^* \dots \\ & \log(x(i).^2) + \dots \\ & 2^*(x(i).^{2}+1).^*x(i+1).^* \dots \\ & ((x(i+1).^2).^(x(i).^2)); \\ \end{array}
```

To allow efficient computation of the sparse finite-difference approximation of the Hessian matrix H(x), the sparsity structure of H must be predetermined. In this case assume this structure, Hstr, a sparse matrix, is available in file brownhstr.mat. Using the spy command you can see that Hstr is indeed sparse (only 2998 nonzeros). Use optimset to set the HessPattern option to Hstr. When a problem as large as this has obvious sparsity structure, not setting the HessPattern option requires a huge amount of unnecessary memory and computation because fminunc attempts to use finite differencing on a full Hessian matrix of one million nonzero entries.

You must also set the GradObj option to 'on' using optimset, since the gradient is computed in brownfg.m. Then execute fminunc as shown in Step 2.

Step 2: Call a nonlinear minimization routine with a starting point xstart.

```
fun = @brownfg;
load brownhstr % Get Hstr, structure of the Hessian
spy(Hstr) % View the sparsity structure of Hstr
n = 1000;
xstart = -ones(n,1);
xstart(2:2:n,1) = 1;
options = optimset('GradObj','on','HessPattern',Hstr);
[x,fval,exitflag,output] = fminunc(fun,xstart,options);
```

This 1000-variable problem is solved in eight iterations and seven conjugate gradient iterations with a positive exitflag indicating convergence. The final function value and measure of optimality at the solution x are both close

to zero (for fminunc, the first-order optimality is the infinity norm of the gradient of the function, which is zero at a local minimum):

```
exitflag =
    1
fval =
    7.4739e-017
output.iterations
ans =
    7
output.cgiterations
ans =
    7
output.firstorderopt
ans =
    7.9822e-010
```

Nonlinear Minimization with Bound Constraints and Banded Preconditioner

The goal in this problem is to minimize the nonlinear function

$$f(x) = 1 + \sum_{i=1}^{n} \left| (3 - 2x_i)x_i - x_{i-1} - x_{i+1} + 1 \right|^p + \sum_{i=1}^{\frac{n}{2}} \left| x_i + x_{i+n/2} \right|^p$$

such that $-10.0 \le x_i \le 10.0$, where *n* is 800 (*n* should be a multiple of 4), p = 7/3, and $x_0 = x_{n+1} = 0$.

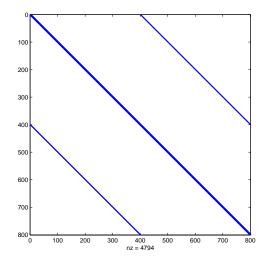
Step 1: Write an M-file tbroyfg.m that computes the objective function and the gradient of the objective

The M-file function tbroyfg.m computes the function value and gradient. This file is long and is not included here. You can see the code for this function using the command

```
type tbroyfg
```

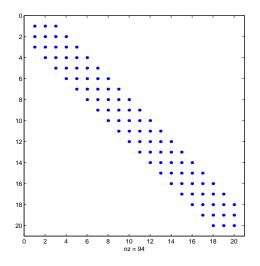
The sparsity pattern of the Hessian matrix has been predetermined and stored in the file tbroyhstr.mat. The sparsity structure for the Hessian of this problem is banded, as you can see in the following spy plot.

```
load tbroyhstr
spy(Hstr)
```



In this plot, the center stripe is itself a five-banded matrix. The following plot shows the matrix more clearly:

spy(Hstr(1:20,1:20))



Use optimset to set the HessPattern parameter to Hstr. When a problem as large as this has obvious sparsity structure, not setting the HessPattern parameter requires a huge amount of unnecessary memory and computation. This is because fmincon attempts to use finite differencing on a full Hessian matrix of 640,000 nonzero entries.

You must also set the GradObj parameter to 'on' using optimset, since the gradient is computed in tbroyfg.m. Then execute fmincon as shown in Step 2.

Step 2: Call a nonlinear minimization routine with a starting point xstart.

```
fun = @tbroyfg;
load tbroyhstr % Get Hstr, structure of the Hessian
n = 800;
xstart = -ones(n,1); xstart(2:2:n) = 1;
lb = -10*ones(n,1); ub = -lb;
options = optimset('GradObj','on','HessPattern',Hstr);
[x,fval,exitflag,output] = ...
fmincon(fun,xstart,[],[],[],[],lb,ub,[],options);
```

After seven iterations, the exitflag, fval, and output values are

For bound constrained problems, the first-order optimality is the infinity norm of v.*g, where v is defined as in "Box Constraints" on page 4-10, and g is the gradient.

Because of the five-banded center stripe, you can improve the solution by using a five-banded preconditioner instead of the default diagonal preconditioner. Using the optimset function, reset the PrecondBandWidth parameter to 2 and solve the problem again. (The bandwidth is the number of upper (or lower) diagonals, not counting the main diagonal.)

```
fun = @tbroyfg;
load tbroyhstr % Get Hstr, structure of the Hessian
n = 800;
xstart = -ones(n,1); xstart(2:2:n,1) = 1;
lb = -10*ones(n,1); ub = -lb;
options = optimset('GradObj','on','HessPattern',Hstr, ...
'PrecondBandWidth',2);
[x,fval,exitflag,output] = ...
fmincon(fun,xstart,[],[],[],[],lb,ub,[],options);
```

The number of iterations actually goes up by two; however the total number of CG iterations drops from 18 to 15. The first-order optimality measure is reduced by a factor of 1e-3:

```
exitflag =
3
```

```
fval =
    270.4790
output =
        iterations: 9
        funcCount: 10
        cgiterations: 15
        firstorderopt: 7.5340e-005
        algorithm: 'large-scale: trust-region reflective Newton'
        message: [1x86 char]
```

Nonlinear Minimization with Equality Constraints

The large-scale method for fmincon can handle equality constraints if no other constraints exist. Suppose you want to minimize the same objective as in Equation 2-7, which is coded in the function brownfgh.m, where n = 1000, such that $Aeq \cdot x = beq$ for Aeq that has 100 equations (so Aeq is a 100-by-1000 matrix).

Step 1: Write an M-file brownfgh.m that computes the objective function, the gradient of the objective, and the sparse tridiagonal Hessian matrix.

As before, this file is rather long and is not included here. You can view the code with the command

type brownfgh

Because brownfgh computes the gradient and Hessian values as well as the objective function, you need to use optimset to indicate that this information is available in brownfgh, using the GradObj and Hessian options.

The sparse matrix Aeq and vector beq are available in the file browneq.mat:

load browneq

The linear constraint system is 100-by-1000, has unstructured sparsity (use spy(Aeq) to view the sparsity structure), and is not too badly ill-conditioned:

```
condest(Aeq*Aeq')
ans =
```

2.9310e+006

Step 2: Call a nonlinear minimization routine with a starting point xstart.

Setting the option PrecondBandWidth to inf causes a sparse direct solver to be used instead of preconditioned conjugate gradients.

The exitflag value of 3 indicates that the algorithm terminated because the change in the objective function value was less than the specified tolerance TolFun. The final function value is given by fval.

The linear equalities are satisfied at x.

```
norm(Aeq*x-beq)
```

ans =

1.1885e-012

Nonlinear Minimization with a Dense but Structured Hessian and Equality Constraints

The fmincon and fminunc large-scale methods can solve problems where the Hessian is dense but structured. For these problems, fmincon and fminunc do not compute H^*Y with the Hessian H directly, as they do for medium-scale problems and for large-scale problems with sparse H, because forming H would be memory-intensive. Instead, you must provide fmincon or fminunc with a function that, given a matrix Y and information about H, computes $W = H^*Y$.

In this example, the objective function is nonlinear and linear equalities exist so fmincon is used. The objective function has the structure

$$f\left(x\right)=\hat{f}\left(x\right)-\frac{1}{2}x^{T}VV^{T}x$$

where V is a 1000-by-2 matrix. The Hessian of f is dense, but the Hessian of \hat{f} is sparse. If the Hessian of \hat{f} is \hat{H} , then H, the Hessian of f, is

$$H = \hat{H} - VV^T$$

To avoid excessive memory usage that could happen by working with H directly, the example provides a Hessian multiply function, hmfleq1. This function, when passed a matrix Y, uses sparse matrices Hinfo, which corresponds to \hat{H} , and V to compute the Hessian matrix product

$$W = H*Y = (Hinfo - V*V')*Y$$

In this example, the Hessian multiply function needs H and V to compute the Hessian matrix product. V is a constant, so you can capture V in a function handle to an anonymous function.

However, \hat{H} is not a constant and must be computed at the current x. You can do this by computing \hat{H} in the objective function and returning \hat{H} as Hinfo in the third output argument. By using optimset to set the 'Hessian' options

to 'on', fmincon knows to get the Hinfo value from the objective function and pass it to the Hessian multiply function hmfleq1.

Step 1: Write an M-file brownvv.m that computes the objective function, the gradient, and the sparse part of the Hessian.

The example passes brownvv to fmincon as the objective function. The brownvv.m file is long and is not included here. You can view the code with the command

```
type brownvv
```

Because brownvv computes the gradient and part of the Hessian as well as the objective function, the example (Step 3) uses optimset to set the GradObj and Hessian options to 'on'.

Step 2: Write a function to compute Hessian-matrix products for H given a matrix Y.

Now, define a function hmfleq1 that uses Hinfo, which is computed in brownvv, and V, which you can capture in a function handle to an anonymous function, to compute the Hessian matrix product W where W = H*Y = (Hinfo - V*V')*Y. This function must have the form

W = hmfleq1(Hinfo,Y)

The first argument must be the same as the third argument returned by the objective function brownvv. The second argument to the Hessian multiply function is the matrix Y (of W = H*Y).

Because fmincon expects the second argument Y to be used to form the Hessian matrix product, Y is always a matrix with n rows where n is the number of dimensions in the problem. The number of columns in Y can vary. Finally, you can use a function handle to an anonymous function to capture V, so V can be the third argument to 'hmfleqq'.

```
function W = hmfleq1(Hinfo,Y,V);
%HMFLEQ1 Hessian-matrix product function for BROWNVV objective.
% W = hmfleq1(Hinfo,Y,V) computes W = (Hinfo-V*V')*Y
% where Hinfo is a sparse matrix computed by BROWNVV
% and V is a 2 column matrix.
```

```
W = Hinfo*Y - V*(V'*Y);
```

Note The function hmfleq1 is available in Optimization Toolbox as the M-file hmfleq1.m.

Step 3: Call a nonlinear minimization routine with a starting point and linear equality constraints.

Load the problem parameter, V, and the sparse equality constraint matrices, Aeq and beq, from fleq1.mat, which is available in Optimization Toolbox. Use optimset to set the GradObj and Hessian options to 'on' and to set the HessMult option to a function handle that points to hmfleq1. Call fmincon with objective function brownvv and with V as an additional parameter:

```
function [fval, exitflag, output, x] = runfleq1
% RUNFLEQ1 demonstrates 'HessMult' option for
% FMINCON with linear equalities.
%
    Copyright 1984-2004 The MathWorks, Inc.
%
    $Revision: 1.1.4.34.2.4 $ $Date: 2007/02/13 17:41:29 $
problem = load('fleq1'); % Get V, Aeq, beq
V = problem.V; Aeq = problem.Aeq; beq = problem.beq;
n = 1000;
                      % problem dimension
xstart = -ones(n,1); xstart(2:2:n,1) = ones(length(2:2:n),1);
% starting point
options = optimset('GradObj','on','Hessian','on','HessMult',...
@(Hinfo,Y)hmfleq1(Hinfo,Y,V) ,'Display','iter','TolFun',1e-9);
[x, fval, exitflag, output] = fmincon(@(x)brownvv(x,V),...
xstart,[],[],Aeq,beq,[],[], [],options);
```

Note Type [fval,exitflag,output,x] = runfleq1; to run the preceding code. This command displays the values for fval, exitflag, and output, as well as the following iterative display.

Because the iterative display was set using optimset, the results displayed are

		Norm of	First-order	
Iteration	f(x)	step	optimality	CG-iterations
1	1997.07	1	555	0
2	1072.56	6.31716	377	1
3	480.232	8.19554	159	2
4	136.861	10.3015	59.5	2
5	44.3708	9.04697	16.3	2
6	44.3708	100	16.3	2
7	44.3708	25	16.3	0
8	-8.90967	6.25	28.5	0
9	-318.486	12.5	107	1
10	-318.486	12.5	107	1
11	-415.445	3.125	73.9	0
12	-561.688	3.125	47.4	2
13	-785.326	6.25	126	3
14	-785.326	4.30584	126	5
15	-804.414	1.07646	26.9	0
16	-822.399	2.16965	2.8	3
17	-823.173	0.40754	1.34	3
18	-823.241	0.154885	0.555	3
19	-823.246	0.0518407	0.214	5
20	-823.246	0.00977601	0.00724	6
Ontimizat	ion tormin	tod successfull	L V •	

Optimization terminated successfully:

Relative function value changing by less than OPTIONS.TolFun

Convergence is rapid for a problem of this size with the PCG iteration cost increasing modestly as the optimization progresses. Feasibility of the equality constraints is maintained at the solution

```
norm(Aeq*x-beq)
ans =
1.9854e-013
```

Preconditioning

In this example, fmincon cannot use H to compute a preconditioner because H only exists implicitly. Instead of H, fmincon uses Hinfo, the third argument returned by brownvv, to compute a preconditioner. Hinfo is a good choice because it is the same size as H and approximates H to some degree. If Hinfo

were not the same size as H, fmincon would compute a preconditioner based on some diagonal scaling matrices determined from the algorithm. Typically, this would not perform as well.

Quadratic Minimization with Bound Constraints

To minimize a large-scale quadratic with upper and lower bounds, you can use the quadprog function.

The problem stored in the MAT-file qpbox1.mat is a positive definite quadratic, and the Hessian matrix H is tridiagonal, subject to upper (ub) and lower (1b) bounds.

Step 1: Load the Hessian and define f, lb, and ub.

```
load qpbox1 % Get H
lb = zeros(400,1); lb(400) = -inf;
ub = 0.9*ones(400,1); ub(400) = inf;
f = zeros(400,1); f([1 400]) = -2;
```

Step 2: Call a quadratic minimization routine with a starting point xstart.

```
xstart = 0.5*ones(400,1);
[x,fval,exitflag,output] = ...
quadprog(H,f,[],[],[],lb,ub,xstart);
```

Looking at the resulting values of exitflag and output,

you can see that while convergence occurred in 20 iterations, the high number of CG iterations indicates that the cost of the linear system solve is high. In

light of this cost, one strategy would be to limit the number of CG iterations per optimization iteration. The default number is the dimension of the problem divided by two, 200 for this problem. Suppose you limit it to 50 using the MaxPCGIter flag in options:

```
options = optimset('MaxPCGIter',50);
[x,fval,exitflag,output] = ...
quadprog(H,f,[],[],[],lb,ub,xstart,options);
```

This time convergence still occurs and the total number of CG iterations (1547) has dropped:

A second strategy would be to use a direct solver at each iteration by setting the PrecondBandWidth option to inf:

```
options = optimset('PrecondBandWidth',inf);
[x,fval,exitflag,output] = ...
quadprog(H,f,[],[],[],lb,ub,xstart,options);
```

Now the number of iterations has dropped to 10:

Using a direct solver at each iteration usually causes the number of iterations to decrease, but often takes more time per iteration. For this problem, the

tradeoff is beneficial, as the time for quadprog to solve the problem decreases by a factor of 10.

Quadratic Minimization with a Dense but Structured Hessian

The quadprog large-scale method can also solve large problems where the Hessian is dense but structured. For these problems, quadprog does not compute H^*Y with the Hessian H directly, as it does for medium-scale problems and for large-scale problems with sparse H, because forming H would be memory-intensive. Instead, you must provide quadprog with a function that, given a matrix Y and information about H, computes $W = H^*Y$.

In this example, the Hessian matrix H has the structure H = B + A*A' where B is a sparse 512-by-512 symmetric matrix, and A is a 512-by-10 sparse matrix composed of a number of dense columns. To avoid excessive memory usage that could happen by working with H directly because H is dense, the example provides a Hessian multiply function, qpbox4mult. This function, when passed a matrix Y, uses sparse matrices A and B to compute the Hessian matrix product W = H*Y = (B + A*A')*Y.

In this example, the matrices A and B need to be provided to the Hessian multiply function qpbox4mult. You can pass one matrix as the first argument to quadprog, which is passed to the Hessian multiply function. You can use a nested function to provide the value of the second matrix.

Step 1: Decide what part of H to pass to quadprog as the first argument.

Either A or B can be passed as the first argument to quadprog. The example chooses to pass B as the first argument because this results in a better preconditioner (see "Preconditioning" on page 2-70).

```
quadprog(B,f,[],[],[],1,u,xstart,options)
```

Step 2: Write a function to compute Hessian-matrix products for H.

Now, define a function rungpbox4t that

 Contains a nested function qpbox4mult that uses A and B to compute the Hessian matrix product W, where W = H*Y = (B + A*A')*Y. The nested function must have the form

```
W = qpbox4mult(Hinfo,Y,...)
```

The first two arguments Hinfo and Y are required.

- Loads the problem parameters from qpbox4.mat.
- Uses optimset to set the HessMult option to a function handle that points to qpbox4mult.
- Calls quadprog with B as the first argument.

The first argument to the nested function qpbox4mult must be the same as the first argument passed to quadprog, which in this case is the matrix B.

The second argument to qpbox4mult is the matrix Y (of W = H*Y). Because quadprog expects Y to be used to form the Hessian matrix product, Y is always a matrix with n rows, where n is the number of dimensions in the problem. The number of columns in Y can vary. The function qpbox4mult is nested so that the value of the matrix A comes from the outer function.

```
function [fval, exitflag, output, x] = runqpbox4
% RUNQPBOX4 demonstrates 'HessMult' option for QUADPROG with
% bounds.
problem = load('qpbox4'); % Get xstart, u, l, B, A, f
xstart = problem.xstart; u = problem.u; l = problem.1;
B = problem.B; A = problem.A; f = problem.f;
mtxmpy = @qpbox4mult; % function handle to qpbox4mult nested
% subfunction
% Choose the HessMult option
options = optimset('HessMult',mtxmpy);
% Pass B to qpbox4mult via the Hinfo argument. Also, B will be
% used in computing a preconditioner for PCG.
[x, fval, exitflag, output] = ...
```

```
function W = qpbox4mult(B,Y);
    %QPBOX4MULT Hessian matrix product with dense
    %structured Hessian.
    %
        W = qpbox4mult(B,Y) computes W = (B + A*A')*Y where
    %
        INPUT:
    %
            B - sparse square matrix (512 by 512)
    %
            Y - vector (or matrix) to be multiplied by
    %
                B + A'*A.
    %
        VARIABLES from outer function rungpbox4:
    %
            A - sparse matrix with 512 rows and 10 columns.
    %
    %
        OUTPUT:
    %
            W - The product (B + A*A')*Y.
    %
    % Order multiplies to avoid forming A*A',
    %
        which is large and dense
    W = B*Y + A*(A'*Y);
end
```

end

Step 3: Call a quadratic minimization routine with a starting point.

To call the quadratic minimizing routine contained in runqpbox4, enter

[fval,exitflag,output] = runqpbox4

to run the preceding code and display the values for fval, exitflag, and output. The results are

Optimization terminated: relative function value changing by less than sqrt(OPTIONS.TolFun), no negative curvature detected in current trust region model and the rate of progress (change in f(x)) is slow.

fval =

-1.0538e+003

After 18 iterations with a total of 30 PCG iterations, the function value is reduced to

fval = -1.0538e+003

and the first-order optimality is

```
output.firstorderopt = 0.0043
```

Preconditioning

In this example, quadprog cannot use H to compute a preconditioner because H only exists implicitly. Instead, quadprog uses B, the argument passed in instead of H, to compute a preconditioner. B is a good choice because it is the same size as H and approximates H to some degree. If B were not the same size as H, quadprog would compute a preconditioner based on some diagonal scaling matrices determined from the algorithm. Typically, this would not perform as well.

Because the preconditioner is more approximate than when H is available explicitly, adjusting the TolPcg parameter to a somewhat smaller value might be required. This example is the same as the previous one, but reduces TolPcg from the default 0.1 to 0.01.

```
function [fval, exitflag, output, x] = runqpbox4prec
```

```
% RUNQPBOX4PREC demonstrates 'HessMult' option for QUADPROG
% with bounds.
problem = load('qpbox4'); % Get xstart, u, l, B, A, f
xstart = problem.xstart; u = problem.u; l = problem.l;
B = problem.B; A = problem.A; f = problem.f;
mtxmpy = @qpbox4mult; % function handle to qpbox4mult nested
subfunction
% Choose the HessMult option
% Override the TolPCG option
options = optimset('HessMult',mtxmpy,'TolPcg',0.01);
% Pass B to qpbox4mult via the H argument. Also, B will be
% used in computing a preconditioner for PCG.
% A is passed as an additional argument after 'options'
[x, fval, exitflag, output] =
quadprog(B,f,[],[],[],1,u,xstart,options);
    function W = qpbox4mult(B,Y);
        %QPBOX4MULT Hessian matrix product with dense
        %structured Hessian.
        % W = qpbox4mult(B,Y) computes W = (B + A*A')*Y where
        % INPUT:
        %
             B - sparse square matrix (512 by 512)
        %
             Y - vector (or matrix) to be multiplied by B + A'*A.
        % VARIABLES from outer function rungpbox4:
             A - sparse matrix with 512 rows and 10 columns.
        %
        %
        % OUTPUT:
        %
             W - The product (B + A*A')*Y.
        % Order multiplies to avoid forming A*A',
        % which is large and dense
        W = B*Y + A*(A'*Y);
    end
```

end

Now, enter

```
[fval,exitflag,output] = runqpbox4prec
```

to run the preceding code. After 18 iterations and 50 PCG iterations, the function value has the same value to five significant digits

fval = -1.0538e+003

but the first-order optimality is further reduced.

```
output.firstorderopt =
0.0028
```

Note Decreasing TolPcg too much can substantially increase the number of PCG iterations.

Linear Least-Squares with Bound Constraints

Many situations give rise to sparse linear least-squares problems, often with bounds on the variables. The next problem requires that the variables be nonnegative. This problem comes from fitting a function approximation to a piecewise linear spline. Specifically, particles are scattered on the unit square. The function to be approximated is evaluated at these points, and a piecewise linear spline approximation is constructed under the condition that (linear) coefficients are not negative. There are 2000 equations to fit on 400 variables:

```
load particle % Get C, d
lb = zeros(400,1);
[x,resnorm,residual,exitflag,output] = ...
lsqlin(C,d,[],[],[],[],lb);
```

The default diagonal preconditioning works fairly well:

```
exitflag =
3
resnorm =
22.5794
output =
```

iterations: 10

```
algorithm: 'large-scale: trust-region reflective Newton'
firstorderopt: 2.7870e-005
cgiterations: 42
message: [1x123 char]
```

For bound constrained problems, the first-order optimality is the infinity norm of v.*g, where v is defined as in "Box Constraints" on page 4-10, and g is the gradient.

You can improve (decrease) the first-order optimality by using a sparse QR factorization in each iteration. To do this, set PrecondBandWidth to inf.

```
options = optimset('PrecondBandWidth',inf);
[x,resnorm,residual,exitflag,output] = ...
lsqlin(C,d,[],[],[],[],lb,[],[],options);
```

The number of iterations and the first-order optimality both decrease:

```
exitflag =
    1
resnorm =
    22.5794
output =
    iterations: 12
     algorithm: 'large-scale: trust-region reflective Newton'
    firstorderopt: 5.5907e-015
     cgiterations: 11
        message: [1x104 char]
```

Linear Programming with Equalities and Inequalities

The problem is

```
\begin{array}{ll} Aeq \cdot x = beq\\ \min f^T x & \text{such that} & A \cdot x \leq b\\ & x \geq 0 \end{array}
```

and you can load the matrices and vectors A, Aeq, b, beq, f, and the lower bounds 1b into the MATLAB workspace with

load sc50b

This problem in sc50b.mat has 48 variables, 30 inequalities, and 20 equalities.

You can use linprog to solve the problem:

```
[x,fval,exitflag,output] = ...
linprog(f,A,b,Aeq,beq,lb,[],[],optimset('Display','iter'));
```

Because the iterative display was set using optimset, the results displayed are

Residua	als:	Primal Infeas A*x-b	Dual Infeas A'*y+z-f	Duality Gap x'*z	Total Rel Error
Iter	0:	1.50e+003	2.19e+001	1.91e+004	1.00e+002
Iter	1:	1.15e+002	3.18e-015	3.62e+003	9.90e-001
Iter	2:	8.32e-013	1.96e-015	4.32e+002	9.48e-001
Iter	3:	3.47e-012	7.49e-015	7.78e+001	6.88e-001
Iter	4:	5.66e-011	1.16e-015	2.38e+001	2.69e-001
Iter	5:	1.13e-010	3.67e-015	5.05e+000	6.89e-002
Iter	6:	5.03e-011	1.21e-016	1.64e-001	2.34e-003
Iter	7:	5.75e-012	1.12e-016	1.09e-005	1.55e-007
Iter	8:	8.08e-014	5.67e-013	1.09e-011	3.82e-012
Optimization		terminated			

For this problem, the large-scale linear programming algorithm quickly reduces the scaled residuals below the default tolerance of 1e-08.

The exitflag value is positive, telling you linprog converged. You can also get the final function value in fval and the number of iterations in output.iterations:

```
exitflag =
    1
fval =
    -70.0000
output =
    iterations: 8
        algorithm: 'large-scale: interior point'
```

cgiterations: 0 message: 'Optimization terminated.'

Linear Programming with Dense Columns in the Equalities

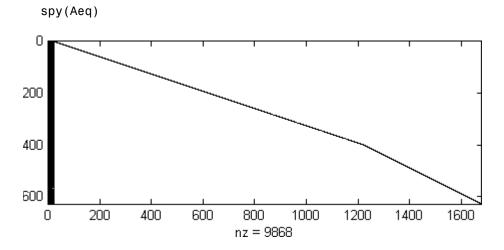
The problem is

 $\min f^T x \qquad \text{such that} \qquad \frac{Aeq \cdot x = beq}{lb \le x \le ub}$

and you can load the matrices and vectors Aeq, beq, f, 1b, and ub into the MATLAB workspace with

load densecolumns

The problem in densecolumns.mat has 1677 variables and 627 equalities with lower bounds on all the variables, and upper bounds on 399 of the variables. The equality matrix Aeq has dense columns among its first 25 columns, which is easy to see with a spy plot:



You can use linprog to solve the problem:

```
[x,fval,exitflag,output] = ...
linprog(f,[],[],Aeq,beq,lb,ub,[],optimset('Display','iter'));
```

Because the iterative display was set using optimset, the results displayed are

Resid	duals:	Primal Infeas A*x-b	Dual Infeas A'*y+z-w-f	Upper Bounds {x}+s-ub	Duality Gap x'*z+s'*w	Total Rel Error
Iter	0:	1 67e+003	8.11e+002	1 35e+003	5 30e+006	2 920+001
Iter	1:		1.33e+002			
Iter	2:		2.38e+001			
Iter	2:		8.88e+000			
Iter	4:	4.24e-001	5.89e-001	3.44e-001	1.91e+004	8.41e-001
Iter	5:	1.23e-001	2.02e-001	9.97e-002	8.41e+003	5.79e-001
Iter	6:	3.98e-002	7.91e-002	3.23e-002	4.05e+003	3.52e-001
Iter	7:	7.25e-003	3.83e-002	5.88e-003	1.85e+003	1.85e-001
Iter	8:	1.47e-003	1.34e-002	1.19e-003	8.12e+002	8.52e-002
Iter	9:	2.52e-004	3.39e-003	2.04e-004	2.78e+002	2.99e-002
Iter	10:	3.46e-005	1.08e-003	2.81e-005	1.09e+002	1.18e-002
Iter	11:	6.97e-007	3.23e-012	5.64e-007	1.48e+001	1.62e-003
Iter	12:	5.10e-007	3.25e-012	3.18e-008	8.32e-001	9.09e-005
Iter	13:	5.06e-006	1.43e-010	3.86e-009	7.26e-002	7.94e-006
Iter	14:	2.15e-006	2.17e-010	6.53e-012	1.11e-003	1.21e-007
Iter	15:	7.34e-008	2.33e-009	3.38e-013	8.62e-008	1.29e-009
Optimiz	zation	terminated				

You can see the returned values of exitflag, fval, and output:

```
exitflag =
    1
fval =
    9.1464e+003
output =
    iterations: 15
    algorithm: 'large-scale: interior point'
    cgiterations: 208
        message: 'Optimization terminated.'
```

This time the number of PCG iterations (in output.cgiterations) is nonzero because the dense columns in Aeq are detected. Instead of using a sparse Cholesky factorization, linprog tries to use the Sherman-Morrison formula to solve a linear system involving Aeq*Aeq'. If the Sherman-Morrison formula

does not give a satisfactory residual, a PCG iteration is used. See "Main Algorithm" on page 4-15.

Default Options Settings

- "Introduction" on page 2-78
- "Changing the Default Settings" on page 2-78

Introduction

The options structure contains options used in the optimization routines. If, on the first call to an optimization routine, the options structure is not provided, or is empty, a set of default options is generated. Some of the default options values are calculated using factors based on problem size, such as MaxFunEvals. Some options are dependent on the specific optimization routines and are documented on those function reference pages (See "Main Algorithm" on page 4-15).

"Optimization Options" on page 6-8 provides an overview of all the options in the options structure.

Changing the Default Settings

The function optimset creates or updates an options structure to pass to the various optimization functions. The arguments to the optimset function are option name and option value pairs, such as TolX and 1e-4. Any unspecified properties have default values. You need to type only enough leading characters to define the option name uniquely. Case is ignored for option names. For option values that are strings, however, case and the exact string are necessary.

help optimset provides information that defines the different options and describes how to use them.

Here are some examples of the use of optimset.

Returning All Options

optimset returns all the options that can be set with typical values and default values.

Determining Options Used by a Function

The options structure defines the options that can be used by the functions provided by the toolbox. Because functions do not use all the options, it can be useful to find which options are used by a particular function.

To determine which options structure fields are used by a function, pass the name of the function (in this example, fmincon) to optimset.

```
optimset('fmincon')
```

or

```
optimset fmincon
```

This statement returns a structure. Fields not used by the function have empty values ([]); fields used by the function are set to their default values for the given function.

Displaying Output

To display output at each iteration, enter

```
options = optimset('Display', 'iter');
```

This command sets the value of the Display option to 'iter', which causes the toolbox to display output at each iteration. You can also turn off any output display ('off'), display output only at termination ('final'), or display output only if the problem fails to converge ('notify').

Running Medium-Scale Optimization

For all functions that support medium- and large-scale optimization problems except fsolve, the default is for the function to use the large-scale algorithm. To use the medium-scale algorithm, enter

```
options = optimset('LargeScale', 'off');
```

For fsolve, the default is the medium-scale algorithm. To use the large-scale algorithm, enter

```
options = optimset('LargeScale', 'on');
```

Setting More Than One Option

You can specify multiple options with one call to optimset. For example, to reset the output option and the tolerance on x, enter

```
options = optimset('Display', 'iter', 'TolX', 1e-6);
```

Updating an options Structure

To update an existing options structure, call optimset and pass options as the first argument:

```
options = optimset(options, 'Display', 'iter', 'TolX', 1e-6);
```

Retrieving Option Values

Use the optimget function to get option values from an options structure. For example, to get the current display option, enter the following:

```
verbosity = optimget(options, 'Display');
```

Displaying Iterative Output

When you set 'Display' to 'iter' in options, the optimization functions display iterative output in the Command Window. This output, which provides information about the progress of the algorithm, is displayed in columns with descriptive headings. For example, if you run fminunc with 'Display' set to 'iter', the output headings are

Gradient's Iteration Func-count f(x) Step-size infinity-norm

The following sections list the output headings and describe the information displayed below them:

- "Most Common Output Headings" on page 2-81
- "Function-Specific Output Headings" on page 2-82

Note An optimization function does not return all of the output headings, described in the following tables, each time you call it. Which output headings are returned depends on the algorithm the optimization function uses for a particular problem.

Most Common Output Headings

The following table lists some common output headings of iterative output.

Output Heading	Information Displayed
Iteration or Iter	Iteration number
Func-count or F-count	Number of function evaluations
х	Current point for the algorithm
f(x)	Current function value
Step-size	Step size in the current search direction
Norm of step	Norm of the current step

Function-Specific Output Headings

The following sections describe output headings of iterative output whose meaning is specific to the optimization function you are using.

- "bintprog" on page 2-82
- "fminsearch" on page 2-83
- "fzero and fminbnd" on page 2-84
- "fminunc" on page 2-84
- "fsolve" on page 2-85
- "fgoalattain, fmincon, fminimax, and fseminf" on page 2-85
- "linprog" on page 2-86
- "lsqnonlin and lsqcurvefit" on page 2-87

bintprog

The following table describes the output headings specific to bintprog.

bintprog Output Heading	Information Displayed
Explored nodes	Cumulative number of explored nodes
Obj of LP relaxation	Objective function value of the linear programming (LP) relaxation problem
Obj of best integer point	Objective function value of the best integer point found so far. This is an upper bound for the final objective function value.
Unexplored nodes	Number of nodes that have been set up but not yet explored

bintprog Output Heading	Information Displayed
Best lower bound on obj	Objective function value of LP relaxation problem that gives the best current lower bound on the final objective function value
Relative gap between bounds	 100 (b - a) b + 1 where b is the objective function value of the best integer point. a is the best lower bound on the objective function value.

fminsearch

The following table describes the output headings specific to fminsearch.

fminsearch Output Heading	Information Displayed
min f(x)	Minimum function value in the current simplex
Procedure	Simplex procedure at the current iteration. Procedures include initial, expand, reflect, shrink, contract inside, and contract outside.

fzero and fminbnd

The following table describes the output headings specific to fzero and fminbnd.

fzero and fminbnd Output Heading	Information Displayed
Procedure	Procedure at the current operation. Procedures for fzero:
	• initial (initial point)
	• search (search for an interval containing a zero)
	• bisection (bisection search)
	• interpolation
	Operations for fminbnd:
	• initial
	• golden (golden section search)
	• parabolic (parabolic interpolation)

fminunc

The following table describes the output headings specific to fminunc.

fminunc Output Heading	Information Displayed
First-order optimality	Infinity norm of the current gradient
CG-iterations	Number of conjugate gradient iterations taken by the current (optimization) iteration (see "Preconditioned Conjugate Gradients" on page 4-7)

fsolve

The following table describes the output headings specific to fsolve.

fsolve Output Heading	Information Displayed
First-order optimality	Current violation of the optimality conditions
Trust-region radius	Current trust-region radius (change in the norm of the trust-region radius)
Residual	Residual (sum of squares) of the function
Directional derivative	Gradient of the function along the search direction

fgoalattain, fmincon, fminimax, and fseminf

The following table describes the output headings specific to fgoalattain, fmincon, fminimax, and fseminf.

fgoalattain, fmincon, fminimax, fseminf Output Heading	Information Displayed
Max constraint	Maximum violation among all constraints, both internally constructed and user-provided
First-order optimality	Current violation of the optimality conditions
CG-iterations	Number of conjugate gradient iterations taken by the current (optimization) iteration (see "Preconditioned Conjugate Gradients" on page 4-7)
Trust-region radius	Current trust-region radius
Residual	Residual (sum of squares) of the function
Attainment factor	Value of the attainment factor for fgoalattain

fgoalattain, fmincon, fminimax, fseminf Output Heading	Information Displayed
Objective value	Objective function value of the nonlinear programming reformulation of the minimax problem for fminimax
Directional derivative	Current gradient of the function along the search direction
Procedure	Hessian update and QP subproblem. The Procedure messages are discussed in "Updating the Hessian Matrix" on page 3-33.

linprog

The following table describes the output headings specific to linprog.

linprog Output Heading	Information Displayed
Primal Infeas A*x-b	Primal infeasiblity
Dual Infeas A'*y+z-w-f	Dual infeasibility
Duality Gap x'*z+s'*w	Duality gap (see "Large-Scale Linear Programming" on page 4-15) between the primal objective and the dual objective. s and w appear only in this equation if there are finite upper bounds.
Total Rel Error	Total relative error, described at the end of "Main Algorithm" on page 4-15.
Objective f'*x	Current objective value

Isqnonlin and Isqcurvefit

The following table describes the output headings specific to lsqnonlin and lsqcurvefit.

lsqnonlin and lsqcurvefit Output Heading	Information Displayed
Resnorm	Value of the squared 2-norm of the residual at x
Residual	Residual vector of the function
First-order optimality	Current violation of the optimality conditions
CG-iterations	Number of conjugate gradient iterations taken by the current (optimization) iteration (see "Preconditioned Conjugate Gradients" on page 4-7)
Directional derivative	Gradient of the function along the search direction
Lambda	λ_k value defined in "Least-Squares Optimization" on page 3-18. (This value is displayed when you use the Levenberg-Marquardt method and omitted when you use the Gauss-Newton method.)

Calling an Output Function Iteratively

For some problems, you might want output from an optimization algorithm at each iteration. For example, you might want to find the sequence of points that the algorithm computes and plot those points. To do this, you can create an output function that the optimization function calls at each iteration. This section provides an example of an output function.

This section covers the following topics:

- "What the Example Does" on page 2-88
- "Output Function" on page 2-89
- "Creating the M-File for the Example" on page 2-90
- "Running the Example" on page 2-92

What the Example Does

The example in this section continues the one described in "Nonlinear Inequality Constrained Example" on page 2-12, which calls the function fmincon at the command line to solve a nonlinear, constrained optimization problem. However, the example in this section uses an M-file to call fmincon. The M-file also contains all the functions needed for the example, including

- The objective function
- The constraint function
- An output function that records the history of points computed by the algorithm for fmincon. At each iteration of the algorithm for fmincon, the output function
 - Plots the current point computed by the algorithm
 - Stores the point and its corresponding objective function value in a variable called history, and the current search direction in a variable called searchdir. The search direction is a vector that points in the direction from the current point to the next one.

You can see the code for the M-file in "Creating the M-File for the Example" on page 2-90.

Output Function

You specify the output function in the options structure as follows:

```
options = optimset('OutputFcn', @outfun)
```

where outfun is the name of the output function. When you call an optimization function with options as an input, the optimization function calls outfun at each iteration of its algorithm.

In general, outfun can be any MATLAB function, but in this example, it is a nested subfunction of the M-file described in "Creating the M-File for the Example" on page 2-90. The following code defines the output function:

```
function stop = outfun(x,optimValues,state)
stop = false;
   switch state
       case 'init'
           hold on
       case 'iter'
           % Concatenate current point and objective function
           % value with history. x must be a row vector.
           history.fval = [history.fval; optimValues.fval];
           history.x = [history.x; x];
           % Concatenate current search direction with
           % searchdir.
           searchdir = [searchdir;...
                        optimValues.searchdirection'];
           plot(x(1), x(2), 'o');
           % Label points with iteration number.
           text(x(1)+.15,x(2),num2str(optimValues.iteration));
       case 'done'
           hold off
       otherwise
   end
end
```

See "Using Function Handles with Nested Functions" in the MATLAB Programming documentation for more information about nested functions. The arguments that the optimization function passes to outfun are

- x The point computed by the algorithm at the current iteration.
- optimValues Structure containing data from the current iteration.
 The example uses the following fields of optimValues:
 - optimValues.iteration Number of the current iteration
 - optimValues.fval Current objective function value
 - optimValues.searchdirection Current search direction
- state The current state of the algorithm

For more information about these arguments, see "Output Function" on page 6-16.

Creating the M-File for the Example

To create the M-file for the example:

- **1** Open a new M-file in the MATLAB editor.
- **2** Copy and paste the following code into the M-file:

```
function [history,searchdir] = runfmincon
% Set up shared variables with OUTFUN
history.x = [];
history.fval = [];
% call optimization
x0 = [-1 1];
options = optimset('outputfcn',@outfun,'display','iter',...
'largescale','off');
xsol = fmincon(@objfun,x0,[],[],[],[],[],[],@confun,options);
function stop = outfun(x,optimValues,state)
        stop = false;
```

```
switch state
            case 'init'
                hold on
            case 'iter'
            % Concatenate current point and objective function
            % value with history. x must be a row vector.
              history.fval = [history.fval; optimValues.fval];
              history.x = [history.x; x];
            % Concatenate current search direction with
            % searchdir.
              searchdir = [searchdir;...
                            optimValues.searchdirection'];
              plot(x(1), x(2), 'o');
            % Label points with iteration number and add title.
              text(x(1)+.15,x(2),...
                    num2str(optimValues.iteration));
              title('Sequence of Points Computed by fmincon');
            case 'done'
                hold off
            otherwise
        end
    end
    function f = objfun(x)
        f = \exp(x(1)) * (4 * x(1)^{2} + 2 * x(2)^{2} + 4 * x(1) * x(2) + \dots
                        2*x(2) + 1);
    end
    function [c, ceq] = confun(x)
        % Nonlinear inequality constraints
        c = [1.5 + x(1) * x(2) - x(1) - x(2);
            -x(1)*x(2) - 10];
        % Nonlinear equality constraints
        ceq = [];
    end
end
```

3 Save the file as runfmincon.m in a directory on the MATLAB path.

Running the Example

To run the example, enter

[history searchdir] = runfmincon;

This displays the following iterative output in the Command Window.

max		Dire	ctional Fir	st-o	rder		
Iter	F-count	f(x)	constraint	S	tep-size	derivative	optimality Procedure
0	3	1.8394	0.5				Infeasible start point
1	7	1.85127	-0.09197	1	-0.02	7 0.778	3
2	11	0.300167	9.33	1	-0.82	5 0.313	B Hessian modified twice
3	15	0.529835	0.9209	1	0.302	0.232	2
4	20	0.186965	-1.517	0.5	-0.43	7 0.13	3
5	24	0.0729085	0.3313	1	-0.071	5 0.054	l i
6	28	0.0353323	-0.03303	1	-0.026	6 0.0271	
7	32	0.0235566	0.003184	1	-0.00963	0.00587	,
8	36	0.0235504	9.032e-008	1	-6.22e-000	6 8.51e-007	,
Optimi	ization †	terminated: f	irst-order op	tima	lity measu	re less	
than	options	.TolFun and m	aximum constr	aint	violation	is less	
than	options	.TolCon.					
Active	e inequal	lities (to wi	thin options.	TolC	on = 1e-006	S):	
lowe	er i	upper ine	qlin ineqno	nlin			
			1				
			2				

The output history is a structure that contains two fields.

The fval field contains the objective function values corresponding to the sequence of points computed by fmincon.

```
history.fval
ans =
```

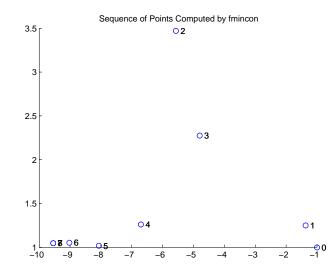
1.8394 1.8513 0.3002 0.5298 0.1870 0.0729 0.0353 0.0236 0.0236

Note that these are the same values that are displayed in the iterative output in the column under $f(\boldsymbol{x}).$

The x field of history contains the sequence of points computed by the algorithm.

```
history.x
ans =
   -1.0000
              1.0000
   -1.3679
              1.2500
   -5.5708
              3.4699
   -4.8000
              2.2752
   -6.7054
              1.2618
              1.0186
   -8.0679
   -9.0230
              1.0532
   -9.5471
              1.0471
   -9.5474
              1.0474
```

The example displays a plot of this sequence of points, in which each point is labeled by its iteration number.



The optimal point occurs at the eighth iteration. Note that the last two points in the sequence are so close that they overlap.

The second output argument, searchdir, contains the search directions for fmincon at each iteration. The search direction is a vector pointing from the point computed at the current iteration to the point computed at the next iteration.

```
searchdir
searchdir =
   -0.3679
              0.2500
   -4.2029
              2.2199
    0.7708
             -1.1947
   -3.8108
             -2.0268
   -1.3625
             -0.2432
   -0.9552
              0.0346
   -0.5241
              -0.0061
   -0.0003
              0.0003
```

Optimizing Anonymous Functions Instead of M-Files

The routines in Optimization Toolbox also perform optimization on anonymous functions, as well as functions defined by M-files.

To represent a mathematical function at the command line, create an anonymous function from a string expression. For example, you can create an anonymous version of the humps function (use the command type humps to see the M-file function humps.m):

fh = $@(x)1./((x-0.3).^2 + 0.01) + 1./((x-0.9).^2 + 0.04)-6;$

The constructor for an anonymous function returns a function handle, shown as fh above, that you can use in calling the function. Use the usual MATLAB function calling syntax to call a function by means of its function handle.

Evaluate the anonymous function at 2.0:

fh(2.0) ans = -4.8552

You can also pass handle fh to an optimization routine to minimize it:

```
x = fminbnd(fh, 3, 4)
```

You can create anonymous functions of more than one argument. For example, to use lsqcurvefit, you first need a function that takes two input arguments, x and xdata,

```
fh = @(x,xdata)sin(x).*xdata +(x.^2).*cos(xdata);
x = pi; xdata = pi*[4;2;3];
fh(x, xdata)
ans =
    9.8696
    9.8696
    -9.8696
```

and you then call lsqcurvefit.

% Assume ydata exists
x = lsqcurvefit(fh,x,xdata,ydata)

Other Examples That Use this Technique

A Matrix Equation

```
x = fsolve(@(x)x*x*x-[1,2;3,4],ones(2,2))
```

A Nonlinear Least-Squares Problem

```
x = lsqnonlin(@(x)x*x-[3 5;9 10],eye(2,2))
```

Passing Additional Arguments

An example using fgoalattain where the function has additional arguments to pass to the optimization routine. For example, if the function to be minimized has additional arguments A, B, and C,

```
A = [-0.5 0 0; 0 -2 10; 0 1 -2];
B = [1 0; -2 2; 0 1];
C = [1 0 0; 0 0 1];
```

```
fun = @(x)sort(eig(A+B*x*C));
x = fgoalattain(fun, ones(2,2),[-5,-3,-1],[5, 3, 1],...
[],[],[],[],-4*ones(2),4*ones(2));
```

solves the problem described on the fgoalattain reference page.

Typical Problems and How to Deal with Them

Optimization problems can take many iterations to converge and can be sensitive to numerical problems such as truncation and round-off error in the calculation of finite-difference gradients. Most optimization problems benefit from good starting guesses. This improves the execution efficiency and can help locate the global minimum instead of a local minimum.

Advanced problems are best solved by an evolutionary approach, whereby a problem with a smaller number of independent variables is solved first. You can generally use solutions from lower order problems as starting points for higher order problems by using an appropriate mapping.

The use of simpler cost functions and less stringent termination criteria in the early stages of an optimization problem can also reduce computation time. Such an approach often produces superior results by avoiding local minima.

Optimization Toolbox functions can be applied to a large variety of problems. Used with a little "conventional wisdom," you can overcome many of the limitations associated with optimization techniques. Additionally, you can handle problems that are not typically in the standard form by using an appropriate transformation. Below is a list of typical problems and recommendations for dealing with them.

Troubleshooting

Problem	Recommendation
The solution does not appear to be a global minimum.	There is no guarantee that you have a global minimum unless your problem is continuous and has only one minimum. Starting the optimization from a number of different starting points can help to locate the global minimum or verify that there is only one minimum. Use different methods, where possible, to verify results.

fminunc produces warning messages and seems to exhibit slow convergence near the solution.	If you are not supplying analytically determined gradients and the termination criteria are stringent, fminunc often exhibits slow convergence near the solution due to truncation error in the gradient calculation. Relaxing the termination criteria produces faster, although less accurate, solutions. For the medium-scale algorithm, another option is adjusting the finite-difference perturbation levels, DiffMinChange and DiffMaxChange, which might increase the accuracy of gradient calculations.
Sometimes an optimization problem has values of x for which it is impossible to evaluate the objective function fun or the nonlinear constraints function nonlcon.	Place bounds on the independent variables or make a penalty function to give a large positive value to f and g when infeasibility is encountered. For gradient calculation, the penalty function should be smooth and continuous.
The function that is being minimized has discontinuities.	The derivation of the underlying method is based upon functions with continuous first and second derivatives. Some success might be achieved for some classes of discontinuities when they do not occur near solution points. One option is to smooth the function. For example, the objective function might include a call to an interpolation function to do the smoothing. Or, for the medium-scale algorithms, you can adjust the
	finite-difference parameters in order to jump over small

Recommendation

Troubleshooting (Continued)

Problem

e finite-difference parameters in order to jump over small discontinuities. The variables DiffMinChange and DiffMaxChange control the perturbation levels for x used in the calculation of finite-difference gradients. The perturbation, Δx , is always in the range DiffMinChange < Dx < DiffMaxChange.</pre>

Troubleshooting (Continued)

Problem	Recommendation
Warning messages are displayed.	This sometimes occurs when termination criteria are overly stringent, or when the problem is particularly sensitive to changes in the independent variables. This usually indicates truncation or round-off errors in the finite-difference gradient calculation, or problems in the polynomial interpolation routines. These warnings can usually be ignored because the routines continue to make steps toward the solution point; however, they are often an indication that convergence will take longer than normal. Scaling can sometimes improve the sensitivity of a problem.
The independent variables, <i>x</i> , can only take on discrete values, for example, integers.	This type of problem commonly occurs when, for example, the variables are the coefficients of a filter that are realized using finite-precision arithmetic or when the independent variables represent materials that are manufactured only in standard amounts.
	Although Optimization Toolbox functions are not explicitly set up to solve discrete problems, you can solve some discrete problems by first solving an equivalent continuous problem. Do this by progressively eliminating discrete variables from the independent variables, which are free to vary.
	Eliminate a discrete variable by rounding it up or down to the nearest best discrete value. After eliminating a discrete variable, solve a reduced order problem for the remaining free variables. Having found the solution to the reduced order problem, eliminate another discrete variable and repeat the cycle until all the discrete variables have been eliminated.
	dfildemo is a demonstration routine that shows how filters with fixed-precision coefficients can be designed using this technique. (From the MATLAB Help browser or the MathWorks Web site documentation, you can click the demo name to display the demo.)

Problem	Recommendation
The minimization routine appears to enter an infinite loop or returns a solution that does not satisfy the problem constraints.	Your objective (fun), constraint (nonlcon, seminfcon), or gradient (computed by fun) functions might be returning Inf, NaN, or complex values. The minimization routines expect only real numbers to be returned. Any other values can cause unexpected results. Insert some checking code into the user-supplied functions to verify that only real numbers are returned (use the function isfinite).
You do not get the convergence you expect from the lsqnonlin routine.	You might be forming the sum of squares explicitly and returning a scalar value. lsqnonlin expects a vector (or matrix) of function values that are squared and summed internally.

Troubleshooting (Continued)

Selected Bibliography

[1] Hairer, E., S. P. Norsett, and G. Wanner, *Solving Ordinary Differential Equations I - Nonstiff Problems*, Springer-Verlag, pp. 183-184.

Standard Algorithms

Standard Algorithms provides an introduction to the different optimization problem formulations, and describes the *medium-scale* (i.e., standard) algorithms used in the toolbox functions. These algorithms have been chosen for their robustness and iterative efficiency. The choice of problem formulation (e.g., unconstrained, least-squares, constrained, minimax, multiobjective, or goal attainment) depends on the problem being considered and the required execution efficiency.

Optimization Overview (p. 3-4)	Introduces optimization as a way of finding a set of parameters that can be defined as optimal. These parameters are obtained by minimizing or maximizing an objective function, subject to equality or inequality constraints and/or parameter bounds.
Demos of Medium-Scale Methods (p. 3-5)	Functions that demonstrate medium-scale methods.
Unconstrained Optimization (p. 3-6)	Discusses the use of quasi-Newton and line search methods for unconstrained optimization.
Quasi-Newton Implementation (p. 3-11)	Provides implementation details for the Hessian update and line search phases of the quasi-Newton algorithm.

Least-Squares Optimization (p. 3-18)	Discusses the use of the Gauss-Newton and Levenberg-Marquardt methods for nonlinear least-squares (LS) optimization. Also provides implementation details for the Gauss-Newton and Levenberg-Marquardt methods used in the nonlinear least-squares optimization routines, lsqnonlin and lsqcurvefit.
Nonlinear Systems of Equations (p. 3-25)	Discusses the use of Gauss-Newton, Newton's, and trust-region dogleg methods for the solution of nonlinear systems of equations. Also provides implementation details for the Gauss-Newton and trust-region dogleg methods used by the fsolve function.
Constrained Optimization (p. 3-29)	Discusses the use of the Kuhn-Tucker (KT) equations as the basis for sequential quadratic programming (SQP) methods. Provides implementation details for the Hessian matrix update, quadratic programming problem solution, and line search and merit function calculation phases of the SQP algorithm used in fmincon, fminimax, fgoalattain, and fseminf. Explains the simplex algorithm, which is an optional algorithm for linprog.

Multiobjective Optimization (p. 3-43)	Introduces multiobjective optimization and discusses strategies for dealing with competing objectives. It discusses in detail the use of the goal attainment method, and suggests improvements to the SQP method for use with the goal attainment method.
Selected Bibliography (p. 3-53)	Lists published materials that support concepts implemented in the medium-scale algorithms.

Note Medium-scale is not a standard term and is used here only to differentiate these algorithms from the large-scale algorithms described in Chapter 4, "Large-Scale Algorithms".

Optimization Overview

Optimization techniques are used to find a set of design parameters, $x = \{x_1, x_2, \dots, x_n\}$, that can in some way be defined as optimal. In a simple case this might be the minimization or maximization of some system characteristic that is dependent on x. In a more advanced formulation the objective function, f(x), to be minimized or maximized, might be subject to constraints in the form of equality constraints, $G_i(x) = 0$ $(i = 1, \dots, m_e)$; inequality constraints, $G_i(x) \le 0$ $(i = m_e + 1, \dots, m)$; and/or parameter bounds, x_l , x_{li} .

A General Problem (GP) description is stated as

$$\min_{x} f(x) \tag{3-1}$$

subject to

$$\begin{split} G_i(x) &= 0, \qquad i = 1, \dots, m_e \\ G_i(x) &\leq 0, \qquad i = m_e + 1, \dots, m \end{split}$$

where x is the vector of length n design parameters, f(x) is the objective function, which returns a scalar value, and the vector function G(x) returns a vector of length m containing the values of the equality and inequality constraints evaluated at x.

An efficient and accurate solution to this problem depends not only on the size of the problem in terms of the number of constraints and design variables but also on characteristics of the objective function and constraints. When both the objective function and the constraints are linear functions of the design variable, the problem is known as a Linear Programming (LP) problem. Quadratic Programming (QP) concerns the minimization or maximization of a quadratic objective function that is linearly constrained. For both the LP and QP problems, reliable solution procedures are readily available. More difficult to solve is the Nonlinear Programming (NP) problem in which the objective function and constraints can be nonlinear functions of the design variables. A solution of the NP problem generally requires an iterative procedure to establish a direction of search at each major iteration. This is usually achieved by the solution of an LP, a QP, or an unconstrained subproblem.

Demos of Medium-Scale Methods

From the MATLAB Help browser or the MathWorks Web site documentation, click the demo name to display the demo.

bandem	Minimization of banana function
datdemo	Fitting data to a curve
dfildemo	Finite-precision filter design (requires Signal Processing Toolbox)
goaldemo	Goal attainment example
officeassign	Binary integer programming to solve the office assignment problem
tutdemo	Script for medium-scale algorithms, following Chapter 2, "Tutorial"

Unconstrained Optimization

- "Introduction" on page 3-6
- "Quasi-Newton Methods" on page 3-7
- "Line Search" on page 3-9

Introduction

Although a wide spectrum of methods exists for unconstrained optimization, methods can be broadly categorized in terms of the derivative information that is, or is not, used. Search methods that use only function evaluations (e.g., the simplex search of Nelder and Mead [32]) are most suitable for problems that are very nonlinear or have a number of discontinuities. Gradient methods are generally more efficient when the function to be minimized is continuous in its first derivative. Higher order methods, such as Newton's method, are only really suitable when the second-order information is readily and easily calculated, because calculation of second-order information, using numerical differentiation, is computationally expensive.

Gradient methods use information about the slope of the function to dictate a direction of search where the minimum is thought to lie. The simplest of these is the method of steepest descent in which a search is performed in a direction, $-\nabla f(x)$, where $\nabla f(x)$ is the gradient of the objective function. This method is very inefficient when the function to be minimized has long narrow valleys as, for example, is the case for Rosenbrock's function

$$f(x) = 100(x_2 - x_1^2)^2 + (1 - x_1)^2$$
(3-2)

The minimum of this function is at x = [1,1] where f(x) = 0. A contour map of this function is shown in the figure below, along with the solution path to the minimum for a steepest descent implementation starting at the point [-1.9,2]. The optimization was terminated after 1000 iterations, still a considerable distance from the minimum. The black areas are where the method is continually zigzagging from one side of the valley to another. Note that toward the center of the plot, a number of larger steps are taken when a point lands exactly at the center of the valley.

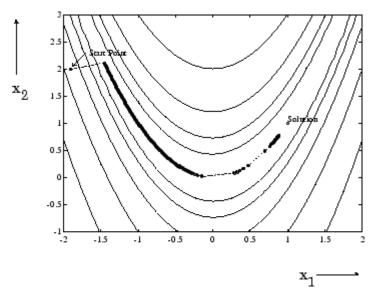


Figure 3-1: Steepest Descent Method on Rosenbrock's Function (Eq. 3-2)

This function, also known as the banana function, is notorious in unconstrained examples because of the way the curvature bends around the origin. Rosenbrock's function is used throughout this section to illustrate the use of a variety of optimization techniques. The contours have been plotted in exponential increments because of the steepness of the slope surrounding the U-shaped valley.

Quasi-Newton Methods

Of the methods that use gradient information, the most favored are the quasi-Newton methods. These methods build up curvature information at each iteration to formulate a quadratic model problem of the form

$$\min_{x} \frac{1}{2}x^{T}Hx + c^{T}x + b$$
(3-3)

where the Hessian matrix, H, is a positive definite symmetric matrix, c is a constant vector, and b is a constant. The optimal solution for this problem occurs when the partial derivatives of x go to zero, i.e.,

$$\nabla f(x^*) = Hx^* + c = 0$$

(3-4)

The optimal solution point, x^* , can be written as

$$x^* = -H^{-1}c (3-5)$$

Newton-type methods (as opposed to quasi-Newton methods) calculate H directly and proceed in a direction of descent to locate the minimum after a number of iterations. Calculating H numerically involves a large amount of computation. Quasi-Newton methods avoid this by using the observed behavior of f(x) and $\nabla f(x)$ to build up curvature information to make an approximation to H using an appropriate updating technique.

A large number of Hessian updating methods have been developed. However, the formula of Broyden [3], Fletcher [14], Goldfarb [22], and Shanno [39] (BFGS) is thought to be the most effective for use in a General Purpose method.

The formula given by BFGS is

$$H_{k+1} = H_k + \frac{q_k q_k^T}{q_k^T s_k} - \frac{H_k^T s_k^T s_k H_k}{s_k^T H_k s_k}$$
(3-6)

where

$$\begin{split} s_k &= x_{k+1} - x_k \\ q_k &= \nabla f(x_{k+1}) - \nabla f(x_k) \end{split}$$

As a starting point, H_{ij} can be set to any symmetric positive definite matrix, for example, the identity matrix I. To avoid the inversion of the Hessian H, you can derive an updating method that avoids the direct inversion of H by using a formula that makes an approximation of the inverse Hessian H^{-1} at each update. A well-known procedure is the DFP formula of Davidon [9], Fletcher, and Powell [16]. This uses the same formula as the BFGS method (Equation 3-6) except that q_k is substituted for s_k .

The gradient information is either supplied through analytically calculated gradients, or derived by partial derivatives using a numerical differentiation method via finite differences. This involves perturbing each of the design

variables, x, in turn and calculating the rate of change in the objective function.

At each major iteration, k, a line search is performed in the direction

$$d = -H_{k}^{-1} \cdot \nabla f(x_{k}) \tag{3-7}$$

The quasi-Newton method is illustrated by the solution path on Rosenbrock's function in Figure 3-2, BFGS Method on Rosenbrock's Function. The method is able to follow the shape of the valley and converges to the minimum after 140 function evaluations using only finite difference gradients.

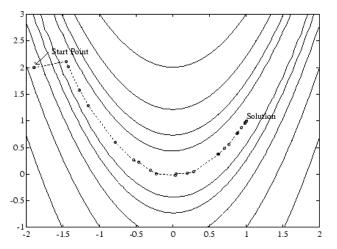


Figure 3-2: BFGS Method on Rosenbrock's Function

Line Search

Line search is a search method that is used as part of a larger optimization algorithm. At each step of the main algorithm, the line-search method searches along the line containing the current point, x_k , parallel to the *search direction*, which is a vector determined by the main algorithm. That is, the method finds the next iterate x_{k+1} of the form

$$x_{k+1} = x_k + \alpha^* d_k \tag{3-8}$$

where x_k denotes the current iterate, d_k is the search direction, and alpha * **a** is a scalar step length parameter.

The line search method attempts to decrease the objective function along the line $x_k + \alpha d$ by repeatedly minimizing polynomial interpolation models of the objective function. The line search procedure has two main steps:

- The *bracketing* phase determines the range of points on the line $x_{k+1} = x_k + \alpha^* d_k$ to be searched. The *bracket* corresponds to an interval specifying the range of values of α .
- The *sectioning* step divides the bracket into subintervals, on which the minimum of the objective function is approximated by polynomial interpolation.

The resulting step length α satisfies the Wolfe conditions:

$$(3-9)$$

$$\nabla f(x_k + \alpha d_k)^T d_k \ge c_2 \alpha \nabla f_k^T d_k$$
(3-10)

where c_1 and c_2 are constants with $0 < c_1 < c_2 < 1$.

The first condition (Equation 3-9) requires that α_k sufficiently decreases the objective function. The second condition (Equation 3-10) ensures that the step length is not too small. Points that satisfy both conditions (Equation 3-9 and Equation 3-10) are called *acceptable points*.

The line search method is an implementation of the algorithm described in Section 2-6 of [15]. See also [33] for more information about line search.

Quasi-Newton Implementation

This section describes the implementation of the quasi-Newton method in the toolbox. The algorithm consists of two phases:

- "Hessian Update" on page 3-11
- "Line Search Procedures" on page 3-11

Hessian Update

Many of the optimization functions determine the direction of search by updating the Hessian matrix at each iteration, using the BFGS method (Equation 3-6). The function fminunc also provides an option to use the DFP method given in "Quasi-Newton Methods" on page 3-7 (set HessUpdate to 'dfp' in options to select the DFP method). The Hessian, H, is always maintained to be positive definite so that the direction of search, d, is always in a descent direction. This means that for some arbitrarily small step α in the direction d, the objective function decreases in magnitude. You achieve positive definite and thereafter $q_k^T s_k$ (from Equation 3-11) is always positive. The term $q_k^T s_k$ is a product of the line search step length parameter α_k and a combination of the search direction d with past and present gradient evaluations,

$$q_k^T s_k = \alpha_k (\nabla f(x_{k+1})^T d - \nabla f(x_k)^T d)$$
(3-11)

You always achieve the condition that $q_k^T s_k$ is positive by performing a sufficiently accurate line search. This is because the search direction, d, is a descent direction, so that α_k and negative gradient of $-\nabla f(x_k)^T d$ are always positive. Thus, the possible negative term $\nabla f(x_{k+1})^T d$ can be made as small in magnitude as required by increasing the accuracy of the line search.

Line Search Procedures

After choosing the direction of the search, the optimization function uses a line search procedure to determine how far to move in the search direction. This section describes the line search procedures used by the functions lsqnonlin, lsqcurvefit, and fsolve.

The functions use one of two line search strategies, depending on whether gradient information is readily available or whether it must be calculated using a finite difference method:

- When gradient information is available, the default is to use a cubic polynomial method.
- When gradient information is not available, the default is to use a mixed cubic and quadratic polynomial method.

Cubic Polynomial Method

In the proposed cubic polynomial method, a gradient and a function evaluation are made at every iteration k. At each iteration an update is performed when a new point is found, x_{k+1} , that satisfies the condition

$$f(x_{k+1}) < f(x_k)$$
 (3-12)

At each iteration a step, α_k , is attempted to form a new iterate of the form

$$x_{k+1} = x_k + \alpha_k d \tag{3-13}$$

If this step does not satisfy the condition (Equation 3-12), then α_k is reduced to form a new step, α_{k+1} . The usual method for this reduction is to use bisection, i.e., to continually halve the step length until a reduction is achieved in f(x). However, this procedure is slow when compared to an approach that involves using gradient and function evaluations together with cubic interpolation/extrapolation methods to identify estimates of step length.

When a point is found that satisfies the condition (Equation 3-12), an update is performed if $q_k^T s_k$ is positive. If it is not, then further cubic interpolations are performed until the univariate gradient term $\nabla f(x_{k+1})^T d$ is sufficiently small so that $q_k^T s_k$ is positive.

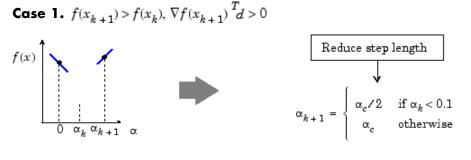
It is usual practice to reset α_k to unity after every iteration. However, note that the quadratic model (Equation 3-3) is generally only a good one near to the solution point. Therefore, α_k is modified at each major iteration to compensate for the case when the approximation to the Hessian is monotonically increasing or decreasing. To ensure that, as α_k approaches the solution point, the procedure reverts to a value of α_k close to unity, the

values of $q_k^T s_k - \nabla f(x_k)^T d$ and α_{k+1} are used to estimate the closeness to the solution point and thus to control the variation in α_k .

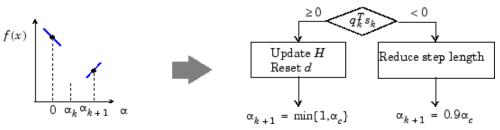
Cubic Polynomial Line Search Procedures. After each update procedure, a step length α_k is attempted, following which a number of scenarios are possible. Consideration of all the possible cases is quite complicated and so they are represented pictorially below.

For each case:

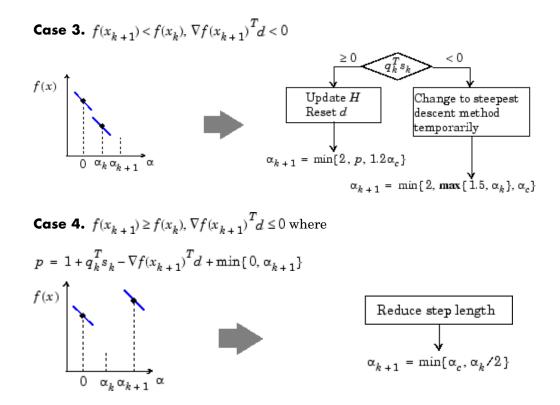
- The left point on the graph represents the point x_k .
- The slope of the line bisecting each point represents the slope of the univariate gradient, $\nabla f(x_k)^T d$, which is always negative for the left point.
- The right point is the point x_{k+1} after a step of α_k is taken in the direction d.



Case 2. $f(x_{k+1}) \le f(x_k), \nabla f(x_{k+1})^T d \ge 0$



3-13



Cases 1 and 2 show the procedures performed when the value $\nabla f(x_{k+1})^T d$ is positive. Cases 3 and 4 show the procedures performed when the value $\nabla f(x_{k+1})^T d$ is negative. The notation min[a, b, c] refers to the smallest value of the set [a, b, c].

At each iteration a cubicly interpolated step length α_c is calculated and then used to adjust the step length parameter α_{k+1} . Occasionally, for very nonlinear functions α_c can be negative, in which case α_c is given a value of $2 \alpha_k$.

Certain robustness measures have also been included so that, even in the case when false gradient information is supplied, you can achieve a reduction in f(x) by taking a negative step. You do this by setting $\alpha_{k+1} = -\alpha_k/2$ when α_k falls below a certain threshold value (e.g., 1e-8). This is important when extremely high precision is required, if only finite difference gradients are available.

Mixed Cubic and Quadratic Polynomial Method

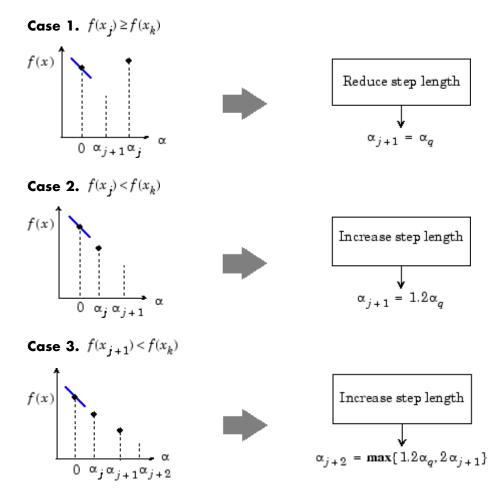
The cubic interpolation/extrapolation method has proved successful for a large number of optimization problems. However, when analytic derivatives are not available, evaluating finite difference gradients is computationally expensive. Therefore, another interpolation/extrapolation method is implemented so that gradients are not needed at every iteration. The approach in these circumstances, when gradients are not readily available, is to use a quadratic interpolation method. The minimum is generally bracketed using some form of bisection method. This method, however, has the disadvantage that all the available information about the function is not used. For instance, a gradient calculation is always performed at each major iteration for the Hessian update. Therefore, given three points that bracket the minimum, it is possible to use cubic interpolation, which is likely to be more accurate than using quadratic interpolation. Further efficiencies are possible if, instead of using bisection to bracket the minimum, extrapolation methods similar to those used in the cubic polynomial method are used.


Hence, the method that is used in lsqnonlin, lsqcurvefit, and fsolve is to find three points that bracket the minimum and to use cubic interpolation to estimate the minimum at each line search. The estimation of step length at each minor iteration, j, is shown in the following graphs for a number of point combinations. The left-most point in each graph represents the function value $f(x_1)$ and univariate gradient $\nabla f(x_k)$ obtained at the last update. The remaining points represent the points accumulated in the minor iterations of the line search procedure.

The terms α_q and alpha sub c α_c refer to the minimum obtained from a respective quadratic and cubic interpolation or extrapolation. For highly nonlinear functions, α_c and α_q can be negative, in which case they are set to a value of $2 \alpha_k$ so that they are always maintained to be positive. Cases 1 and 2 use quadratic interpolation with two points and one gradient to estimate a third point that brackets the minimum. If this fails, cases 3 and 4 represent the possibilities for changing the step length when at least three points are available.

When the minimum is finally bracketed, cubic interpolation is achieved using one gradient and three function evaluations. If the interpolated point is greater than any of the three used for the interpolation, then it is replaced with the point with the smallest function value. Following the line search procedure, the Hessian update procedure is performed as for the cubic polynomial line search method.

The following graphs illustrate the line search procedures for Cases 1 through 4, with a gradient only for the first point.





Least-Squares Optimization

- "Introduction" on page 3-18
- "Gauss-Newton Method" on page 3-20
- "Levenberg-Marquardt Method" on page 3-21
- "Nonlinear Least-Squares Implementation" on page 3-22

Introduction

The line search procedures used in conjunction with a quasi-Newton method are used as part of the nonlinear least-squares (LS) optimization routines, lsqnonlin and lsqcurvefit. In the least-squares problem a function f(x) is minimized that is a sum of squares.

$$\min_{x \in \Re^n} f(x) = \frac{1}{2} \| F(x) \|_2^2 = \frac{1}{2} \sum_i F_i(x)^2$$
(3-14)

Problems of this type occur in a large number of practical applications, especially when fitting model functions to data, i.e., nonlinear parameter estimation. They are also prevalent in control where you want the output, y(x,y), to follow some continuous model trajectory, $\phi(t)$, for vector x and scalar t. This problem can be expressed as

$$\min_{x \in \Re^n \int_{t_2}^{t_1} (y(x,t) - \phi(t))^2 dt$$
(3-15)

where y(x, t) and $\phi(t)$ are scalar functions.

When the integral is discretized using a suitable quadrature formula, the above can be formulated as a least-squares problem:

$$\min_{x \in \Re^n} f(x) = \sum_{i=1}^m (\overline{y}(x, t_i) - \overline{\phi}(t_i))^2$$
(3-16)

where \overline{y} and $\overline{\phi}$ include the weights of the quadrature scheme. Note that in this problem the vector F(x) is

$$F(x) = \begin{bmatrix} \overline{y}(x,t_1) - \overline{\phi}(t_1) \\ \overline{y}(x,t_2) - \overline{\phi}(t_2) \\ \dots \\ \overline{y}(x,t_m) - \overline{\phi}(t_m) \end{bmatrix}$$

In problems of this kind, the residual || F(x) || is likely to be small at the optimum since it is general practice to set realistically achievable target trajectories. Although the function in LS can be minimized using a general unconstrained minimization technique, as described in "Unconstrained Optimization" on page 3-6, certain characteristics of the problem can often be exploited to improve the iterative efficiency of the solution procedure. The gradient and Hessian matrix of LS have a special structure.

Denoting the *m*-by-*n* Jacobian matrix of F(x) as J(x), the gradient vector of f(x) as G(x), the Hessian matrix of f(x) as H(x), and the Hessian matrix of each $F_i(x)$ as $H_i(x)$, you have

$$\begin{aligned} G(x) &= 2J(x)^T F(x) \\ H(x) &= 2J(x)^T J(x) + 2Q(x) \end{aligned} \tag{3-17}$$

where

$$Q(x) = \sum_{i=1}^{m} F_i(x) \cdot H_i(x)$$

The matrix Q(x) has the property that when the residual ||F(x)|| tends to zero as x_k approaches the solution, then Q(x) also tends to zero. Thus when ||F(x)|| is small at the solution, a very effective method is to use the Gauss-Newton direction as a basis for an optimization procedure.

Gauss-Newton Method

In the Gauss-Newton method, a search direction, d_k , is obtained at each major iteration, k, that is a solution of the linear least-squares problem.

$$\min_{x \in \Re^n} \| J(x_k)d_k - F(x_k) \|_2^2$$
(3-18)

The direction derived from this method is equivalent to the Newton direction when the terms of Q(x) can be ignored. The search direction d_k can be used as part of a line search strategy to ensure that at each iteration the function f(x) decreases.

Consider the efficiencies that are possible with the Gauss-Newton method. Gauss-Newton Method on Rosenbrock's Function on page 3-20 shows the path to the minimum on Rosenbrock's function when posed as a least-squares problem. The Gauss-Newton method converges after only 48 function evaluations using finite difference gradients, compared to 140 iterations using an unconstrained BFGS method.

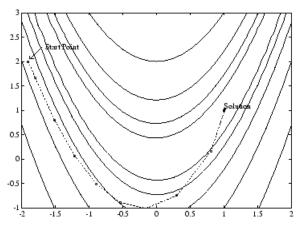


Figure 3-3: Gauss-Newton Method on Rosenbrock's Function

The Gauss-Newton method often encounters problems when the second-order term Q(x) is significant. A method that overcomes this problem is the Levenberg-Marquardt method.

Levenberg-Marquardt Method

The Levenberg-Marquardt [27], and [29] method uses a search direction that is a solution of the linear set of equations

$$(J(x_k)^T J(x_k) + \lambda_k I) d_k = -J(x_k)^T F(x_k)$$
(3-19)

where the scalar λ_k controls both the magnitude and direction of d_k . When λ_k is zero, the direction d_k is identical to that of the Gauss-Newton method. As λ_k tends to infinity, d_k tends toward a vector of zeros and a steepest descent direction. This implies that for some sufficiently large λ_k , the term $F(x_k + d_k) < F(x_k)$ holds true. The term λ_k can therefore be controlled to ensure descent even when second-order terms, which restrict the efficiency of the Gauss-Newton method, are encountered.

The Levenberg-Marquardt method therefore uses a search direction that is a cross between the Gauss-Newton direction and the steepest descent. This is illustrated in Figure 3-4, Levenberg-Marquardt Method on Rosenbrock's Function. The solution for Rosenbrock's function converges after 90 function evaluations compared to 48 for the Gauss-Newton method. The poorer efficiency is partly because the Gauss-Newton method is generally more effective when the residual is zero at the solution. However, such information is not always available beforehand, and the increased robustness of the Levenberg-Marquardt method compensates for its occasional poorer efficiency.

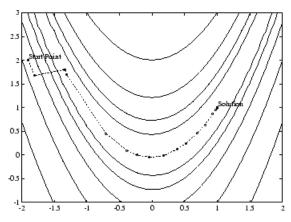


Figure 3-4: Levenberg-Marquardt Method on Rosenbrock's Function

Nonlinear Least-Squares Implementation

For a general survey of nonlinear least-squares methods, see Dennis [10]. Specific details on the Levenberg-Marquardt method can be found in Moré [30]. Both the Gauss-Newton method and the Levenberg-Marquardt method are implemented in Optimization Toolbox. Details of the implementations are discussed below:

- "Gauss-Newton Implementation" on page 3-22
- "Levenberg-Marquardt Implementation" on page 3-22

Gauss-Newton Implementation

The Gauss-Newton method is implemented using polynomial line search strategies similar to those discussed for unconstrained optimization. In solving the linear least-squares problem, you can avoid exacerbation of the conditioning of the equations by using the QR decomposition of $J(x_k)$ and applying the decomposition to $F(x_k)$ (using the MATLAB \land operator). This is in contrast to inverting the explicit matrix, $J(x_k)^T J(x_k)$, which can cause unnecessary errors to occur.

Robustness measures are included in the method. These measures consist of changing the algorithm to the Levenberg-Marquardt method when either the step length goes below a threshold value (1e-15 in this implementation) or when the condition number of $J(x_k)$ is below 1e-10. The condition number is a ratio of the largest singular value to the smallest.

Levenberg-Marquardt Implementation

The main difficulty in the implementation of the Levenberg-Marquardt method is an effective strategy for controlling the size of λ_k at each iteration so that it is efficient for a broad spectrum of problems. The method used in this implementation is to estimate the relative nonlinearity of f(x) using a linear predicted sum of squares $f_p(x_k)$ and a cubicly interpolated estimate of the minimum $f_k(x_k)$. In this way the size of λ_k is determined at each iteration.

The linear predicted sum of squares is calculated as

$$f_p(x_k) = J(x_{k-1})d_{k-1} + F(x_{k-1})$$
(3-20)

and the term $f_k(x_*)$ is obtained by cubicly interpolating the points $f(x_k)$ and $f(x_{k-1})$. A step length parameter $\alpha *$ is also obtained from this interpolation, which is the estimated step to the minimum. If $f_p(x_k)$ is greater than $f_k(x_*)$, then λ_k is reduced, otherwise it is increased. The justification for this is that the difference between $f_p(x_k)$ and $f_k(x_*)$ is a measure of the effectiveness of the Gauss-Newton method and the linearity of the problem. This determines whether to use a direction approaching the steepest descent direction or the Gauss-Newton direction.

The formulas for the reduction and increase in λ_k , which have been developed through consideration of a large number of test problems, are shown in the following figure.

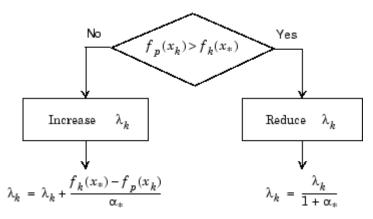


Figure 3-5: Updating λ_k

Following the update of λ_k , a solution of Equation 3-19 is used to obtain a search direction, d_k . A step length of unity is then taken in the direction d_k , which is followed by a line search procedure similar to that discussed for the unconstrained implementation. The line search procedure ensures that $f(x_{k+1}) < f(x_k)$ at each major iteration and the method is therefore a descent method.

The implementation has been successfully tested on a large number of nonlinear problems. It has proved to be more robust than the Gauss-Newton method and iteratively more efficient than an unconstrained method. The Levenberg-Marquardt algorithm is the default method used by lsqnonlin. You can select the Gauss-Newton method by setting LevenbergMarquardt to 'off' in options.

Nonlinear Systems of Equations

- "Introduction" on page 3-25
- "Gauss-Newton Method" on page 3-25
- "Trust-Region Dogleg Method" on page 3-25
- "Nonlinear Equations Implementation" on page 3-27

Introduction

Solving a nonlinear system of equations F(x) involves finding a solution such that every equation in the nonlinear system is 0. That is, there are n equations and n unknowns. The objective is to find x is an element of the n-dimensional real numbers $x \in \Re^n$ such that F(x) = 0 where

$$F(x) = \begin{bmatrix} F_1(x) \\ F_2(x) \\ \vdots \\ F_n(x) \end{bmatrix}$$

The assumption is that a zero, or root, of the system exists. These equations may represent economic constraints, for example, that must all be satisfied.

Gauss-Newton Method

One approach to solving this problem is to use a Nonlinear Least-Squares solver, such those described in "Least-Squares Optimization" on page 3-18. Since the assumption is the system has a root, it would have a small residual; therefore, using the Gauss-Newton Method is effective. In this case, each iteration solves a linear least-squares problem, as described in Equation 3-18, to find the search direction. (See "Gauss-Newton Method" on page 3-20 for more information.)

Trust-Region Dogleg Method

Another approach is to solve a linear system of equations to find the search direction, namely, Newton's method says to solve for the search direction d_k such that

$$J(x_k)d_k = -F(x_k)$$

$$x_{k+1} = x_k + d_k$$

where $J(x_k)$ is the n-by-n Jacobian

$$J(x_k) = \begin{bmatrix} \nabla F_1(x_k)^T \\ \nabla F_2(x_k)^T \\ \vdots \\ \nabla F_n(x_k)^T \end{bmatrix}$$

Newton's method can run into difficulties. $J(x_k)$ may be singular, and so the Newton step d_k is not even defined. Also, the exact Newton step d_k may be expensive to compute. In addition, Newton's method may not converge if the starting point is far from the solution.

Using trust-region techniques (introduced in "Trust-Region Methods for Nonlinear Minimization" on page 4-3) improves robustness when starting far from the solution and handles the case when $J(x_k)$ is singular. To use a trust-region strategy, a merit function is needed to decide if x_{k+1} is better or worse than x_k . A possible choice is

$$\min_{d} f(d) = \frac{1}{2} F(x_{k} + d)^{T} F(x_{k} + d)$$

But a minimum of f(d) is not necessarily a root of F(x).

The Newton step d_k is a root of

$$M(x_k + d) = F(x_k) + J(x_k)d$$

and so it is also a minimum of m(d) where

$$\begin{split} \min_{d} m(d) &= \frac{1}{2} \left\| M(x_{k} + d) \right\|_{2}^{2} = \frac{1}{2} \left\| F(x_{k}) + J(x_{k})d \right\| \\ &= \frac{1}{2} F(x_{k})^{T} F(x_{k}) + d^{T} J(x_{k})^{T} F(x_{k}) \\ &+ \frac{1}{2} d^{T} (J(x_{k})^{T} J(x_{k})) d \end{split}$$
(3-21)

Then m(d) is a better choice of merit function than f(d), and so the trust-region subproblem is

$$\min_{d} \left[\frac{1}{2} F(x_k)^T F(x_k) + d^T J(x_k)^T F(x_k) + \frac{1}{2} d^T (J(x_k)^T J(x_k)) d \right]$$
(3-22)

such that $\|D \cdot d\| \leq \Delta$. This subproblem can be efficiently solved using a dogleg strategy.

For an overview of trust-region methods, see Conn [5], and Nocedal [33].

Nonlinear Equations Implementation

Both the Gauss-Newton and trust-region dogleg methods are implemented in Optimization Toolbox. Details of their implementations are discussed below.

Gauss-Newton Implementation

The Gauss-Newton implementation is the same as that for least-squares optimization. It is described in "Gauss-Newton Implementation" on page 3-22.

Trust-Region Dogleg Implementation

The key feature of this algorithm is the use of the Powell dogleg procedure for computing the step d, which minimizes Equation 3-22. For a detailed description, see Powell [36].

The step d is constructed from a convex combination of a Cauchy step (a step along the steepest descent direction) and a Gauss-Newton step for f(x). The Cauchy step is calculated as

$$d_{C} = -\alpha J(x_{k})^{T} F(x_{k})$$

where a is chosen to minimize Equation 3-21.

The Gauss-Newton step is calculated by solving

 $J(x_k) \cdot d_{GN} = -F(x_k)$

using the MATLAB \ (matrix left division) operator.

The step d is chosen so that

$$d = d_C + \lambda (d_{GN} - d_C)$$

where λ is the largest value in the interval [0,1] such that $||d|| \leq \Delta$. If J_k is (nearly) singular, d is just the Cauchy direction.

The dogleg algorithm is efficient since it requires only one linear solve per iteration (for the computation of the Gauss-Newton step). Additionally, it can be more robust than using the Gauss-Newton method with a line search.

Constrained Optimization

- "Introduction" on page 3-29
- "Sequential Quadratic Programming (SQP)" on page 3-30
- "Quadratic Programming (QP) Subproblem" on page 3-31
- "SQP Implementation" on page 3-32
- "Simplex Algorithm" on page 3-39

Introduction

In constrained optimization, the general aim is to transform the problem into an easier subproblem that can then be solved and used as the basis of an iterative process. A characteristic of a large class of early methods is the translation of the constrained problem to a basic unconstrained problem by using a penalty function for constraints that are near or beyond the constraint boundary. In this way the constrained problem is solved using a sequence of parameterized unconstrained optimizations, which in the limit (of the sequence) converge to the constrained problem. These methods are now considered relatively inefficient and have been replaced by methods that have focused on the solution of the Kuhn-Tucker (KT) equations. The KT equations are necessary conditions for optimality for a constrained optimization problem. If the problem is a so-called convex programming problem, that is, f(x) and $G_i(x)$, i = 1, ..., m, are convex functions, then the KT equations are both necessary and sufficient for a global solution point.

Referring to GP (Equation 3-1), the Kuhn-Tucker equations can be stated as

$$\nabla f(x^*) + \sum_{i=1}^{m} \lambda_i^* \cdot \nabla G_i(x^*) = 0$$

$$\lambda_i^* \cdot G_i(x^*) = 0 \qquad i = 1, ..., m$$

$$\lambda_i^* \ge 0 \qquad i = m_e + 1, ..., m$$
(3-23)

in addition to the original constraints in Equation 3-1.

The first equation describes a canceling of the gradients between the objective function and the active constraints at the solution point. For the gradients to be canceled, Lagrange multipliers $(\lambda_i, i = 1, \dots, m)$ are necessary to balance the deviations in magnitude of the objective function and constraint gradients. Because only active constraints are included in this canceling operation, constraints that are not active must not be included in this operation and so are given Lagrange multipliers equal to 0. This is stated implicitly in the last two Kuhn-Tucker equations.

The solution of the KT equations forms the basis to many nonlinear programming algorithms. These algorithms attempt to compute the Lagrange multipliers directly. Constrained quasi-Newton methods guarantee superlinear convergence by accumulating second-order information regarding the KT equations using a quasi-Newton updating procedure. These methods are commonly referred to as Sequential Quadratic Programming (SQP) methods, since a QP subproblem is solved at each major iteration (also known as Iterative Quadratic Programming, Recursive Quadratic Programming, and Constrained Variable Metric methods).

Sequential Quadratic Programming (SQP)

SQP methods represent the state of the art in nonlinear programming methods. Schittkowski [38], for example, has implemented and tested a version that outperforms every other tested method in terms of efficiency, accuracy, and percentage of successful solutions, over a large number of test problems.

Based on the work of Biggs [1], Han [24], and Powell ([34] and [35]), the method allows you to closely mimic Newton's method for constrained optimization just as is done for unconstrained optimization. At each major iteration, an approximation is made of the Hessian of the Lagrangian function using a quasi-Newton updating method. This is then used to generate a QP subproblem whose solution is used to form a search direction for a line search procedure. An overview of SQP is found in Fletcher [15], Gill et. al. [21], Powell [37], and Schittkowski [25]. The general method, however, is stated here.

Given the problem description in GP (Equation 3-1) the principal idea is the formulation of a QP subproblem based on a quadratic approximation of the Lagrangian function.

$$L(x,\lambda) = f(x) + \sum_{i=1}^{m} \lambda_i \cdot g_i(x)$$
(3-24)

Here you simplify Equation 3-1 by assuming that bound constraints have been expressed as inequality constraints. You obtain the QP subproblem by linearizing the nonlinear constraints.

Quadratic Programming (QP) Subproblem

$$\begin{array}{ll} \underset{d \in \mathfrak{N}^n}{\text{minimize}} & \frac{1}{2} d^T H_k d + \nabla f(x_k)^T d \\ \nabla g_i(x_k)^T d + g_i(x_k) &= 0 \qquad i = 1, \dots m_e \\ \nabla g_i(x_k)^T d + g_i(x_k) &\leq 0 \qquad i = m_e + 1, \dots m \end{array}$$

$$\begin{array}{ll} (3-25) \end{array}$$

This subproblem can be solved using any QP algorithm (see, for instance, "Quadratic Programming Solution" on page 3-34). The solution is used to form a new iterate

 $x_{k+1} = x_k + \alpha_k d_k$

The step length parameter α_k is determined by an appropriate line search procedure so that a sufficient decrease in a merit function is obtained (see "Updating the Hessian Matrix" on page 3-33). The matrix H_k is a positive definite approximation of the Hessian matrix of the Lagrangian function (Equation 3-24). H_k can be updated by any of the quasi-Newton methods, although the BFGS method (see "Updating the Hessian Matrix" on page 3-33) appears to be the most popular.

A nonlinearly constrained problem can often be solved in fewer iterations than an unconstrained problem using SQP. One of the reasons for this is that, because of limits on the feasible area, the optimizer can make informed decisions regarding directions of search and step length. Consider Rosenbrock's function with an additional nonlinear inequality constraint, g(x),

$$x_1^2 + x_2^2 - 1.5 \le 0 \tag{3-26}$$

This was solved by an SQP implementation in 96 iterations compared to 140 for the unconstrained case. SQP Method on Nonlinear Linearly Constrained Rosenbrock's Function (Eq. 3-2) on page 3-32 shows the path to the solution point x = [0.9072, 0.8228] starting at x = [-1.9, 2].

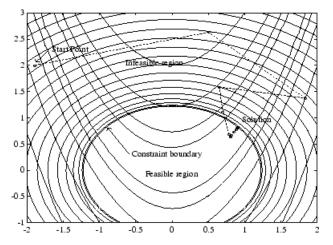


Figure 3-6: SQP Method on Nonlinear Linearly Constrained Rosenbrock's Function (Eq. 3-2)

SQP Implementation

The SQP implementation consists of three main stages, which are discussed briefly in the following subsections:

- "Updating the Hessian Matrix" on page 3-33
- "Quadratic Programming Solution" on page 3-34
- "Line Search and Merit Function" on page 3-38

Updating the Hessian Matrix

At each major iteration a positive definite quasi-Newton approximation of the Hessian of the Lagrangian function, H, is calculated using the BFGS method, where λ_i (i = 1, ..., m) is an estimate of the Lagrange multipliers.

$$H_{k+1} = H_k + \frac{q_k q_k^T}{q_k^T s_k} - \frac{H_k^T H_k}{s_k^T H_k s_k}$$
(3-27)

where

$$\begin{split} s_k &= x_{k+1} - x_k \\ q_k &= \nabla f(x_{k+1}) + \sum_{i=1}^n \lambda_i \cdot \nabla g_i(x_{k+1}) - \left(\nabla f(x_k) + \sum_{i=1}^n \lambda_i \cdot \nabla g_i(x_k) \right) \end{split}$$

Powell [35] recommends keeping the Hessian positive definite even though it might be positive indefinite at the solution point. A positive definite Hessian is maintained providing $q_k^T s_k$ is positive at each update and that H is initialized with a positive definite matrix. When $q_k^T s_k$ is not positive, q_k is modified on an element-by-element basis so that $q_k^T s_k > 0$. The general aim of this modification is to distort the elements of q_k , which contribute to a positive definite update, as little as possible. Therefore, in the initial phase of the modification, the most negative element of $q_k \cdot s_k$ is repeatedly halved. This procedure is continued until $q_k^T s_k$ is greater than or equal to a small negative tolerance. If, after this procedure, $q_k^T s_k$ is still not positive, modify q_k by adding a vector v multiplied by a constant scalar w, that is,

$$q_k = q_k + wv \tag{3-28}$$

where

$$\begin{split} v_i &= \nabla g_i(x_{k+1}) \cdot g_i(x_{k+1}) - \nabla g_i(x_k) \cdot g_i(x_k), \\ &\text{if}(q_k)_i \cdot w < 0 \text{ and } (q_k)_i \cdot (s_k)_i < 0 \quad (i = 1, ..., m) \end{split}$$

 $v_i = 0$ otherwise

and increase w systematically until $q_k^T s_k$ becomes positive.

The functions fmincon, fminimax, fgoalattain, and fseminf all use SQP. If Display is set to 'iter' in options, then various information is given such as function values and the maximum constraint violation. When the Hessian has to be modified using the first phase of the preceding procedure to keep it positive definite, then Hessian modified is displayed. If the Hessian has to be modified again using the second phase of the approach described above, then Hessian modified twice is displayed. When the QP subproblem is infeasible, then infeasible is displayed. Such displays are usually not a cause for concern but indicate that the problem is highly nonlinear and that convergence might take longer than usual. Sometimes the message no update is displayed, indicating that $q_k^T s_k$ is nearly zero. This can be an indication that the problem setup is wrong or you are trying to minimize a noncontinuous function.

Quadratic Programming Solution

At each major iteration of the SQP method, a QP problem of the following form is solved, where A_i refers to the ith row of the *m*-by-*n* matrix A_i .

$$\begin{array}{ll} \underset{d \in \mathfrak{N}^{n}}{\text{minimize}} & q\left(d\right) = \frac{1}{2}d^{T}Hd + c^{T}d \\ & A_{i}d = b_{i} \qquad i = 1, \dots, m_{e} \\ & A_{i}d \leq b_{i} \qquad i = m_{e} + 1, \dots, m \end{array}$$

$$(3-29)$$

The method used in Optimization Toolbox is an active set strategy (also known as a projection method) similar to that of Gill et. al., described in [20] and [19]. It has been modified for both Linear Programming (LP) and Quadratic Programming (QP) problems.

The solution procedure involves two phases. The first phase involves the calculation of a feasible point (if one exists). The second phase involves the generation of an iterative sequence of feasible points that converge to the solution. In this method an active set, \overline{A}_k , is maintained that is an estimate of the active constraints (i.e., those that are on the constraint boundaries) at the solution point. Virtually all QP algorithms are active set methods. This point is emphasized because there exist many different methods that are very similar in structure but that are described in widely different terms.

 \overline{A}_k is updated at each iteration k, and this is used to form a basis for a search direction \hat{d}_k . Equality constraints always remain in the active set \overline{A}_k . The notation for the variable \hat{d}_k is used here to distinguish it from d_k in the major iterations of the SQP method. The search direction \hat{d}_k is calculated and minimizes the objective function while remaining on any active constraint boundaries. The feasible subspace for \hat{d}_k is formed from a basis Z_k whose columns are orthogonal to the estimate of the active set \overline{A}_k (i.e., $\overline{A}_k Z_k = 0$). Thus a search direction, which is formed from a linear summation of any combination of the columns of Z_k , is guaranteed to remain on the boundaries of the active constraints.

The matrix Z_k is formed from the last m - l columns of the QR decomposition of the matrix \overline{A}_k^T , where l is the number of active constraints and l < m. That is, Z_k is given by

$$Z_{k} = Q[:, l+1:m]$$
(3-30)

where

$$Q^T \overline{A}_k^T = \begin{bmatrix} R \\ 0 \end{bmatrix}$$

Once Z_k is found, a new search direction \hat{d}_k is sought that minimizes q(d) where \hat{d}_k is in the null space of the active constraints. That is, \hat{d}_k is a linear combination of the columns of Z_k : $\hat{d}_k = Z_k p$ for some vector p.

Then if you view the quadratic as a function of p, by substituting for \hat{d}_k , you have

$$q(p) = \frac{1}{2} p^{T} Z_{k}^{T} H Z_{k} p + c^{T} Z_{k} p$$
(3-31)

Differentiating this with respect to p yields

$$\nabla q(p) = Z_k^T H Z_k p + Z_k^T c \tag{3-32}$$

 $\nabla q(p)$ is referred to as the projected gradient of the quadratic function because it is the gradient projected in the subspace defined by Z_k . The term

 $Z_k^T H Z_k$ is called the projected Hessian. Assuming the Hessian matrix H is positive definite (which is the case in this implementation of SQP), then the minimum of the function q(p) in the subspace defined by Z_k occurs when gradient of $\nabla q(p) = 0$, which is the solution of the system of linear equations

$$Z_k^T H Z_k p = -Z_k^T c (3-33)$$

A step is then taken of the form

$$x_{k+1} = x_k + \alpha \hat{d}_k \qquad \text{where } \hat{d}_k = Z_k^T p \tag{3-34}$$

At each iteration, because of the quadratic nature of the objective function, there are only two choices of step length \mathbf{a} . A step of unity along \hat{d}_k is the exact step to the minimum of the function restricted to the null space of \overline{A}_k . If such a step can be taken, without violation of the constraints, then this is the solution to QP (Equation 3-30). Otherwise, the step along \hat{d}_k to the nearest constraint is less than unity and a new constraint is included in the active set at the next iteration. The distance to the constraint boundaries in any direction \hat{d}_k is given by

$$\alpha = \min_{i} \left\{ \frac{-(A_{i}x_{k} - b_{i})}{A_{i}\hat{d}_{k}} \right\} \qquad (i = 1, ..., m)$$
(3-35)

which is defined for constraints not in the active set, and where the direction \hat{d}_k is towards the constraint boundary, i.e., $A_i \hat{d}_k > 0$, i = 1, ..., m.

When *n* independent constraints are included in the active set, without location of the minimum, Lagrange multipliers, λ_k , are calculated that satisfy the nonsingular set of linear equations

$$\overline{A}_k^T \lambda_k = c \tag{3-36}$$

If all elements of λ_k are positive, x_k is the optimal solution of QP (Equation 3-30). However, if any component of λ_k is negative, and the component does not correspond to an equality constraint, then the corresponding element is deleted from the active set and a new iterate is sought.

Initialization. The algorithm requires a feasible point to start. If the current point from the SQP method is not feasible, then you can find a point by solving the linear programming problem

$$\begin{array}{ll} \underset{\gamma \in \mathcal{R}, x \in \mathcal{R}^{n}}{\text{minimize}} & \gamma \\ \gamma \in \mathcal{R}, x \in \mathcal{R}^{n} & \\ A_{i}x = b_{i} & i = 1, \dots, m_{e} \\ A_{i}x - \gamma \leq b_{i} & i = m_{e} + 1, \dots, m \end{array}$$
(3-37)

The notation A_i indicates the *i*th row of the matrix A. You can find a feasible point (if one exists) to Equation 3-37 by setting x to a value that satisfies the equality constraints. You can determine this value by solving an underor overdetermined set of linear equations formed from the set of equality constraints. If there is a solution to this problem, then the slack variable γ is set to the maximum inequality constraint at this point.

You can modify the preceding QP algorithm for LP problems by setting the search direction to the steepest descent direction at each iteration, where g_k is the gradient of the objective function (equal to the coefficients of the linear objective function).

$$\hat{\boldsymbol{d}}_{k} = -\boldsymbol{Z}_{k} \boldsymbol{Z}_{k}^{T} \boldsymbol{g}_{k} \tag{3-38}$$

If a feasible point is found using the preceding LP method, the main QP phase is entered. The search direction \hat{d}_k is initialized with a search direction \hat{d}_1 found from solving the set of linear equations

$$H\hat{d}_1 = -g_k \tag{3-39}$$

where g_k is the gradient of the objective function at the current iterate x_k (i.e., $Hx_k + c$).

If a feasible solution is not found for the QP problem, the direction of search for the main SQP routine \hat{d}_k is taken as one that minimizes γ .

Line Search and Merit Function

The solution to the QP subproblem produces a vector d_k , which is used to form a new iterate

$$x_{k+1} = x_k + \alpha d_k \tag{3-40}$$

The step length parameter α_k is determined in order to produce a sufficient decrease in a merit function. The merit function used by Han [24] and Powell [35] of the following form is used in this implementation.

$$\Psi(x) = f(x) + \sum_{i=1}^{m_e} r_i \cdot g_i(x) + \sum_{i=m_e+1}^{m} r_i \cdot \max\{0, g_i(x)\}$$
(3-41)

Powell recommends setting the penalty parameter

$$r_{i} = (r_{k+1})_{i} = \max_{i} \left\{ \lambda_{i}, \frac{1}{2} ((r_{k})_{i} + \lambda_{i}) \right\}, \qquad i = 1, ..., m$$
(3-42)

This allows positive contribution from constraints that are inactive in the QP solution but were recently active. In this implementation, the penalty parameter r_i is initially set to

$$r_i = \frac{\|\nabla f(x)\|}{\|\nabla g_i(x)\|}$$
(3-43)

where || || represents the Euclidean norm.

This ensures larger contributions to the penalty parameter from constraints with smaller gradients, which would be the case for active constraints at the solution point.

Simplex Algorithm

The simplex algorithm, invented by George Dantzig in 1947, is one of the earliest and best known optimization algorithms. The algorithm solves the linear programming problem

$$\min_{x} f^{T}x \quad \text{subject to} \qquad A \cdot x \leq b$$
$$Aeq \cdot x = beq$$
$$lb \leq x \leq ub$$

The algorithm moves along the edges of the polyhedron defined by the constraints, from one vertex to another, while decreasing the value of the objective function, $f^T x$, at each step. This section describes an improved version of the original simplex algorithm that returns a vertex optimal solution.

This section covers the following topics:

- "Main Algorithm" on page 3-39
- "Preprocessing" on page 3-41
- "Using the Simplex Algorithm" on page 3-41
- "Basic and Nonbasic Variables" on page 3-42
- "References" on page 3-42

Main Algorithm

The simplex algorithm has two phases:

- Phase 1 Compute an initial basic feasible point.
- Phase 2 Compute the optimal solution to the original problem.

Note You cannot supply an initial point x0 for linprog with the simplex algorithm. If you pass in x0 as an input argument, linprog ignores x0 and computes its own initial point for the algorithm.

Phase 1. In phase 1, the algorithm finds an initial basic feasible solution (see "Basic and Nonbasic Variables" on page 3-42 for a definition) by solving an auxiliary piecewise linear programming problem. The objective function of

the auxiliary problem is the *linear penalty function* $P = \sum_{j} P_{j}(x_{j}),$

where $P_i(x_i)$ is defined by

$$P_{j}(x_{j}) = \begin{pmatrix} x_{j} - u_{j} & \text{if } x_{j} > u_{j} \\ 0 & \text{if } l_{j} \le x_{j} \le u_{j} \\ l_{j} - x_{j} & \text{if } l_{j} > x_{j} \end{cases}$$

P(x) measures how much a point x violates the lower and upper bound conditions. The auxiliary problem is

 $\min_{x} \sum_{j} P_{j} \quad \text{subject to} \quad A \cdot x \leq b \\ Aeq \cdot x = beq$

The original problem has a feasible basis point if and only if the auxiliary problem has minimum value 0.

The algorithm finds an initial point for the auxiliary problem by a heuristic method that adds slack and artificial variables as necessary. The algorithm then uses this initial point together with the simplex algorithm to solve the auxiliary problem. The optimal solution is the initial point for phase 2 of the main algorithm.

Phase 2. In phase 2, the algorithm applies the simplex algorithm, starting at the initial point from phase 1, to solve the original problem. At each iteration, the algorithm tests the optimality condition and stops if the current solution is optimal. If the current solution is not optimal, the algorithm

- 1 Chooses one variable, called the *entering variable*, from the nonbasic variables and adds the corresponding column of the nonbasis to the basis (see "Basic and Nonbasic Variables" on page 3-42 for definitions).
- **2** Chooses a variable, called the *leaving variable*, from the basic variables and removes the corresponding column from the basis.

3 Updates the current solution and the current objective value.

The algorithm chooses the entering and the leaving variables by solving two linear systems while maintaining the feasibility of the solution.

Preprocessing

The simplex algorithm uses the same preprocessing steps as the large-scale linear programming solver, which are described in "Preprocessing" on page 4-18. In addition, the algorithm uses two other steps:

- **1** Eliminates columns that have only one nonzero element and eliminates their corresponding rows.
- **2** For each constraint equation $a \cdot x = b$, where a is a row of Aeq, the algorithm computes the lower and upper bounds of the linear combination $a \cdot x$ as *rlb* and *rub* if the lower and upper bounds are finite. If either *rlb* or *rub* equals b, the constraint is called a *forcing constraint*. The algorithm sets each variable corresponding to a nonzero coefficient of $a \cdot x$ equal its upper or lower bound, depending on the forcing constraint. The algorithm then deletes the columns corresponding to these variables and deletes the rows corresponding to the forcing constraints.

Using the Simplex Algorithm

To use the simplex method, set 'LargeScale' to 'off' and 'Simplex' to 'on' in options.

```
options = optimset('LargeScale', 'off', 'Simplex', 'on')
```

Then call the function linprog with the options input argument. See the reference page for linprog for more information.

linprog returns empty output arguments for x and fval if it detects infeasibility or unboundedness in the preprocessing procedure. linprog returns the current point when it

- Exceeds the maximum number of iterations
- Detects that the problem is infeasible or unbounded in phases 1 or 2

When the problem is unbounded, linprog returns x and fval in the unbounded direction.

Basic and Nonbasic Variables

This section defines the terms *basis*, *nonbasis*, and *basic feasible solutions* for a linear programming problem. The definition assumes that the problem is given in the following standard form:

 $\min_{x} f^{T}x \quad \text{such that} \quad A \cdot x = b$ $lb \le x \le ub$

(Note that A and b are not the matrix and vector defining the inequalities in the original problem.) Assume that A is an *m*-by-*n* matrix, of rank *m* < *n*, whose columns are $\{a_1, a_2, ..., a_n\}$. Suppose that $\{a_{i_1}, a_{i_2}, ..., a_{i_m}\}$ is a basis for the column space of A, with index set $B = \{i_1, i_2, ..., i_m\}$, and that $N = \{1, 2, ..., n\} \setminus B$ is the complement of B. The submatrix A_B is called a *basis* and the complementary submatrix A_N is called a *nonbasis*. The vector of *basic variables* is x_B and the vector of *nonbasic variables* is x_N . At each iteration in phase 2, the algorithm replaces one column of the current basis with a column of the nonbasis and updates the variables x_B and x_N accordingly.

If x is a solution to $A \cdot x = b$ and all the nonbasic variables in x_N are equal to either their lower or upper bounds, x is called a *basic solution*. If, in addition, the basic variables in x_B satisfy their lower and upper bounds, so that x is a feasible point, x is called a *basic feasible solution*.

References

[1] Chvatal, Vasek, Linear Programming, W. H. Freeman and Company, 1983.

[2] Bixby, Robert E., "Implementing the Simplex Method: The Initial Basis," ORSA Journal on Computing, Vol. 4, No. 3, 1992.

[3] Andersen, Erling D. and Knud D. Andersen, "Presolving in Linear Programming," Mathematical Programming, Vol. 71, pp. 221-245, 1995.

Multiobjective Optimization

- "Introduction" on page 3-43
- "Weighted Sum Method" on page 3-46
- "Epsilon-Constraint Method" on page 3-47
- "Goal Attainment Method" on page 3-49
- "Algorithm Improvements for the Goal Attainment Method" on page 3-50

Introduction

The rigidity of the mathematical problem posed by the general optimization formulation given in GP (Equation 3-1) is often remote from that of a practical design problem. Rarely does a single objective with several hard constraints adequately represent the problem being faced. More often there is a vector of objectives $F(x) = \{F_1(x), F_2(x), \dots, F_m(x)\}$ that must be traded off in some way. The relative importance of these objectives is not generally known until the system's best capabilities are determined and tradeoffs between the objectives fully understood. As the number of objectives increases, tradeoffs are likely to become complex and less easily quantified. There is much reliance on the intuition of the designer and his or her ability to express preferences throughout the optimization cycle. Thus, requirements for a multiobjective design strategy are to enable a natural problem formulation to be expressed, yet to be able to solve the problem and enter preferences into a numerically tractable and realistic design problem.

Multiobjective optimization is concerned with the minimization of a vector of objectives F(x) that can be the subject of a number of constraints or bounds.

$$\begin{array}{ll} \underset{x \in \mathfrak{N}^{n}}{\text{minimize}} & F(x) \\ & G_{i}(x) = 0 & i = 1, \dots, m_{e} \\ & G_{i}(x) \leq 0 & i = m_{e} + 1, \dots, m \\ & x_{l} \leq x \leq x_{\mu} \end{array}$$
(3-44)

Note that, because F(x) is a vector, if any of the components of F(x) are competing, there is no unique solution to this problem. Instead, the concept of noninferiority [41] (also called Pareto optimality [4] and [6]) must be used

to characterize the objectives. A noninferior solution is one in which an improvement in one objective requires a degradation of another. To define this concept more precisely, consider a feasible region, Ω , in the parameter space x is an element of the n-dimensional real numbers $x \in \Re^n$ that satisfies all the constraints, i.e.,

$$\Omega = \{x \in \mathfrak{N}^n\} \tag{3-45}$$

subject to

This allows definition of the corresponding feasible region for the objective function space Λ .

$$\Lambda = \{ y \in \mathfrak{R}^m \} \tag{3-46}$$

The performance vector, F(x), maps parameter space into objective function space, as represented in two dimensions in the figure below.

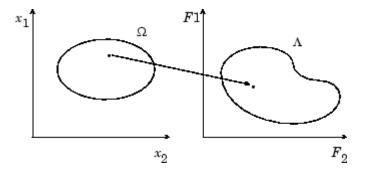


Figure 3-7: Mapping from Parameter Space into Objective Function Space

A noninferior solution point can now be defined.

Definition: point $x^* \in \Omega$ is a noninferior solution if for some neighborhood of x^* there does not exist a Δx such that $(x^* + \Delta x) \in \Omega$ and

$$\begin{split} F_{i}(x^{*} + \Delta x) &\leq F_{i}(x^{*}) \qquad i = 1, ..., m \\ F_{j}(x^{*} + \Delta x) &< F_{j}(x^{*}) \qquad \text{for some } j \end{split} \tag{3-47}$$

In the two-dimensional representation of the figure below, the set of noninferior solutions lies on the curve between C and D. Points A and B represent specific noninferior points.




Figure 3-8: Set of Noninferior Solutions

A and B are clearly noninferior solution points because an improvement in one objective, F_1 , requires a degradation in the other objective, F_2 , i.e., $F_{1B} < F_{1A}$, $F_{2B} > F_{2A}$.

Since any point in Ω that is not a noninferior point represents a point in which improvement can be attained in all the objectives, it is clear that such a point is of no value. Multiobjective optimization is, therefore, concerned with the generation and selection of noninferior solution points. The techniques for multiobjective optimization are wide and varied and all the methods cannot be covered within the scope of this toolbox. Subsequent sections describe some of the techniques.

Weighted Sum Method

The weighted sum strategy converts the multiobjective problem of minimizing the vector F(x) into a scalar problem by constructing a weighted sum of all the objectives.

$$\underset{x \in \Omega}{\text{minimize}} \quad f(x) = \sum_{i=1}^{m} w_i \cdot F_i(x)$$
(3-48)

The problem can then be optimized using a standard unconstrained optimization algorithm. The problem here is in attaching weighting coefficients to each of the objectives. The weighting coefficients do not necessarily correspond directly to the relative importance of the objectives or allow tradeoffs between the objectives to be expressed. Further, the noninferior solution boundary can be nonconcurrent, so that certain solutions are not accessible.

This can be illustrated geometrically. Consider the two-objective case in the figure below. In the objective function space a line, L, $w^T F(x) = c$ is drawn. The minimization can be interpreted as finding the value of c or which L just touches the boundary of Λ as it proceeds outwards from the origin. Selection of weights w_1 and w_2 , therefore, defines the slope of L, which in turn leads to the solution point where L touches the boundary of Λ .

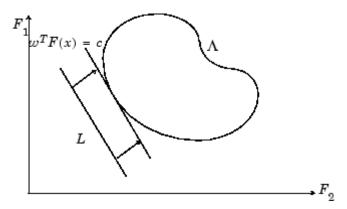


Figure 3-9: Geometrical Representation of the Weighted Sum Method

The aforementioned convexity problem arises when the lower boundary of Λ is nonconvex as shown in the figure below. In this case the set of noninferior solutions between A and B is not available.




Figure 3-10: Nonconvex Solution Boundary

Epsilon-Constraint Method

A procedure that overcomes some of the convexity problems of the weighted sum technique is the ε -constraint method. This involves minimizing a primary objective, F_p and expressing the other objectives in the form of inequality constraints

The figure below shows a two-dimensional representation of the E-constraint method for a two-objective problem.

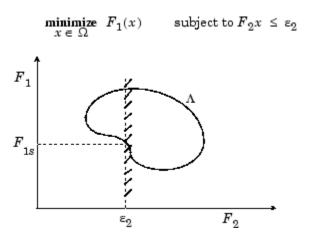


Figure 3-11: Geometrical Representation of ε-Constraint Method

This approach is able to identify a number of noninferior solutions on a nonconvex boundary that are not obtainable using the weighted sum technique, for example, at the solution point $F_1 = F_{1\varepsilon}$ and $F_2 = \varepsilon_2$. A problem with this method is, however, a suitable selection of ε to ensure a feasible solution. A further disadvantage of this approach is that the use of hard constraints is rarely adequate for expressing true design objectives. Similar methods exist, such as that of Waltz [40], that prioritize the objectives. The optimization proceeds with reference to these priorities and allowable bounds of acceptance. The difficulty here is in expressing such information at early stages of the optimization cycle.

In order for the designers' true preferences to be put into a mathematical description, the designers must express a full table of their preferences and satisfaction levels for a range of objective value combinations. A procedure must then be realized that is able to find a solution with reference to this. Such methods have been derived for discrete functions using the branches of statistics known as decision theory and game theory (for a basic introduction, see [26]). Implementation for continuous functions requires suitable discretization strategies and complex solution methods. Since it is rare for the designer to know such detailed information, this method is deemed impractical for most practical design problems. It is, however, seen as a possible area for further research.

What is required is a formulation that is simple to express, retains the designers' preferences, and is numerically tractable.

Goal Attainment Method

The method described here is the goal attainment method of Gembicki [18]. This involves expressing a set of design goals, $F^* = \{F_1^*, F_2^*, \dots, F_m^*\}$, which is associated with a set of objectives, $F(x) = \{F_1(x), F_2(x), \dots, F_m(x)\}$. The problem formulation allows the objectives to be under- or overachieved, enabling the designer to be relatively imprecise about initial design goals. The relative degree of under- or overachievement of the goals is controlled by a vector of weighting coefficients, $w = \{w_1, w_2, \dots, w_m\}$, and is expressed as a standard optimization problem using the following formulation.

$$\begin{array}{ll} \text{minimize} & \gamma \\ \gamma \in \mathfrak{R}, \ x \in \Omega \end{array} \tag{3-50}$$

such that $F_i(x) - w_i \gamma \leq F_i^*$ i = 1, ..., m

The term $w_i \gamma$ introduces an element of *slackness* into the problem, which otherwise imposes that the goals be rigidly met. The weighting vector, w, enables the designer to express a measure of the relative tradeoffs between the objectives. For instance, setting the weighting vector w equal to the initial goals indicates that the same percentage under- or overattainment of the goals, F^* , is achieved. You can incorporate hard constraints into the design by setting a particular weighting factor to zero (i.e., $w_i = 0$). The goal attainment method provides a convenient intuitive interpretation of the design problem, which is solvable using standard optimization procedures. Illustrative examples of the use of the goal attainment method in control system design can be found in Fleming ([12] and [13]).

The goal attainment method is represented geometrically in the figure below in two dimensions.

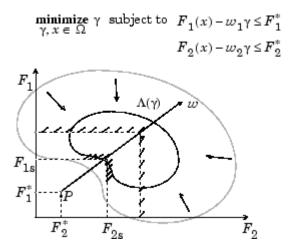


Figure 3-12: Geometrical Representation of the Goal Attainment Method

Specification of the goals, $[F_1^*, F_2^*]$, defines the goal point, *P*. The weighting vector defines the direction of search from *P* to the feasible function space, $\Lambda(\gamma)$. During the optimization γ is varied, which changes the size of the feasible region. The constraint boundaries converge to the unique solution point F_{1s}, F_{2s} .

Algorithm Improvements for the Goal Attainment Method

The goal attainment method has the advantage that it can be posed as a nonlinear programming problem. Characteristics of the problem can also be exploited in a nonlinear programming algorithm. In sequential quadratic programming (SQP), the choice of merit function for the line search is not easy because, in many cases, it is difficult to "define" the relative importance between improving the objective function and reducing constraint violations. This has resulted in a number of different schemes for constructing the merit function (see, for example, Schittkowski [38]). In goal attainment programming there might be a more appropriate merit function, which you can achieve by posing Equation 3-50 as the minimax problem

$$\begin{array}{l} \underset{x \in \mathfrak{N}^{n}}{\text{minimize}} & \underset{i}{\max} \quad \{\Lambda_{i}\} \\ \\ \underset{\text{where}}{\text{where}} \Lambda_{i} = \frac{F_{i}(x) - F_{i}^{*}}{\omega_{i}} \qquad i = 1, \dots, m \end{array}$$

$$(3-51)$$

Following the argument of Brayton et. al. [2] for minimax optimization using SQP, using the merit function of Equation 3-41 for the goal attainment problem of Equation 3-51 gives

$$\psi(x, \gamma) = \gamma + \sum_{i=1}^{m} r_i \cdot \max \{0, F_i(x) - w_i \gamma - F_i^*\}$$
(3-52)

When the merit function of Equation 3-52 is used as the basis of a line search procedure, then, although $\Psi(x, \gamma)$ might decrease for a step in a given search direction, the function max Λ_i might paradoxically increase. This is accepting a degradation in the worst case objective. Since the worst case objective is responsible for the value of the objective function γ , this is accepting a step that ultimately increases the objective function to be minimized. Conversely, $\Psi(x, \gamma)$ might increase when max Λ_i decreases, implying a rejection of a step that improves the worst case objective.

Following the lines of Brayton et. al. [2], a solution is therefore to set $\psi(x)$ equal to the worst case objective, i.e.,

$$\Psi(x) = \max_{i} \Lambda_{i}$$
(3-53)

A problem in the goal attainment method is that it is common to use a weighting coefficient equal to 0 to incorporate hard constraints. The merit function of Equation 3-53 then becomes infinite for arbitrary violations of the constraints.

To overcome this problem while still retaining the features of Equation 3-53, the merit function is combined with that of Equation 3-42, giving the following:

$$\Psi(x) = \sum_{i=1}^{m} \begin{cases} r_i \cdot \max \{0, F_i(x) - w_i \gamma - F_i^*\} & \text{if } w_i = 0 \\ \max_i \Lambda_i, i = 1, ..., m & \text{otherwise} \end{cases}$$
(3-54)

Another feature that can be exploited in SQP is the objective function \mathcal{V} . From the KT equations it can be shown that the approximation to the Hessian of the Lagrangian, H, should have zeros in the rows and columns associated with the variable \mathcal{V} . However, this property does not appear if H is initialized as the identity matrix. H is therefore initialized and maintained to have zeros in the rows and columns associated with \mathcal{V} .

These changes make the Hessian, H, indefinite. Therefore H is set to have zeros in the rows and columns associated with \mathbb{Y} , except for the diagonal element, which is set to a small positive number (e.g., 1e-10). This allows use of the fast converging positive definite QP method described in "Quadratic Programming Solution" on page 3-34.

The preceding modifications have been implemented in fgoalattain and have been found to make the method more robust. However, because of the rapid convergence of the SQP method, the requirement that the merit function strictly decrease sometimes requires more function evaluations than an implementation of SQP using the merit function of Equation 3-41.

Selected Bibliography

[1] Biggs, M.C., "Constrained Minimization Using Recursive Quadratic Programming," *Towards Global Optimization* (L.C.W. Dixon and G.P. Szergo, eds.), North-Holland, pp 341-349, 1975.

[2] Brayton, R.K., S.W. Director, G.D. Hachtel, and L. Vidigal, "A New Algorithm for Statistical Circuit Design Based on Quasi-Newton Methods and Function Splitting," *IEEE Transactions on Circuits and Systems*, Vol. CAS-26, pp 784-794, Sept. 1979.

[3] Broyden, C.G., "The Convergence of a Class of Double-rank Minimization Algorithms,"; J. Inst. Maths. Applics., Vol. 6, pp 76-90, 1970.

[4] Censor, Y., "Pareto Optimality in Multiobjective Problems," *Appl. Math. Optimiz.*, Vol. 4, pp 41-59, 1977.

[5] Conn, N.R., N.I.M. Gould, and Ph.L. Toint, *Trust-Region Methods*, MPS/SIAM Series on Optimization, SIAM and MPS, 2000.

 [6] Da Cunha, N.O. and E. Polak, "Constrained Minimization Under Vector-valued Criteria in Finite Dimensional Spaces," J. Math. Anal. Appl., Vol. 19, pp 103-124, 1967.

[7] Dantzig, G., *Linear Programming and Extensions*, Princeton University Press, Princeton, 1963.

[8] Dantzig, G., A. Orden, and P. Wolfe, "Generalized Simplex Method for Minimizing a Linear from Under Linear Inequality Constraints," *Pacific J. Math.* Vol. 5, pp 183-195.

[9] Davidon, W.C., "Variable Metric Method for Minimization," A.E.C. Research and Development Report, ANL-5990, 1959.

[10] Dennis, J.E., Jr., "Nonlinear least-squares," *State of the Art in Numerical Analysis* ed. D. Jacobs, Academic Press, pp 269-312, 1977.

[11] Dennis, J.E., Jr. and R.B. Schnabel, *Numerical Methods for Unconstrained Optimization and Nonlinear Equations*, Prentice-Hall Series in Computational Mathematics, Prentice-Hall, 1983. [12] Fleming, P.J., "Application of Multiobjective Optimization to Compensator Design for SISO Control Systems," *Electronics Letters*, Vol. 22, No. 5, pp 258-259, 1986.

[13] Fleming, P.J., "Computer-Aided Control System Design of Regulators using a Multiobjective Optimization Approach," *Proc. IFAC Control Applications of Nonlinear Prog. and Optim.*, Capri, Italy, pp 47-52, 1985.

[14] Fletcher, R., "A New Approach to Variable Metric Algorithms," *Computer Journal*, Vol. 13, pp 317-322, 1970.

[15] Fletcher, R., "Practical Methods of Optimization," John Wiley and Sons, 1987.

[16] Fletcher, R. and M.J.D. Powell, "A Rapidly Convergent Descent Method for Minimization," *Computer Journal*, Vol. 6, pp 163-168, 1963.

[17] Forsythe, G.F., M.A. Malcolm, and C.B. Moler, *Computer Methods for Mathematical Computations*, Prentice Hall, 1976.

[18] Gembicki, F.W., "Vector Optimization for Control with Performance and Parameter Sensitivity Indices," Ph.D. Thesis, Case Western Reserve Univ., Cleveland, Ohio, 1974.

[19] Gill, P.E., W. Murray, M.A. Saunders, and M.H. Wright, "Procedures for Optimization Problems with a Mixture of Bounds and General Linear Constraints," *ACM Trans. Math. Software*, Vol. 10, pp 282-298, 1984.

[20] Gill, P.E., W. Murray, and M.H. Wright, *Numerical Linear Algebra and Optimization*, Vol. 1, Addison Wesley, 1991.

[21] Gill, P.E., W. Murray, and M.H.Wright, *Practical Optimization*, London, Academic Press, 1981.

[22] Goldfarb, D., "A Family of Variable Metric Updates Derived by Variational Means," *Mathematics of Computing*, Vol. 24, pp 23-26, 1970.

[23] Grace, A.C.W., "Computer-Aided Control System Design Using Optimization Techniques," Ph.D. Thesis, University of Wales, Bangor, Gwynedd, UK, 1989. [24] Han, S.P., "A Globally Convergent Method for Nonlinear Programming," J. Optimization Theory and Applications, Vol. 22, p. 297, 1977.

[25] Hock, W. and K. Schittkowski, "A Comparative Performance Evaluation of 27 Nonlinear Programming Codes," *Computing*, Vol. 30, p. 335, 1983.

[26] Hollingdale, S.H., Methods of Operational Analysis in Newer Uses of Mathematics (James Lighthill, ed.), Penguin Books, 1978.

[27] Levenberg, K., "A Method for the Solution of Certain Problems in Least Squares," *Quart. Appl. Math.* Vol. 2, pp 164-168, 1944.

[28] Madsen, K. and H. Schjaer-Jacobsen, "Algorithms for Worst Case Tolerance Optimization," *IEEE Transactions of Circuits and Systems*, Vol. CAS-26, Sept. 1979.

[29] Marquardt, D., "An Algorithm for Least-Squares Estimation of Nonlinear Parameters," *SIAM J. Appl. Math.* Vol. 11, pp 431-441, 1963.

[30] Moré, J.J., "The Levenberg-Marquardt Algorithm: Implementation and Theory," *Numerical Analysis*, ed. G. A. Watson, Lecture Notes in Mathematics 630, Springer Verlag, pp 105-116, 1977.

[31] NAG Fortran Library Manual, Mark 12, Vol. 4, E04UAF, p. 16.

[32] Nelder, J.A. and R. Mead, "A Simplex Method for Function Minimization," *Computer J.*, Vol.7, pp 308-313, 1965.

[33] Nocedal, J. and S.J. Wright, *Numerical Optimization*, Springer Series in Operations Research, Springer Verlag, 1999.

[34] Powell, M.J.D., "The Convergence of Variable Metric Methods for Nonlinearly Constrained Optimization Calculations," *Nonlinear Programming* 3, (O.L. Mangasarian, R.R. Meyer and S.M. Robinson, eds.), Academic Press, 1978.

[35] Powell, M.J.D., "A Fast Algorithm for Nonlinearly Constrained Optimization Calculations," *Numerical Analysis*, G.A.Watson ed., Lecture Notes in Mathematics, Springer Verlag, Vol. 630, 1978. [36] Powell, M.J.D., "A Fortran Subroutine for Solving Systems of Nonlinear Algebraic Equations," *Numerical Methods for Nonlinear Algebraic Equations*, (P. Rabinowitz, ed.), Ch.7, 1970.

[37] Powell, M.J.D., "Variable Metric Methods for Constrained Optimization," *Mathematical Programming: The State of the Art*, (A. Bachem, M. Grotschel and B. Korte, eds.) Springer Verlag, pp 288-311, 1983.

[38] Schittkowski, K., "NLQPL: A FORTRAN-Subroutine Solving Constrained Nonlinear Programming Problems," *Annals of Operations Research*, Vol. 5, pp 485-500, 1985.

[39] Shanno, D.F., "Conditioning of Quasi-Newton Methods for Function Minimization," *Mathematics of Computing*, Vol. 24, pp 647-656, 1970.

[40] Waltz, F.M., "An Engineering Approach: Hierarchical Optimization Criteria," *IEEE Trans.*, Vol. AC-12, pp 179-180, April, 1967.

[41] Zadeh, L.A., "Optimality and Nonscalar-valued Performance Criteria," *IEEE Trans. Automat. Contr.*, Vol. AC-8, p. 1, 1963.

Large-Scale Algorithms

Large-Scale Algorithms describes the methods used in Optimization Toolbox to solve large-scale optimization problems.

Trust-Region Methods for Nonlinear Minimization (p. 4-3)	Introduces trust regions and describes their use for unconstrained nonlinear minimization.
Demos of Large-Scale Methods (p. 4-6)	Functions that demonstrate large-scale methods.
Preconditioned Conjugate Gradients (p. 4-7)	Presents an algorithm that uses Preconditioned Conjugate Gradients (PCG) for solving large symmetric positive definite systems of linear equations.
Linearly Constrained Problems (p. 4-9)	Discusses the solution of linear equality constrained and box constrained minimization problems.
Nonlinear Least-Squares (p. 4-12)	Describes the solution of nonlinear least-squares problems.
Quadratic Programming (p. 4-13)	Describes the solution of minimization problems with quadratic objective functions.
Linear Least-Squares (p. 4-14)	Describes the solution of linear least-squares problems.

Large-Scale Linear Programming (p. 4-15)	Describes the use of LIPSOL (Linear Interior Point Solver) for the solution of large-scale linear programming problems.
Selected Bibliography (p. 4-20)	Lists published materials that support concepts implemented in the large-scale algorithms.

Trust-Region Methods for Nonlinear Minimization

Many of the methods used in Optimization Toolbox are based on trust regions, a simple yet powerful concept in optimization.

To understand the trust-region approach to optimization, consider the unconstrained minimization problem, minimize f(x), where the function takes vector arguments and returns scalars. Suppose you are at a point x in *n*-space and you want to improve, i.e., move to a point with a lower function value. The basic idea is to approximate f with a simpler function q, which reasonably reflects the behavior of function f in a neighborhood N around the point x. This neighborhood is the *trust region*. A trial step s is computed by minimizing (or approximately minimizing) over N. This is the trust-region subproblem,

$$\min_{s} \{q(s) \mid s \in N\}$$
(4-1)

The current point is updated to be x + sif f(x + s) < f(x); otherwise, the current point remains unchanged and N, the region of trust, is shrunk and the trial step computation is repeated.

The key questions in defining a specific trust-region approach to minimizing f(x) are how to choose and compute the approximation q (defined at the current point x), how to choose and modify the trust region N, and how accurately to solve the trust-region subproblem. This section focuses on the unconstrained problem. Later sections discuss additional complications due to the presence of constraints on the variables.

In the standard trust-region method ([8]), the quadratic approximation q is defined by the first two terms of the Taylor approximation to f at x; the neighborhood N is usually spherical or ellipsoidal in shape. Mathematically the trust-region subproblem is typically stated

min
$$\left\{\frac{1}{2}s^T Hs + s^T g \text{ such that } \|Ds\| \le \Delta\right\}$$
 (4-2)

where g is the gradient of f at the current point x, H is the Hessian matrix (the symmetric matrix of second derivatives), D is a diagonal scaling matrix, Δ is a positive scalar, and ||. || is the 2-norm. Good algorithms exist for solving

Equation 4-2 (see [8]); such algorithms typically involve the computation of a full eigensystem and a Newton process applied to the secular equation

$$\frac{1}{\Delta} - \frac{1}{\|s\|} = 0$$

Such algorithms provide an accurate solution to Equation 4-2. However, they require time proportional to several factorizations of H. Therefore, for large-scale problems a different approach is needed. Several approximation and heuristic strategies, based on Equation 4-2, have been proposed in the literature ([2] and [10]). The approximation approach followed in Optimization Toolbox is to restrict the trust-region subproblem to a two-dimensional subspace S ([1] and [2]). Once the subspace S has been computed, the work to solve Equation 4-2 is trivial even if full eigenvalue/eigenvector information is needed (since in the subspace, the problem is only two-dimensional). The dominant work has now shifted to the determination of the subspace.

The two-dimensional subspace S is determined with the aid of a preconditioned conjugate gradient process described below. The toolbox assigns $S = \langle s_1, s_2 \rangle$, where s_1 is in the direction of the gradient g, and s_2 is either an approximate Newton direction, i.e., a solution to

$$H \cdot s_2 = -g \tag{4-3}$$

or a direction of negative curvature,

$$s_2^T \cdot H \cdot s_2 < 0 \tag{4-4}$$

The philosophy behind this choice of S is to force global convergence (via the steepest descent direction or negative curvature direction) and achieve fast local convergence (via the Newton step, when it exists).

A framework for Optimization Toolbox approach to unconstrained minimization using trust-region ideas is now easy to describe:

1 Formulate the two-dimensional trust-region subproblem.

2 Solve Equation 4-2 to determine the trial step s.

3 If $f((x+s) \le f(x))$, then x = x + s.

4 Adjust ∆.

These four steps are repeated until convergence. The trust-region dimension Δ is adjusted according to standard rules. In particular, it is decreased if the trial step is not accepted, i.e., $f(x+s) \ge f(x)$. See [6] and [9] for a discussion of this aspect.

Optimization Toolbox treats a few important special cases of f with specialized functions: nonlinear least-squares, quadratic functions, and linear least-squares. However, the underlying algorithmic ideas are the same as for the general case. These special cases are discussed in later sections.

Demos of Large-Scale Methods

From the MATLAB Help browser or the MathWorks Web site documentation, you can click the demo name to display the demo.

circustent	Quadratic programming to find the shape of a circus tent
molecule	Molecule conformation solution using unconstrained nonlinear minimization
optdeblur	Image deblurring using bounded linear least squares

Preconditioned Conjugate Gradients

A popular way to solve large symmetric positive definite systems of linear equations Hp = -g is the method of Preconditioned Conjugate Gradients (PCG). This iterative approach requires the ability to calculate matrix-vector products of the form $H \cdot v$ where v is an arbitrary vector. The symmetric positive definite matrix M is a *preconditioner* for H. That is, $M = C^2$ where $C^{-1}HC^{-1}$ is a well-conditioned matrix or a matrix with clustered eigenvalues.

Algorithm

Optimization Toolbox uses this PCG algorithm, which it refers to as Algorithm PCG.

```
% Initializations
r = -q; p = zeros(n,1);
% Precondition
z = M \setminus r; inner1 = r'*z; inner2 = 0; d = z;
% Conjugate gradient iteration
for k = 1:kmax
   if k > 1
       beta = inner1/inner2;
       d = z + beta*d;
   end
   w = H^*d; denom = d'*w;
   if denom <= 0
       p = d/norm(d); % Direction of negative/zero curvature
       break % Exit if zero/negative curvature detected
   else
       alpha = inner1/denom;
       p = p + alpha*d;
       r = r - alpha*w;
   end
   z = M \setminus r;
   if norm(z) <= tol % Exit if Hp=-g solved within tolerance
       break
   end
   inner2 = inner1;
   inner1 = r'*z;
end
```

In a minimization context, you can assume that the Hessian matrix H is symmetric. However, H is guaranteed to be positive definite only in the neighborhood of a strong minimizer. Algorithm PCG exits when a direction of negative (or zero) curvature is encountered, i.e., $d^T H d \leq 0$. The PCG output direction, p, is either a direction of negative curvature or an approximate (tol controls how approximate) solution to the Newton system Hp = -g. In either case P is used to help define the two-dimensional subspace used in the trust-region approach discussed in "Trust-Region Methods for Nonlinear Minimization" on page 4-3.

Linearly Constrained Problems

Linear constraints complicate the situation described for unconstrained minimization. However, the underlying ideas described previously can be carried through in a clean and efficient way. The large-scale methods in Optimization Toolbox generate strictly feasible iterates.

- "Linear Equality Constraints" on page 4-9
- "Box Constraints" on page 4-10

Linear Equality Constraints

The general linear equality constrained minimization problem can be written

 $\min \{f(x) \text{ such that } Ax = b\}$ (4-5)

where A is an m-by-n matrix $(m \le n)$. Optimization Toolbox preprocesses A to remove strict linear dependencies using a technique based on the LU-factorization of A^T [6]. Here A is assumed to be of rank m.

The method used to solve Equation 4-5 differs from the unconstrained approach in two significant ways. First, an initial feasible point x_0 is computed, using a sparse least-squares step, so that $Ax_0 = b$. Second, Algorithm PCG is replaced with Reduced Preconditioned Conjugate Gradients (RPCG), see [6], in order to compute an approximate reduced Newton step (or a direction of negative curvature in the null space of A). The key linear algebra step involves solving systems of the form

$$\begin{bmatrix} C & \tilde{A}^T \\ \tilde{A} & 0 \end{bmatrix} \begin{bmatrix} s \\ t \end{bmatrix} = \begin{bmatrix} r \\ 0 \end{bmatrix}$$
(4-6)

where A approximates A (small nonzeros of A are set to zero provided rank is not lost) and C is a sparse symmetric positive-definite approximation to H, i.e., C = H. See [6] for more details.

Box Constraints

The box constrained problem is of the form

$$\min \{f(x) \text{ such that } l \le x \le u\}$$
(4-7)

where l is a vector of lower bounds, and u is a vector of upper bounds. Some (or all) of the components of l can be equal to $-\infty$ and some (or all) of the components of u can be equal to ∞ . The method generates a sequence of strictly feasible points. Two techniques are used to maintain feasibility while achieving robust convergence behavior. First, a scaled modified Newton step replaces the unconstrained Newton step (to define the two-dimensional subspace S). Second, reflections are used to increase the stepsize.

The scaled modified Newton step arises from examining the Kuhn-Tucker necessary conditions for Equation 4-7,

$$(D(x))^{-2}g = 0 (4-8)$$

where

$$D(x) = \operatorname{diag}\left(\left|v_k\right|^{-\frac{1}{2}}\right)$$

and the vector v(x) is defined below, for each $1 \le i \le n$:

- If g_i < 0 and u_i < ∞ then v_i = x_i-u_i
- If g_i ≥ 0 and l_i > -∞ then v_i = x_i l_i
- If $g_i < 0$ and $u_i = \infty$ then $v_i = -1$
- If $g_i \ge 0$ and $l_i = -\infty$ then $v_i = 1$

The nonlinear system Equation 4-8 is not differentiable everywhere. Nondifferentiability occurs when $v_i = 0$. You can avoid such points by maintaining strict feasibility, i.e., restricting l < x < u.

The scaled modified Newton step s_k for the nonlinear system of equations given by Equation 4-8 is defined as the solution to the linear system

$$\hat{M}Ds^N = -\hat{g} \tag{4-9}$$

at the *k*th iteration, where

$$\hat{g} = D^{-1}g = \text{diag}\left(|v|^{\frac{1}{2}}\right)g$$
 (4-10)

and

$$\hat{M} = D^{-1} H D^{-1} + \text{diag}(g) J^{v}$$
(4-11)

Here J^v plays the role of the Jacobian of |v|. Each diagonal component of the diagonal matrix J^v equals 0, -1, or 1. If all the components of l and u are finite, $J^v = \text{diag}(\text{sign}(g))$. At a point where $g_i = 0$, v_i might not be differentiable. $J_{ii}^v = 0$ is defined at such a point. Nondifferentiability of this type is not a cause for concern because, for such a component, it is not significant which value v_i takes. Further, $|v_i|$ will still be discontinuous at this point, but the function $|v_i| \cdot g_i$ is continuous.

Second, reflections are used to increase the stepsize. A (single) reflection step is defined as follows. Given a step p that intersects a bound constraint, consider the first bound constraint crossed by p; assume it is the *i*th bound constraint (either the *i*th upper or *i*th lower bound). Then the reflection step $p^{R} = p$ except in the *i*th component, where $p_{i}^{R} = -p_{i}$.

Nonlinear Least-Squares

An important special case for f(x) is the nonlinear least-squares problem

$$f(x) = \frac{1}{2} \sum_{i} f_{i}^{2}(x) = \frac{1}{2} \|F(x)\|_{2}^{2}$$
(4-12)

where F(x) is a vector-valued function with component *i* of F(x) equal to $f_i(x)$. The basic method used to solve this problem is the same as in the general case described in "Trust-Region Methods for Nonlinear Minimization" on page 4-3. However, the structure of the nonlinear least-squares problem is exploited to enhance efficiency. In particular, an approximate Gauss-Newton direction, i.e., a solution *s* to

$$\min \|J_s + F\|_2^2 \tag{4-13}$$

(where *J* is the Jacobian of F(x)) is used to help define the two-dimensional subspace *S*. Second derivatives of the component function $f_i(x)$ are not used.

In each iteration the method of preconditioned conjugate gradients is used to approximately solve the normal equations, i.e.,

$$J^T Js = -J^T F$$

although the normal equations are not explicitly formed.

Quadratic Programming

In this case the function f(x) is the quadratic equation

$$q(x) = \frac{1}{2}x^T H x + f^T x$$

The subspace trust-region method is used to determine a search direction. However, instead of restricting the step to (possibly) one reflection step, as in the nonlinear minimization case, a piecewise reflective line search is conducted at each iteration. See [5] for details of the line search.

Linear Least-Squares

In this case the function f(x) to be solved is

$$f(x) = \frac{1}{2} \left\| Cx + d \right\|_2^2$$

The algorithm generates strictly feasible iterates converging, in the limit, to a local solution. Each iteration involves the approximate solution of a large linear system (of order n, where n is the length of x). The iteration matrices have the structure of the matrix C. In particular, the method of preconditioned conjugate gradients is used to approximately solve the normal equations, i.e.,

$$C^T C x = -C^T d$$

although the normal equations are not explicitly formed.

The subspace trust-region method is used to determine a search direction. However, instead of restricting the step to (possibly) one reflection step, as in the nonlinear minimization case, a piecewise reflective line search is conducted at each iteration, as in the quadratic case. See [5] for details of the line search. Ultimately, the linear systems represent a Newton approach capturing the first-order optimality conditions at the solution, resulting in strong local convergence rates.

Large-Scale Linear Programming

- "Introduction" on page 4-15
- "Main Algorithm" on page 4-15
- "Preprocessing" on page 4-18

Introduction

Linear programming is defined as

min
$$f^{T}x$$
 such that $\begin{pmatrix} Aeq \cdot x = beq \\ Aineq \cdot x \le bineq \\ l \le x \le u \end{pmatrix}$ (4-14)

The large-scale method is based on LIPSOL ([11]), which is a variant of Mehrotra's predictor-corrector algorithm ([7]), a primal-dual interior-point method.

Main Algorithm

The algorithm begins by applying a series of preprocessing steps (see "Preprocessing" on page 4-18). After preprocessing, the problem has the form

min
$$f^T x$$
 such that $\begin{pmatrix} A \cdot x = b \\ 0 \le x \le u \end{pmatrix}$ (4-15)

The upper bounds constraints are implicitly included in the constraint matrix A. With the addition of primal slack variables *s*, Equation 4-15 becomes

min
$$f^T x$$
 such that
$$\begin{pmatrix} A \cdot x = b \\ x + s = u \\ x \ge 0, s \ge 0 \end{pmatrix}$$

which is referred to as the *primal* problem: *x* consists of the primal variables and *s* consists of the primal slack variables. The *dual* problem is

max
$$b^T y - u^T w$$
 such that $A^T \cdot y - w + z = f$
 $z \ge 0, w \ge 0$ (4-17)

where y and w consist of the dual variables and z consists of the dual slacks. The optimality conditions for this linear program, i.e., the primal Equation 4-16 and the dual Equation 4-17, are

$$F(x, y, z, s, w) = \begin{pmatrix} A \cdot x - b \\ x + s - u \\ A^T \cdot y - w + z - f \\ x_i z_i \\ s_i w_i \end{pmatrix} = 0$$

$$x \ge 0, \ z \ge 0, \ s \ge 0, \ w \ge 0$$
(4-18)

where $x_i z_i$ and $s_i w_i$ denote component-wise multiplication.

The quadratic equations $x_i z_i = 0$ and $s_i w_i = 0$ are called the *complementarity* conditions for the linear program; the other (linear) equations are called the *feasibility* conditions. The quantity

$$x^{T}z + s^{T}w$$

is the *duality gap*, which measures the residual of the complementarity portion of F when $(x, z, s, w) \ge 0$.

The algorithm is a *primal-dual algorithm*, meaning that both the primal and the dual programs are solved simultaneously. It can be considered a Newton-like method, applied to the linear-quadratic system F(x, y, z, s, w) = 0 in Equation 4-18, while at the same time keeping the iterates x, z, w, and s positive, thus the name interior-point method. (The iterates are in the strictly interior region represented by the inequality constraints in Equation 4-16.)

The algorithm is a variant of the predictor-corrector algorithm proposed by Mehrotra. Consider an iterate v = [x; y; z; s; w], where [x; z; s; w] > 0. First compute the so-called *prediction* direction

$$\Delta v_p = -(F^T(v))^{-1}F(v)$$

which is the Newton direction; then the so-called corrector direction

$$\Delta v_{c} = -(F^{T}(v))^{-1}(F(v + \Delta v_{p})) - \mu \hat{e}$$

where $\mu > 0$ is called the *centering* parameter and must be chosen carefully. \hat{e} is a zero-one vector with the ones corresponding to the quadratic equations in F(v), i.e., the perturbations are only applied to the complementarity conditions, which are all quadratic, but not to the feasibility conditions, which are all linear. The two directions are combined with a step length parameter $\alpha > 0$ and update v to obtain the new iterate v^+

$$v^+ = v + \alpha (\Delta v_p + \Delta v_c)$$

where the step length parameter **a** is chosen so that

$$v^+ = [x^+; y^+; z^+; s^+; w^+]$$

satisfies

$$[x^+; z^+; s^+; w^+] > 0$$

In solving for the preceding steps, the algorithm computes a (sparse) direct factorization on a modification of the Cholesky factors of $A \cdot A^T$. If A has dense columns, it instead uses the Sherman-Morrison formula, and if that solution is not adequate (the residual is too large), it uses preconditioned conjugate gradients to find a solution.

The algorithm then repeats these steps until the iterates converge. The main stopping criteria is a standard one

$$\frac{\|r_b\|}{\max(1,\|b\|)} + \frac{|r_f|}{\max(1,\|f\|)} + \frac{\|r_u\|}{\max(1,\|u\|)} + \frac{|f^Tx - b^Ty + u^Tw|}{\max(1,|f^Tx|,|b^Ty - u^Tw|)} \le tol$$

where

$$\begin{split} r_b &= Ax - b \\ r_f &= A^T y - w + z - f \\ r_u &= x + s - u \end{split}$$

are the primal residual, dual residual, and upper-bound feasibility respectively, and

$$f^T x - b^T y + u^T w$$

is the difference between the primal and dual objective values, and *tol* is some tolerance. The sum in the stopping criteria measures the total relative errors in the optimality conditions in Equation 4-18.

Preprocessing

A number of preprocessing steps occur before the actual iterative algorithm begins. The resulting transformed problem is one where

- All variables are bounded below by zero.
- All constraints are equalities.
- Fixed variables, those with equal upper and lower bounds, are removed.
- Rows of all zeros in the constraint matrix are removed.
- The constraint matrix has full structural rank.
- Columns of all zeros in the constraint matrix are removed.
- When a significant number of singleton rows exist in the constraint matrix, the associated variables are solved for and the rows removed.

While these preprocessing steps can do much to speed up the iterative part of the algorithm, if the Lagrange multipliers are required, the preprocessing steps must be undone since the multipliers calculated during the algorithm are for the transformed problem, and not the original. Thus, if the multipliers are *not* requested, this transformation back is not computed, and might save some time computationally.

Selected Bibliography

[1] Branch, M.A., T.F. Coleman, and Y. Li, "A Subspace, Interior, and Conjugate Gradient Method for Large-Scale Bound-Constrained Minimization Problems," *SIAM Journal on Scientific Computing*, Vol. 21, Number 1, pp 1-23, 1999.

[2] Byrd, R.H., R.B. Schnabel, and G.A. Shultz, "Approximate Solution of the Trust Region Problem by Minimization over Two-Dimensional Subspaces," *Mathematical Programming*, Vol. 40, pp 247-263, 1988.

[3] Coleman, T.F. and Y. Li, "On the Convergence of Reflective Newton Methods for Large-Scale Nonlinear Minimization Subject to Bounds," *Mathematical Programming*, Vol. 67, Number 2, pp 189-224, 1994.

[4] Coleman, T.F. and Y. Li, "An Interior, Trust Region Approach for Nonlinear Minimization Subject to Bounds," *SIAM Journal on Optimization*, Vol. 6, pp 418-445, 1996.

[5] Coleman, T.F. and Y. Li, "A Reflective Newton Method for Minimizing a Quadratic Function Subject to Bounds on some of the Variables," *SIAM Journal on Optimization*, Vol. 6, Number 4, pp 1040-1058, 1996.

[6] Coleman, T.F. and A. Verma, "A Preconditioned Conjugate Gradient Approach to Linear Equality Constrained Minimization," submitted to *Computational Optimization and Applications*.

[7] Mehrotra, S., "On the Implementation of a Primal-Dual Interior Point Method," *SIAM Journal on Optimization*, Vol. 2, pp 575-601, 1992.

[8] Moré, J.J. and D.C. Sorensen, "Computing a Trust Region Step," SIAM Journal on Scientific and Statistical Computing, Vol. 3, pp 553-572, 1983.

[9] Sorensen, D.C., "Minimization of a Large Scale Quadratic Function Subject to an Ellipsoidal Constraint," Department of Computational and Applied Mathematics, Rice University, Technical Report TR94-27, 1994.

[10] Steihaug, T., "The Conjugate Gradient Method and Trust Regions in Large Scale Optimization," *SIAM Journal on Numerical Analysis*, Vol. 20, pp 626-637, 1983.

[11] Zhang, Y., "Solving Large-Scale Linear Programs by Interior-Point Methods Under the MATLAB Environment," Department of Mathematics and Statistics, University of Maryland, Baltimore County, Baltimore, MD, Technical Report TR96-01, July, 1995.



Optimization Tool

Getting Started with the Optimization Tool (p. 5-2)	Understand the Optimization Tool—how to open the tool and steps for use
Selecting a Solver (p. 5-5)	Select a solver for your optimization problem
Defining the Problem (p. 5-7)	Set problem definition fields specific to the selected solver
Running a Problem in the Optimization Tool (p. 5-28)	Run the solver and view results
Specifying the Options (p. 5-30)	Set option values
Getting Help in the Optimization Tool (p. 5-42)	Access help within the Optimization Tool
Importing and Exporting Your Work (p. 5-43)	Start a new problem, import, export, and generate an M-file of your problem and options
Optimization Tool Examples (p. 5-47)	Examples using the Optimization Tool

Getting Started with the Optimization Tool

- "Introduction" on page 5-2
- "Opening the Optimization Tool" on page 5-2
- "Steps for Using the Optimization Tool" on page 5-4

Introduction

The Optimization Tool is a GUI for solving optimization problems. With the Optimization Tool, you select a solver from a list and set up your problem visually. If you are familiar with the optimization problem you want to solve, the Optimization Tool lets you select a solver, specify the optimization options, and run your problem. You can also import and export data from the MATLAB workspace, and generate M-files containing your configuration for the solver and options. Chapter 2, "Tutorial" provides information on how to use the toolbox functions and examples for solving different optimization problems.

Opening the Optimization Tool

To open the tool, type

optimtool

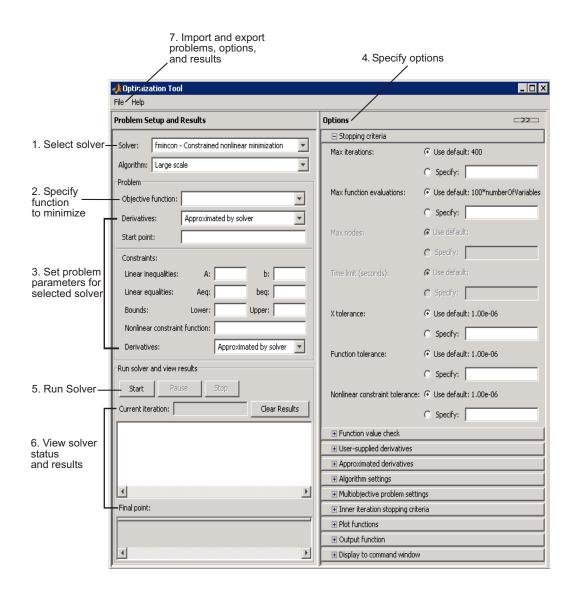
in the Command Window. This opens the Optimization Tool, as shown in the following figure.

📣 Optimization Tool			
File Help			
Problem Setup and Results	Options		Quick Reference <<
	🖃 Stopping criteria		
Solver: fmincon - Constrained nonlinear min	Max iterations:	💿 Use default: 400	fmincon Solver Find a minimum of a constrained
Problem		O Specify:	nonlinear multivariable function
Objective function:	Max function evaluations:	• Use default: 100*numberOfVariables	Click to expand the section below corresponding to your task.
Derivatives: Approximated by solver		O Specify:	Problem Setup
Start point:	Max nodes:	O Use default:	Solver and Algorithm
Constraints:		C Specify:	Function to Minimize
Linear inequalities: A: b:	Time limit (seconds):	C Use default:	▶ <u>Constraints</u>
Linear equalities: Aeq: beq: beq:		C Specify:	Run solver and view results
Bounds: Lower: Upper:	X tolerance:	⊙ Use default: 1.00e-06	Options
Nonlinear constraint function:		O Specify:	Stopping criteria
Derivatives: Approximate	Function tolerance:	💿 Use default: 1.00e-06	Function value check
-Run solver and view results		O Specify:	User-supplied derivatives
Start Pause Stop	Nonlinear constraint tolerance:	💿 Use default: 1.00e-06	Approximated derivatives
Current iteration: Clear Results		O Specify:	Algorithm settings
	Function value check		Inner iteration stopping criteria
	• User-supplied derivatives		Plot functions
	Approximated derivatives		Output function
	Algorithm settings		Display to command window
	• Multiobjective problem settin	ngs	More Information
	Inner iteration stopping crite	eria	Optimization Tool Chapter
Final point:	Plot functions		Function Equivalent
	Output function		
<u>◄</u>			

The reference page for the Optimization Tool provides variations for starting the optimtool function.

Steps for Using the Optimization Tool

This is a summary of the steps to set up your optimization problem and view results with the Optimization Tool.



Selecting a Solver

Select the solver that best describes the problem you want to optimize. The selection of solvers corresponds to the solver functions available in Optimization Toolbox.

fmincon - Constrained nonlinear minimization	ŕ
bintprog - Binary integer programming	•
fgoalattain - Multiobjective goal attainment	
fminbnd - Single-variable nonlinear minimization wit	
fmincon - Constrained nonlinear minimization	
fminimax - Minimax optimization	
fminsearch - Unconstrained nonlinear minimization	
fminunc - Unconstrained nonlinear minimization	
fseminf - Semi-infinite minimization	r

The following table lists the available solvers with a summary of the optimization problem each solves. It links to the corresponding function reference page. In addition to describing how to use the function in the Command Window, the reference pages contain more information about each solver, including the equation for the optimization problem solved and a description of the algorithm used for implementing the solver.

Solver	Description
bintprog	Solve a binary integer programming problem
fgoalattain	Solve a multiobjective goal attainment optimization problem
fminbnd	Find the minimum of a single-variable function on a fixed interval
fmincon (default)	Find a minimum of a constrained nonlinear multivariable function
fminimax	Find the minimum of the worst-case value of a set of multivariable functions
fminsearch	Find the minimum of an unconstrained nonlinear multivariable function using a derivative-free method

Solver	Description
fminunc	Find a minimum of an unconstrained nonlinear multivariable function
fseminf	Find the minimum of a semi-infinitely constrained nonlinear multivariable function
fsolve	Solve a system of nonlinear equations
fzero	Find a root (zero) of a nonlinear equation
linprog	Solve a linear programming problem
lsqcurvefit	Solve a nonlinear curve-fitting (data-fitting) problem in the least-squares sense
lsqlin	Solve a constrained linear least-squares problem
lsqnonlin	Solve a nonlinear least-squares problem
lsqnonneg	Find the minimum of a nonnegative least-squares problem
quadprog	Solve a quadratic programming problem

Defining the Problem

- "Introduction" on page 5-7
- "bintprog Problem Setup" on page 5-8
- "fgoalattain Problem Setup" on page 5-10
- "fminbnd Problem Setup" on page 5-11
- "fmincon Problem Setup" on page 5-12
- "fminimax Problem Setup" on page 5-14
- "fminsearch Problem Setup" on page 5-15
- "fminunc Problem Setup" on page 5-16
- "fseminf Problem Setup" on page 5-17
- "fsolve Problem Setup" on page 5-18
- "fzero Problem Setup" on page 5-19
- "linprog Problem Setup" on page 5-20
- "lsqcurvefit Problem Setup" on page 5-22
- "lsqlin Problem Setup" on page 5-23
- "lsqnonlin Problem Setup" on page 5-24
- "lsqnonneg Problem Setup" on page 5-25
- "quadprog Problem Setup" on page 5-26

Introduction

After selecting a solver, define the problem by specifying the function to minimize and other problem fields, such as the start point and constraints, that are specific to the solver selected. Select a solver from the following list for a description of the problem definition relevant to that solver.

Problem Setup

bintprog fgoalattain

Problem Setup (Continued)

fminbnd fmincon (default) fminimax fminsearch fminunc fseminf fsolve fzero linprog lsqcurvefit lsqlin lsqnonlin lsqnonneg quadprog

bintprog Problem Setup

Problem
f:
Constraints:
Linear inequalities: A: b:
Linear equalities: Aeq: beq:
Start point:
C Let algorithm choose point
O Specify point:

Function to Minimize

 ${\bf f}$ (required) is a vector containing the coefficients of the linear function you want to minimize.

Constraints

Linear inequalities of the form $A^*x \leq b$ are specified by the matrix **A** and the vector **b**.

Linear equalities of the form $Aeq^*x = beq$ are specified by the matrix **Aeq** and the vector **beq**.

Start Point

Start point is the initial point (vector) for the algorithm. You can select **Let algorithm choose point** or set your own start point. If the start point you set is not in the feasible region, the algorithm ignores the start point entered.

Function Equivalent

For the function that corresponds to this solver and more information on the problem definition, see the bintprog function.

ì	Problem					
	Objective function:					 -
	Derivatives:	, Approxima	ated by s	olver		-
	Start point:					_
	Goals:		We	eights:		_
	Constraints:					
	Linear inequalities:	A:			ь: Г	
	Linear equalities:	Aeq:		be	eq: [
	Bounds:	Lower:		Upp	er: [
	Nonlinear constrain	t function:				_

fgoalattain Problem Setup

Function to Minimize

Derivatives:

Objective function (required) is the function you want to minimize. Specify the function as a function handle of the form <code>@objfun</code>, where <code>objfun.m</code> is an M-file, or as an anonymous function. For a description of this M-file, see the "Input Arguments" on page 8-14 section of the function reference page.

Approximated by solver

Ŧ

Derivatives specifies if the gradient is supplied in the objective function or if it should be approximated by the solver.

Start point (required) is the initial point (vector) for the algorithm.

Goals (required) is a vector of values that the objective function attempts to attain.

Weights (required) is a weighting vector to control the relative underattainment or overattainment of the objectives.

Constraints

Linear inequalities of the form $A^*x \le b$ are specified by the matrix **A** and the vector **b**.

Linear equalities of the form $Aeq^*x = beq$ are specified by the matrix **Aeq** and the vector **beq**.

Bounds are lower and upper bounds on the variables, specified as vectors.

Nonlinear constraint function defines the nonlinear constraints. Specify the function as a function handle of the form @nonlcon, where nonlcon.m is an M-file, or as an anonymous function. For a description of this M-file, see the "Input Arguments" on page 8-14 section of the function reference page.

Derivatives specifies whether the derivatives are supplied in the nonlinear constraint function or if they should be approximated by the solver.

Function Equivalent

For the function that corresponds to this solver and more information on the problem definition, see the fgoalattain function.

fminbnd Problem Setup

Problem		
Objective function:		-
X1:	X2:	

Function to Minimize

Objective function (required) is the function you want to minimize. Specify the function as a function handle of the form <code>@objfun</code>, where <code>objfun.m</code> is an M-file, or as an anonymous function. For a description of this M-file, see the "Input Arguments" on page 8-29 section of the function reference page.

 $\mathbf{X1}$ (required) is the left endpoint of the interval over which the objective function is minimized.

 ${\bf X2}$ (required) is the right endpoint of the interval over which the objective function is minimized.

Function Equivalent

For the function that corresponds to this solver and more information on the problem definition, see the fminbnd function.

fmincon Problem Setup

Algorithm: Large sc	ale	T
Problem		·
Objective function:		•
Derivatives:	Approxima	ated by solver
Start point:		
Constraints:		
Linear inequalities:	A:	b:
Linear equalities:	Aeq:	beq:
Bounds:	Lower:	Upper:
Nonlinear constrain	t function:	
Derivatives:		Gradient supplied in nonli

Algorithm

Specify whether you want to use large or medium scale. For more information on the routines Optimization Toolbox uses for these choices, see "Medium- and Large-Scale Algorithms" on page 2-7.

Function to Minimize

Objective function (required) is the function you want to minimize. Specify the function as a function handle of the form <code>@objfun</code>, where <code>objfun.m</code> is an

M-file, or as an anonymous function. For a description of this M-file, see the "Input Arguments" on page 8-36 section of the function reference page.

Derivatives specifies if the gradient is supplied in the objective function or if it should be approximated by the solver. With the large-scale algorithm, this field specifies whether the gradient or both the Hessian and gradient are supplied by the user in the objective function. Note that the medium-scale algorithm is used when Approximated by solver is selected, even if large scale is selected. This is because the large-scale algorithm requires that you provide exact derivatives.

Start point (required) is the initial point (vector) for the algorithm.

Constraints

You must specify at least one constraint to run the solver.

Linear inequalities of the form $A^*x \le b$ are specified by the matrix **A** and the vector **b**.

Linear equalities of the form $Aeq^*x = beq$ are specified by the matrix **Aeq** and the vector **beq**.

Bounds are lower and upper bounds on the variables, specified as vectors.

Nonlinear constraint function defines the nonlinear constraints. Specify the function as a function handle of the form @nonlcon, where nonlcon.m is an M-file or as an anonymous function. For a description of this M-file, see the "Input Arguments" on page 8-36 section of the function reference page.

Derivatives specifies whether the derivatives are supplied in the nonlinear constraint function or if they should be approximated by the solver.

Function Equivalent

For the function that corresponds to this solver and more information on the problem definition, see the fmincon function.

fminimax Problem Setup

Problem				
Objective function:				•
Derivatives:	Approxima	ated by solv	/er	T
Start point:				
Constraints:				
Linear inequalities:	A:		ь:	
Linear equalities:	Aeq:		beq:	
Bounds:	Lower:		Upper:	
Nonlinear constrain	t function:			
Derivatives:		Approxima	ated by s	olver 🔻

Function to Minimize

Objective function (required) is the vector-valued function for which you want to find a minimax solution. Specify the function as a function handle of the form @objfun, where objfun.m is an M-file, or as an anonymous function. For a description of this M-file, see the "Input Arguments" on page 8-56 section of the function reference page.

Derivatives specifies if the gradient is supplied in the objective function or if it should be approximated by the solver.

Start point (required) is the initial point (vector) for the algorithm.

Constraints

Linear inequalities of the form $A^*x \leq b$ are specified by the matrix **A** and the vector **b**.

Linear equalities of the form $Aeq^*x = beq$ are specified by the matrix **Aeq** and the vector **beq**.

Bounds are lower and upper bounds on the variables, specified as vectors.

Nonlinear constraint function defines the nonlinear constraints. Specify the function as a function handle of the form @nonlcon, where nonlcon.m is an M-file or as an anonymous function. For a description of this M-file, see the "Input Arguments" on page 8-56 section of the function reference page.

Derivatives specifies whether the derivatives are supplied in the nonlinear constraint function or if they should be approximated by the solver.

Function Equivalent

For the function that corresponds to this solver and more information on the problem definition, see the fminimax function.

fminsearch Problem Setup

Problem	
Objective function:	_
Start point:	

Function to Minimize

Objective function (required) is the function you want to minimize. Specify the function as a function handle of the form <code>@objfun</code>, where <code>objfun.m</code> is an M-file, or as an anonymous function. For a description of this M-file, see the "Input Arguments" on page 8-69 section of the function reference page.

Start point (required) is the initial point (vector) for the algorithm.

Function Equivalent

For the function that corresponds to this solver and more information on the problem definition, see the fminsearch function.

fminunc Problem Setup

Algorithm:	Large scale	•
Problem		
Objective	function:	•
Derivative	es: Approximated by solver	•
Start point	t:	

Algorithm

Specify whether you want to use large or medium scale. For more information on the routines Optimization Toolbox uses for these choices, see "Medium- and Large-Scale Algorithms" on page 2-7.

Function to Minimize

Objective function (required) is the function you want to minimize. Specify the function as a function handle of the form <code>@objfun</code>, where <code>objfun.m</code> is an M-file, or as an anonymous function. For a description of this M-file, see the "Input Arguments" on page 8-76 section of the function reference page.

Derivatives specifies if the gradient is supplied in the objective function or if it should be approximated by the solver. With the large-scale algorithm, this field specifies whether the gradient or both the Hessian and gradient are supplied by the user in the objective function. Note that the medium-scale algorithm is used when Approximated by solver is selected, even if large scale is selected. This is because the large-scale algorithm requires that you provide exact derivatives.

Start point (required) is the initial point (vector) for the algorithm.

Function Equivalent

For the function that corresponds to this solver and more information on the problem definition, see the fminunc function.

Problem		
Objective function:	_	
Derivatives:	Approximated by solver	
Start point:		
Constraints:		
Number of semi-infinite constraints:		
Semi-infinite constraint function:		
Linear inequalities:	A: b:	
Linear equalities:	Aeq: beq:	
Bounds:	Lower: Upper:	

Function to Minimize

Objective function (required) is the function you want to attain the goals specified by varying *x*, given a start point and a weighting vector. Specify the function as a function handle of the form <code>@objfun</code>, where <code>objfun.m</code> is an M-file, or as an anonymous function. For a description of this M-file, see the "Input Arguments" on page 8-93 section of the function reference page.

Derivatives specifies if the gradient is supplied by the user in the objective function or if it should be approximated by the solver.

Start point (required) is the initial point (vector) for the algorithm.

Constraints

Number of semi-infinite constraints (required) specifies how many semi-infinite constraints are in the semi-infinite constraint function.

Semi-infinite constraint function (required) computes the vector of nonlinear inequality constraints *c* and a vector of nonlinear equality constraints, *ceq*, and *ntheta* semi-infinite constraints (vectors or matrices)

K1, *K2*, ..., *Kntheta* evaluated over an interval *S* at the point *x*. Specify the function as a function handle of the form @seminfcon, where seminfcon.m is an M-file, or as an anonymous function. For a description of this M-file, see the "Input Arguments" on page 8-93 section of the function reference page.

Linear inequalities of the form $A^*x \le b$ are specified by the matrix **A** and the vector **b**.

Linear equalities of the form $Aeq^*x = beq$ are specified by the matrix **Aeq** and the vector **beq**.

Bounds are lower and upper bounds on the variables, specified as vectors.

Function Equivalent

For the function that corresponds to this solver and more information on the problem definition, see the fseminf function.

fsolve Problem Setup

Algorithm:	Medium s	cale - dogleg	•
Problem			
Objective	function:		T
Derivative	s:	Approximated by solver	T
Start point	t:		

Algorithm

Specify whether you want to use large or medium-scale. Within medium scale there are three option choices: the trust-region dogleg, the Levenberg-Marquardt, or the Gauss-Newton algorithm. For more information on the routines Optimization Toolbox uses for these choices, see "Medium- and Large-Scale Algorithms" on page 2-7.

Linear System of Equations

Objective function (required) is the function describing a system of nonlinear equations you want to solve. Specify the function as a function handle of the form <code>@objfun</code>, where <code>objfun.m</code> is an M-file, or as an anonymous function. For a description of this M-file, see the "Input Arguments" on page 8-108 section of the function reference page.

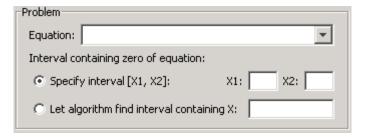
Derivatives specifies if the Jacobian is supplied in the objective function or if it should be approximated by the solver.

Start point (required) is the initial point (vector) for the algorithm.

Function Equivalent

For the function that corresponds to this solver and more information on the problem definition, see the fsolve function.

fzero Problem Setup



Function to Minimize

Equation (required) is the function whose zero is to be computed. Specify the function as a function handle of the form <code>@objfun</code>, where <code>objfun.m</code> is an M-file, or as an anonymous function. For a description of this M-file, see the "Input Arguments" on page 8-124 section of the function reference page.

Interval containing zero of equation has two options. You must either enter your own interval using the fields **X1** and **X2** or specify a point **X** to enable the algorithm to find an interval containing that point for you. To enter your own, select **Specify interval [X1, X2]** and enter the values for **X1** and **X2** for which the function differs in sign. When this is selected, the algorithm assumes the objective function values at **X1** and **X2**. An error occurs if this is not true. Alternatively, you can select **Let algorithm find interval containing X** and enter the scalar **X** value to have the algorithm attempt to find a zero of the objective function near **X**.

Function Equivalent

For the function that corresponds to this solver and more information on the problem definition, see the fzero function.

linprog Problem Setup

Algorithm: Large scale
Problem
f:
Constraints:
Linear inequalities: A: b:
Linear equalities: Aeq: beq: beq:
Bounds: Lower: Upper:
Start point:
C Let algorithm choose point
C Specify point:

Algorithm

Specify whether you want to use large or medium scale. Within medium scale there are two option choices: the simplex or the active set algorithm. For more information on the routines Optimization Toolbox uses for these choices, see "Medium- and Large-Scale Algorithms" on page 2-7.

Function to Minimize

 ${\bf f}$ (required) is a vector containing the coefficients of the linear function you want to minimize.

Constraints

You must specify at least one constraint to run the solver.

Linear inequalities of the form $A^*x \leq b$ are specified by the matrix **A** and the vector **b**.

Linear equalities of the form $Aeq^*x = beq$ are specified by the matrix **Aeq** and the vector **beq**.

Bounds are lower and upper bounds on the variables, specified as vectors.

Start Point

Start point is the initial point (vector) for the algorithm. You can select **Let algorithm choose point** or set your own start point. You can only set your own start point with the medium-scale active set algorithm. The default large-scale algorithm and the simplex algorithm ignore the start point entered.

Function Equivalent

For the function that corresponds to this solver and more information on the problem definition, see the linprog function.

Isqcurvefit Problem Setup

Algorithm:	Large sca	ale
Problem		
Objective	function:	_
Derivative	s:	Approximated by solver
Start point	::	
X Data:		Y Data:
Constraint	s:	
Bounds:	Lower:	Upper:

Algorithm

Specify whether you want to use large or medium scale. Within medium scale there are two option choices: the Levenberg-Marquardt or the Gauss-Newton algorithm. For more information on the routines Optimization Toolbox uses for these choices, see "Medium- and Large-Scale Algorithms" on page 2-7.

Function to Minimize

Objective function (required) is the function whose sum of squares you want to minimize. Specify the function as a function handle of the form @objfun, where objfun.m is an M-file that returns a vector function value, or as an anonymous function. You must specify the input data **X** to the objective function. For a description of this M-file, see the "Input Arguments" on page 8-142 section of the function reference page.

Derivatives specifies if the Jacobian is supplied in the objective function or if it should be approximated by the solver.

Start point (required) is the initial point (vector) for the algorithm.

Data (required) are the input data **X** and observed output data **Y**. lsqcurvefit finds coefficients to best fit the nonlinear function objfun to the data.

Constraints

Bounds are lower and upper bounds on the variables, specified as a vector.

Function Equivalent

For the function that corresponds to this solver and more information on the problem definition, see the lsqcurvefit function.

Isqlin Problem Setup

Algorithm: Large scale
Problem
C: d:
Constraints:
Linear inequalities: A: b:
Linear equalities: Aeq: beq: beq:
Bounds: Lower: Upper:
Start point:
• Let algorithm choose point
C Specify point:

Algorithm

Specify whether you want to use large or medium scale. For more information on the routines Optimization Toolbox uses for these choices, see "Medium- and Large-Scale Algorithms" on page 2-7.

Linear System of Equations

Enter matrix **C** (required) and vector **d** (required) to solve the linear system $C^*x=d$ in the least-squares sense subject to the constraints specified.

Constraints

Linear inequalities of the form $A^*x \le b$ are specified by the matrix **A** and the vector **b**.

Linear equalities of the form $Aeq^*x = beq$ are specified by the matrix **Aeq** and the vector **beq**.

Bounds are lower and upper bounds on the variables, specified as vectors.

Start Point

Start point is the initial point (vector) for the algorithm. You can select **Let algorithm choose point** or set your own start point.

Function Equivalent

For the function that corresponds to this solver and more information on the problem definition, see the lsqlin function.

Isqnonlin Problem Setup

Algorithm: Large sc	ale	-
Problem		
Objective function:		-
Derivatives:	Approximated by solver	-
Start point:		
Constraints:		
Bounds: Lower:	Upper:	

Algorithm

Specify whether you want to use large or medium scale. Within medium scale there are two option choices: the Levenberg-Marquardt or the Gauss-Newton algorithm. For more information on the routines Optimization Toolbox uses for these choices, see "Medium- and Large-Scale Algorithms" on page 2-7.

Function to Minimize

Objective function (required) is the nonlinear vector function whose sum of squares you want to minimize. Specify the function as a function handle of the form @objfun, where objfun.m is an M-file that returns a vector function value or as an anonymous function. For a description of this M-file, see the "Input Arguments" on page 8-167 section of the function reference page.

Derivatives specifies if the Jacobian is supplied in the objective function or if it should be approximated by the solver.

Start point (required) is the initial point (vector) for the algorithm.

Constraints

Bounds are lower and upper bounds on the variables, specified as a vector.

Function Equivalent

For the function that corresponds to this solver and more information on the problem definition, see the lsqnonlin function.

Isqnonneg Problem Setup

Problem	
C:	d:
Start point:	
• Let algorithm choose point	
C Specify point:	

Linear System of Equations

Enter matrix **C** and vector **d** that solves the system $C^*x \cdot d$ in the least-squares sense subject to $x \ge 0$. Both **C** and **d** must be real.

Start Point

Start point is the initial point (vector) for the algorithm. You can select **Let algorithm choose point** or set your own start point.

Function Equivalent

For the function that corresponds to this solver and more information on the problem definition, see the lsqnonneg function.

quadprog Problem Setup

Algorithm: Large scale
Problem
H: f:
Constraints:
Linear inequalities: A: b:
Linear equalities: Aeq: beq:
Bounds: Lower: Upper:
Start point:
C Let algorithm choose point
C Specify point:

Algorithm

Specify whether you want to use large or medium scale. For more information on the routines Optimization Toolbox uses for these choices, see "Medium- and Large-Scale Algorithms" on page 2-7.

Function to Minimize

Enter matrix **H** (required) and vector **f** (required) to minimize $1/2^*x + H^*x + f^*x$ subject to the constraints specified.

Constraints

With the medium-scale algorithm selected, the **Linear inequalities** of the form $A^*x \leq b$ are specified by the matrix **A** and the vector **b**.

Linear equalities of the form $Aeq^*x = beq$ are specified by the matrix **Aeq** and the vector **beq**.

Bounds are lower and upper bounds on the variables, specified as vectors.

Start Point

Start point is the initial point (vector) for the algorithm. You can select **Let algorithm choose point** or set your own start point.

Function Equivalent

For the function that corresponds to this solver and more information on the problem definition, see the quadprog function.

Running a Problem in the Optimization Tool

- "Introduction" on page 5-28
- "Pausing and Stopping the Algorithm" on page 5-28
- "Viewing Results" on page 5-29
- "Final Point" on page 5-29

Introduction

After defining your problem and specifying the options, you are ready to run the solver.

Run solver and view results	
Start Pause Stop	
Current iteration:	Clear Results
र	F
Final point:	

To run the selected solver, click the **Start** button. For most solvers, as the algorithm runs, the **Current iteration** field updates. This field does not update for solvers for which the current iteration does not apply.

Pausing and Stopping the Algorithm

While the algorithm is running, you can

- Click **Pause** to temporarily suspend the algorithm. To resume the algorithm using the current iteration at the time you paused, click **Resume**.
- Click **Stop** to stop the algorithm. The **Run solver and view results** window displays information for the current iteration at the moment you clicked **Stop**.

Viewing Results

When the algorithm terminates, the **Run solver and view results** window displays the reason the algorithm terminated. To clear the **Run solver and view results** window between runs, click **Clear Results**.

To save your work, export the information from optimtool to the MATLAB workspace or to an M-file. For more information, see "Importing and Exporting Your Work" on page 5-43.

Displaying Plots

In addition to the **Run solver and view results** window, you can also display measures of progress while the algorithm executes by generating plots. Each plot selected draws a separate axis in the figure window. You can select a predefined plot function from the Optimization Tool, or you can write your own. For more information on what plot functions are available, see "Plot Functions" on page 5-39.

Final Point

The **Final point** updates to show the coordinates of the final point when the algorithm terminated.

Specifying the Options

To specify options for the selected solver, use the **Options** pane. The options listed here correspond to the options structure defined by the optimset function available for a solver. For more information on what options are available for a particular solver, see "Optimization Options" on page 6-8.

Only the options relevant to your problem are available.

- "Stopping Criteria" on page 5-30
- "Function Value Check" on page 5-32
- "User-Supplied Derivatives" on page 5-32
- "Approximated Derivatives" on page 5-33
- "Algorithm Settings" on page 5-34
- "Multiobjective Problem Settings" on page 5-37
- "Inner Iteration Stopping Criteria" on page 5-37
- "Plot Functions" on page 5-39
- "Output function" on page 5-40
- "Display to Command Window" on page 5-40

Stopping Criteria

Stopping criteria determines what causes the algorithm to terminate. The Optimization Tool uses the following criteria:

- **Max iterations** specifies the maximum number of iterations the algorithm performs.
- **Max function evaluations** specifies the maximum number of evaluations of the objective and constraint functions the algorithm performs.
- **Max nodes** specifies the maximum number nodes the bintprog solver explores.
- **Time limit (seconds)** specifies the maximum time in seconds the algorithm runs before stopping. This also includes any specified pause time for the algorithm.

- X tolerance specifies the termination tolerance for X.
- **Function tolerance** specifies the termination tolerance for the objective function value.
- **Nonlinear constraint tolerance** specifies the termination tolerance for the maximum nonlinear constraint violation.

🖃 Stopping criteria	
Max iterations:	O Use default: 400
	O Specify:
Max function evaluations:	• Use default: 100*numberOfVariables
	O Specify:
Max nodes:	😮 Use default:
	🔿 Specify:
Time limit (seconds):	🖲 Use default:
	O Specify:
X tolerance:	⊙ Use default: 1.00e-06
	O Specify:
Function tolerance:	⊙ Use default: 1.00e-06
	O Specify:
Nonlinear constraint tolerance:	⊙ Use default: 1.00e-06
	O Specify:

The graphic above shows the stopping criteria options available for the fmincon default solver.

Function Value Check

When selected, **Function value check** examines the values returned by the user-supplied objective function, or nonlinear constraint function, and produces an error if the user-supplied function returns Inf, NaN, or complex values.

E Function value check

Error if user-supplied function returns Inf, NaN or complex

Note Function value check does not produce an error for Inf when used with fminbnd, fminsearch, or fzero, which handle Inf appropriately.

User-Supplied Derivatives

Selecting **Validate user-supplied derivatives** performs an evaluation of the derivatives in the objective and nonlinear constraint functions. At runtime, a warning message is displayed if the computed and provided derivatives disagree.

Jacobian sparsity pattern specifies the sparsity pattern (locations of the nonzeros) of the Jacobian for finite differencing. Given that you provide this sparsity pattern, the solver approximates the Jacobian using sparse finite differences. If the structure is unknown, you can set this option to a dense matrix (the default value), but note that this can be expensive for large problems, so it is best to determine the sparsity structure.

Jacobian multiply function specifies the function handle for a multiply function. This function computes Jacobian-matrix products without forming the Jacobian. Note that this option is only available when the **Derivatives** field is set to Jacobian supplied in objective function.

Hessian sparsity pattern specifies the sparsity pattern (locations of the nonzeros) of the Hessian for finite differencing. Given that you provide this sparsity pattern, the solver approximates the Hessian using sparse finite differences of the gradient. If the structure is unknown, you can set this

option to a dense matrix (the default value). Note that this can be expensive for large problems, so it is best to determine the sparsity structure.

Hessian multiply function specifies the function handle for a multiply function. This function computes Hessian-matrix products without forming the Hessian, but note that this option is only available when the **Derivatives** field is set to Gradient and Hessian supplied in objective function.

User-supplied derivatives	
☐ Validate user-supplied derivatives	
Jacobian sparsity pattern:	 Use default
	C Specify:
Jacobian multiply function:	 Use default
	C Specify:
Hessian sparsity pattern:	• Use default: sparse(ones(numberOfVariables))
	O Specify:
Hessian multiply function:	O Use default
	C Specify:

The graphic above shows the user-supplied derivative options available for the fmincon default solver.

Approximated Derivatives

When finite differences are used to approximate the derivatives, you can adjust the following options:

- **Minimum perturbation** for specifying the minimum change in variables for finite differencing derivative approximations.
- **Maximum perturbation** for specifying the maximum change in variables for finite differencing derivative approximations.

For the medium-scale algorithm with the fminunc solver, you can set the **Initial quasi-Newton Hessian** matrix to a **Scaled identity** matrix, the **Identity** matrix, or you can supply your own.

Approximated derivatives	
Finite differences: Minimum perturbation:	⊙ Use default: 1.00e-08
Mariana anto da Kara	C Specify:
Maximum perturbation:	• Use default: 0.1
	O Specify:
Initial quasi-Newton Hessian:	© Scaled identity
	C Identity
	C User-supplied:

The graphic above shows the approximated derivative options available for the fmincon default solver.

Algorithm Settings

Options within the **Subproblem method** include:

- Select Cholesky factorization to use a direct linear solver.
- To use preconditioned conjugate gradient, select the **Preconditioned CG** button and enter a positive scalar in the **Preconditioner bandwidth**. The default value is 0, meaning there is only one diagonal in the preconditioner.

Set **Typical X values** to specify the typical magnitude of the variables.

Specify **Hessian update** to select the method for choosing the Quasi-Newton update in the medium-scale algorithm for the fminunc solver. The choices are bfgs, dfp, or steepest decent. See "Hessian Update" on page 3-11 for a description of these methods.

The following **Relative line search bound** options are available for the medium-scale algorithm with the fgoalattain, fmincon, fminimax, and fseminf solvers:

- Use **Bounds** to define a relative bound on the line search step length. This value is a real nonnegative scalar value that controls the magnitude of displacements in x when the solver takes large steps.
- Use **Number of iterations to use bound** to specify the number of iterations for which the bound specified in **Bounds** should be active.

Set **Line search type** to quadratic/cubic or cubic to specify the line search algorithm choice.

Set **Merit function** to multiobjective to use the goal attainment/minimax merit function or single objective to use the fmincon solver merit function.

Specify **Node search strategy** to determine how the bintprog solver explores the search tree. Choices are best node or depth first.

Select the **Branch strategy** for the bintprog solver to choose the strategy the algorithm uses to select the branch variable in the search tree—see the section on Branching. The choices are:

- maximum integer infeasibility Choose the variable whose value is closest to 0.5 (the default).
- minimum integer infeasibility Choose the variable whose value is closest to 0 or 1 but not equal to 0 or 1.

Set **X** integer tolerance for the bintprog solver to specify the tolerance within which the value of a variable is considered to be integeral.

🖃 Algorithm settings			
Subproblem method:	C Cholesky factorization		
	• Preconditioned CG		
	Preconditioner bandwidth: 0		
Typical X values:	• Use default: ones(numberOfVariables,1)		
	O Specify:		
Hessian update:	BFGS		
Relative line search bou	nd:		
Bounds:	None		
	O Specify:		
Number of iterations			
to use bound:	O Use default		
	C Specify:		
Line search type:	quadratic/cubic		
Merit function:	multiobjective		
Node search strategy;	best node		
Branch strategy:	maximum integer infeasibility		
X integer tolerance:	🙃 Use default:		
	C Specify:		

The graphic above shows the algorithm settings available for the fmincon default solver.

Multiobjective Problem Settings

For the fminimax solver, specify **Number of objectives to maximize minimum absolute values** to set the number of function values used to minimize the worst case absolute values.

For the fgoalattain solver, specify **Number of goals to achieve exactly** to set the number of objectives required for the objective function to equal the goal specified in **Goals**.

Multiobjective problem settings	
Number of objectives to minimize	
maximum absolute values:	 Use default: 0
	C Specify:
Number of goals to achieve exactly:	O Use default:
	C Specify:

The graphic above shows the multiobjective options available for the fminimax solver.

Inner Iteration Stopping Criteria

Preconditioned conjugate gradient specifies the following in the large-scale algorithm:

- **Maximum iterations** is the maximum number of preconditioned conjugate gradient iterations.
- **Tolerance** is the termination tolerance on the preconditioned conjugate gradient iteration.

Linear programming relaxation specifies the following with the bintprog solver:

- **Maximum iterations** is the maximum number of iterations in the linear programming relaxation subproblem.
- **Function tolerance** is the termination tolerance on the function value for the linear programming relaxation subproblem.

SQP maximum iterations specifies the maximum number of iterations allowed during the solution of the quadratic program subproblem when the medium-scale algorithm is selected.

Inner iteration stopping criteria		
Preconditioned conjugate gradient: Maximum iterations:		
	C Specify:	
Tolerance:	📀 Use default: 0.1	
	C Specify:	
Linear programming relax		
Maximum iterations:	 Use default; 	
	C Specify:	
Function tolerance:	🚱 Use default:	
	C Specify:	
SQP maximum iterations	: 💽 Use default:	
	C Specify:	

The graphic above shows the inner iteration stopping criteria options available for the fmincon default solver.

Plot Functions

You can select a plot function to easily plot various measures of progress while the algorithm executes. Each plot selected draws a separate axis in the figure window. If available for the solver selected, the **Stop** button in the **Run solver and view results** window to interrupt a running solver. You can select a predefined plot function from the Optimization Tool, or you can select **Custom function** to write your own. Plot functions not relevant to the solver selected are grayed out. The following lists the available plot functions:

- **Current point** Select to show a bar plot of the point at the current iteration.
- **Function count** Select to plot the number of function evaluations at each iteration.
- Function value Select to plot the function value at each iteration.
- Norm of residuals Select to show a bar plot of the current norm of residuals at the current iteration.
- **Max constraint** Select to plot the maximum constraint violation value at each iteration.
- Current step Select to plot the algorithm step size at each iteration.
- **First order optimality** Select to plot the violation of the optimality conditions for the solver at each iteration.
- **Custom function** Enter your own plot function as a function handle. To provide more than one plot function use a cell array, for example, by typing:

{@plotfcn,@plotfcn2}

See "Plot Functions" on page 6-25.

Plot functions		
🔲 Current point	Function count	Function value
Norm of residuals	🔲 Max constraint	Current step
First order optimality		
Custom function:		

The graphic above shows the plot functions available for the fmincon default solver.

Output function

Output function is a function or collection of functions the algorithm calls at each iteration. Through an output function you have access to optimization quantities such as function values, gradient values, and current iteration. Specify no output function, a single output function using a function handle, or multiple output functions. To provide more than one output function use a cell array of function handles in the **Custom function** field, for example by typing:

{@outputfcn,@outputfcn2}

For more information on writing an output function, see "Output Function" on page 6-16.

Output function	
Custom function:	

Display to Command Window

Select **Level of display** to specify the amount of information displayed when you run the algorithm. Choose from the following:

• off (default) — Display no output.

- final Display only the reason for stopping at the end of the run.
- notify Display output only if the function does not converge.
- iterative Display information at each iteration of the algorithm.

Set **Node interval**, with the bintprog solver selected, to specify the interval of explored nodes you want to display output for. Note that integer feasible solution nodes are always shown.

Selecting **Show diagnostics** lists problem information and options that have changed from the defaults.

The graphic below shows the display options.

Display to command window		
Level of display	n off	•
Node interval:	🖲 Use default:	
	C Specify:	
🔲 Show diagno	ostics	

Getting Help in the Optimization Tool

- "Quick Reference" on page 5-42
- "Additional Help" on page 5-42

Quick Reference

The Optimization Tool provides extensive context-sensitive help directly in the GUI.

For assistance with the primary tasks in the Optimization Tool window, use the **Quick Reference** pane. To toggle between displaying or hiding the **Quick Reference** pane, do either of the following:

- Select Help > Show Quick Reference
- Click the >> or << buttons in the upper right of the GUI

To resize the **Quick Reference** pane, drag the vertical divider to the left or to the right.

Additional Help

In addition to the **Quick Reference** pane, you can access the documentation for the Optimization Tool by selecting **Help > Optimization Tool Help**.

Importing and Exporting Your Work

The Optimization Tool provides functionality for the following tasks in the **File** menu:

- "Starting a New Problem" on page 5-43
- "Exporting to the MATLAB Workspace" on page 5-44
- "Generating an M-File" on page 5-45
- "Closing the Optimization Tool" on page 5-46
- "Importing Your Work" on page 5-46

Starting a New Problem

Resetting Options and Clearing the Problem

Selecting **File > Reset Optimization Tool** resets the problem definition and options to the original default values. This action is equivalent to closing and restarting the optimtool.

To clear only the problem definition, select **File > Clear Problem Fields**. With this action, fields in the **Problem Setup and Results** pane are reset to the defaults, with the exception of the selected solver and algorithm choice. Any options that you have modified from the default values in the **Options** pane are not reset with this action.

Setting Preferences for Changing Solvers

To modify how your options are handled in the Optimization Tool when you change solvers, select **File > Preferences**, which opens the Preferences dialog box shown below.

📣 Prefe	rences
(2)	When changing to a different solver:
\checkmark	Reset options to default values
	Prompt before resetting options to default values
	C Keep current options if possible
	OK

The default value, **Reset options to defaults**, discards any options you specified previously in the optimtool. Under this choice, you can select the option **Prompt before resetting options to defaults**.

Alternatively, you can select **Keep current options if possible** to preserve the values you have modified. Changed options that are not valid with the newly selected solver are kept but not used, while active options relevant to the new solver selected are used. This choice allows you to try different solvers with your problem without losing your options.

Exporting to the MATLAB Workspace

The **Export to Workspace** dialog box enables you to send your problem information to the MATLAB workspace as a structure that you may then manipulate in the Command Window.

To access the **Export to Workspace** dialog box shown below, select **File > Export to Workspace**.

📣 Export To Workspace	
Export problem and options to a MATLAB structure named:	optimproblem
Export options to a MATLAB structure named:	options
Export results to a MATLAB structure named:	optimresults
OK Cancel	

You can specify a structure that contains

- The problem and options information
- The options information only
- The results of running your problem in optimtool

After you have exported information from the Optimization Tool to the MATLAB workspace, you can see your data in the MATLAB Workspace browser or by typing the name of the structure at the Command Window.

Generating an M-File

You may want to generate an M-file to continue with your optimization problem in the Command Window at another time. You can run the M-file without modification to recreate the results that you created with the Optimization Tool. You can also edit and modify the M-file and run it from the Command Window.

To export data from the Optimization Tool to an M-file, select **File > Generate M-file**.

The M-file captures the following:

- The problem definition, including the solver, information on the function to be minimized, algorithm specification, constraints, and start point
- The options (using optimset) with the currently selected option value

Running the M-file at the Command Window reproduces your problem results.

Although you cannot export your problem results to a generated M-file, you can save them in a MAT-file that you can use with your generated M-file, by exporting the results using the Export to Workspace dialog box, then saving the data to a MAT-file from the Command Window.

Closing the Optimization Tool

To close the optimtool window, select **File > Close**.

Importing Your Work

Whether you saved options from Optimization Toolbox functions at the Command Window or if you exported options, or the problem and options, from the optimtool, you can resume work on your problem using the optimtool.

There are three ways to import your options, or problem and options, to optimtool.

• Call the optimtool function from the Command Window specifying your options, or problem and options, as the input, tor example,

optimtool(options)

- Select File > Import Options in the Optimization Tool.
- Select File > Import Problem in the Optimization Tool.

The methods described above require that the options, or problem and options, be present in the MATLAB workspace.

For more information on the various ways to start the Optimization Tool, see the optimtool function reference.

Optimization Tool Examples

- "Optimization Tool with the fmincon Solver" on page 5-47
- "Optimization Tool with the lsqlin Solver" on page 5-51

Optimization Tool with the fmincon Solver

This example shows how to use the Optimization Tool with the fmincon solver to minimize a quadratic subject to linear and nonlinear constraints and bounds.

Consider the problem of finding $[x_1, x_2]$ that solves

$$\min_{x} f(x) = x_1^2 + x_2^2$$

subject to the constraints

$$0.5 \le x_1$$
$$-x_1 - x_2 + 1 \le 0$$
$$-x_1^2 - x_2^2 + 1 \le 0$$
$$-9x_1^2 - x_2^2 + 9 \le 0$$
$$-x_1^2 - x_2 \le 0$$
$$-x_2^2 + x_1 \le 0$$

The starting guess for this problem is $x_1 = 3$ and $x_2 = 1$.

Step 1: Write an M-file objfun.m for the objective function.

function f = objfun(x) f = $x(1)^2 + x(2)^2$;

Step 2: Write an M-file nonlconstr.m for the constraints.

```
function [c,ceq] = nonlconstr(x)
c = [-x(1)^2 - x(2)^2 + 1
```

-9*x(1)^2 - x(2)^2 + 9 -x(1)^2 + x(2) -x(2)^2 + x(1)]; ceq = [];

Step 3: Set up and run the problem with the Optimization Tool.

- 1 Enter optimtool in the Command Window to open the Optimization Tool.
- **2** Select fmincon from the selection of solvers and change the **Algorithm** field to Medium scale.

Solver:	fmincon - Constrained nonlinear minimization	-
Algorithm:	Medium scale	-

- 3 Enter @objfun in the Objective function field to call the M-file objfun.m.
- 4 Enter [3; 1] in the Start point field.

Objective function:	@objfun 💽	
Derivatives:	Approximated by solver	
Start point:	[3; 1]	Ī

- **5** Define the constraints.
 - To create variables for the equality constraints, enter [-1 -1] in the A field and enter -1 in the b field.
 - Set the bounds on the variables to be $0.5 \le x_1$ by entering 0.5 for Lower and Inf for Upper.
 - Enter @nonlconstr in the **Nonlinear constraint function** field to call the M-file nonlconstr.m.

Linear inequalities:	A:	[-1 -1]	b: -1
Linear equalities:	Aeq:		beq:
Bounds:	Lower:	0.5	Upper: Inf
Nonlinear constraint function:		@nonlconstr	
Derivatives:		Approximated by solver	

- **6** In the **Options** pane, expand the **Display to command window** option and select Iterative to show algorithm information at the Command Window for each iteration.
- **7** Click the **Start** button as shown in the following figure.

-Run solver and view results-		
Start Pause	Stop	
Current iteration:		Clear Results

8 When the algorithm terminates, under **Run solver and view results** the following information is displayed:

Run solver and view results Start Pause Stop					
Current iteration: 7	Clear Results				
Optimization running. Optimization terminated. Objective function value: 2.000000000000000 Optimization terminated: first-order optimality measure less than options.TolFun and maximum constraint violation is less than options.TolCon.					
Final point:					
Index Value Index Value 1 1 2 1					

- The **Current iteration** value when the algorithm terminated, which for this example is 7.
- The final value of the objective function when the algorithm terminated:

• The algorithm termination message:

Optimization terminated: first-order optimality measure less than options.TolFun and maximum constraint violation is less than options.TolCon.

- The final point, which for this example is
 - 1 1
- **9** In the Command Window, the algorithm information is displayed for each iteration:

```
max
                                    Line search
                                                  Directional First-order
Iter F-count
                       constraint
                                    steplength
                                                   derivative optimality
                 f(x)
   0
                                 2
          3
                   10
   1
          6
             4.84298
                           -0.1322
                                              1
                                                         -3.4
                                                                      1.74
   2
          9
               4.0251
                          -0.01168
                                              1
                                                        -0.78
                                                                      4.08
   3
                          -0.03214
                                              1
                                                        -1.37
         12
             2.42704
                                                                      1.09
   4
             2.03615
                         -0.004728
                                              1
                                                       -0.373
                                                                     0.995
         15
   5
         18
             2.00033 -5.596e-005
                                              1
                                                      -0.0357
                                                                    0.0664
   6
         21
                    2 -5.327e-009
                                              1
                                                    -0.000326
                                                                  0.000522
                                                   -2.69e-008
                                                                 1.21e-008
   7
         24
                    2
                       -2.22e-016
                                              1
Optimization terminated: first-order optimality measure less
 than options.TolFun and maximum constraint violation is less
 than options.TolCon.
Active inequalities (to within options.TolCon = 1e-006):
  lower
                        ineglin
                                   ineqnonlin
              upper
                                       3
                                        4
```

Reference

[1] Schittkowski, K., "More Test Examples for Nonlinear Programming Codes," *Lecture Notes in Economics and Mathematical Systems*, Number 282, Springer, p. 45, 1987.

Optimization Tool with the Isqlin Solver

This example shows how to use the Optimization Tool to solve the "Optimization Example" on page 1-4.

The Problem

The problem in this example is to find the point on the plane $x_1 + 2x_2 + 4x_3 = 7$ that is closest to the origin. The easiest way to solve this problem is to minimize the square of the distance from a point $x = (x_1, x_2, x_3)$ on the plane to the origin, which returns the same optimal point as minimizing the actual distance. Since the square of the distance from an arbitrary point (x_1, x_2, x_3) to the origin is $x_1^2 + x_2^2 + x_3^2$, you can describe the problem as follows:

5

$$\underset{x}{\text{minimize }} f(x) = x_1^2 + x_2^2 + x_3^2$$

subject to the constraint

 $x_1 + 2x_2 + 4x_3 = 7$

The function f(x) is called the *objective function* and $x_1 + 2x_2 + 4x_3 = 7$ is an *equality constraint*. More complicated problems might contain other equality constraints, inequality constraints, and upper or lower bound constraints.

Setting Up the Problem

This section shows how to set up the problem with the lsqlin solver in the Optimization Tool.

- 1 Enter optimtool in the Command Window to open the Optimization Tool.
- **2** Select lsqlin from the selection of solvers. Use the default large-scale algorithm.

Solver:	Isqlin - Constrained linear least squares	•
Algorithm:	Large scale	-

- **3** Enter the following to create variables for the objective function:
 - In the C field, enter eye(3).
 - In the **d** field, enter zeros(3,1).

The **C** and **d** fields should appear as shown in the following figure.

Problem				
C:	eye(3)	d: zeros(3,1)		

- **4** Enter the following to create variables for the equality constraints:
 - In the Aeq field, enter [1 2 4].
 - In the **beq** field, enter 7.

The Aeq and beq fields should appear as shown in the following figure.

Constraints:				
Linear inequalities	: A:		b:	
Linear equalities:	Aeq:	[1 2 4]	beq:	7
Bounds:	Lower:		Upper:	

5 Click the **Start** button as shown in the following figure.

Run solver and view results			
Start Pause Stop			
Current iteration:	Clear Results		

6 When the algorithm terminates, under **Run solver and view results** the following information is displayed:

-Run solver and vi	ew results				
Start	Start Pause Stop				
Current iteration	: 1		Clear Results		
Optimization Optimization Objective fu Optimization	terminate nction val	.ue: 2.333333333333333	Þ		
Final point:					
Index	Value				
1	0.333				
2	0.667				
3	1.333				
			Þ		

- The **Current iteration** value when the algorithm terminated, which for this example is 1.
- The final value of the objective function when the algorithm terminated:

Objective function value: 2.33333333333333333

• The algorithm termination message:

Optimization terminated.

- The final point, which for this example is
 - 0.3333 0.6667 1.3333

Argument and Options Reference

This chapter provides detailed descriptions of Optimization Toolbox arguments and options.

Function Arguments (p. 6-2)

Describes the input and output arguments of the toolbox functions.

Optimization Options (p. 6-8)

Describes optimization options.

Function Arguments

Optimization Toolbox functions use these arguments.

Input Arguments on page 6-2	General descriptions of input arguments used by toolbox functions
Output Arguments on page 6-5	General descriptions of output arguments used by toolbox functions

Individual function reference pages provide function-specific information, as necessary.

Input Arguments

Argument	Description	Used by Functions
A, b	The matrix A and vector b are, respectively, the coefficients of the linear inequality constraints and the corresponding right-side vector: A*x <= b.	fgoalattain, fmincon, fminimax, fseminf, linprog, lsqlin, quadprog
Aeq, beq	The matrix Aeq and vector beq are, respectively, the coefficients of the linear equality constraints and the corresponding right-side vector: Aeq*x = beq.	fgoalattain, fmincon, fminimax, fseminf, linprog, lsqlin, quadprog
C, d	The matrix C and vector d are, respectively, the coefficients of the over or underdetermined linear system and the right-side vector to be solved.	lsqlin, lsqnonneg
f	The vector of coefficients for the linear term in the linear equation f'*x or the quadratic equation x'*H*x+f'*x.	linprog, quadprog

Input A	rguments	(Continued)
---------	----------	-------------

Argument	Description	Used by Functions
fun	The function to be optimized. fun is a function handle for an M-file function or a function handle for an anonymous function. See the individual function reference pages for more information on fun.	fgoalattain, fminbnd, fmincon, fminimax, fminsearch, fminunc, fseminf, fsolve, fzero, lsqcurvefit, lsqnonlin
goal	Vector of values that the objectives attempt to attain. The vector is the same length as the number of objectives.	fgoalattain
н	The matrix of coefficients for the quadratic terms in the quadratic equation x'*H*x+f'*x. H must be symmetric.	quadprog
lb, ub	Lower and upper bound vectors (or matrices). The arguments are normally the same size as x. However, if 1b has fewer elements than x, say only m, then only the first m elements in x are bounded below; upper bounds in ub can be defined in the same manner. You can also specify unbounded variables using -Inf (for lower bounds) or Inf (for upper bounds). For example, if 1b(i) = -Inf, the variable x(i) is unbounded below.	fgoalattain, fmincon, fminimax, fseminf, linprog, lsqcurvefit, lsqlin, lsqnonlin, quadprog

Input Arguments (Continued)

Argument	Description	Used by Functions
nonlcon	The function that computes the nonlinear inequality and equality constraints. "Avoiding Global Variables via Anonymous and Nested Functions" on page 2-20 explains how to parameterize the function nonlcon, if necessary. See the individual reference pages for more information on nonlcon.	fgoalattain, fmincon, fminimax
ntheta	The number of semi-infinite constraints.	fseminf
options	An structure that defines options used by the optimization functions. For information about the options, see "Optimization Options" on page 6-8 or the individual function reference pages.	All functions
seminfcon	The function that computes the nonlinear inequality and equality constraints and the semi-infinite constraints. seminfcon is the name of an M-file or MEX-file. "Avoiding Global Variables via Anonymous and Nested Functions" on page 2-20 explains how to parameterize seminfcon, if necessary. See the function reference pages	fseminf
	for fseminf for more information on seminfcon.	
weight	A weighting vector to control the relative underattainment or overattainment of the objectives.	fgoalattain

Input	Arguments	(Continued)
-------	-----------	-------------

Argument	Description	Used by Functions
xdata, ydata	The input data xdata and the observed output data ydata that are to be fitted to an equation.	lsqcurvefit
x0	Starting point (a scalar, vector or matrix).	All functions except fminbnd
	(For fzero, x0 can also be a two-element vector representing an interval that is known to contain a zero.)	
x1, x2	The interval over which the function is minimized.	fminbnd

Output Arguments

Argument	Description	Used by Functions
attainfactor	The attainment factor at the solution x.	fgoalattain
exitflag	An integer identifying the reason the optimization algorithm terminated. You can use exitflag as a programming tool when writing M-files that perform optimizations. See the reference pages for the optimization functions for descriptions of exitflag specific to each function. You can also return a message stating why an optimization terminated by calling the optimization function with	All functions
	the output argument output and then displaying output.message.	

Output Arguments (Continued)

Argument	Description	Used by Functions
fval	The value of the objective function fun at the solution x.	fgoalattain, fminbnd, fmincon, fminimax, fminsearch, fminunc, fseminf, fsolve, fzero, linprog, quadprog
grad	The value of the gradient of fun at the solution x. If fun does not compute the gradient, grad is a finite-differencing approximation of the gradient.	fmincon, fminunc
hessian	The value of the Hessian of fun at the solution x. For large-scale methods, if fun does not compute the Hessian, hessian is a finite-differencing approximation of the Hessian. For medium-scale methods, hessian is the value of the Quasi-Newton approximation to the Hessian at the solution x.	fmincon, fminunc
jacobian	The value of the Jacobian of fun at the solution x. If fun does not compute the Jacobian, jacobian is a finite-differencing approximation of the Jacobian.	lsqcurvefit, lsqnonlin, fsolve
lambda	The Lagrange multipliers at the solution x. lambda is a structure where each field is for a different constraint type. For structure field names, see individual function descriptions. (For lsqnonneg, lambda is simply a vector, as lsqnonneg only handles one kind of constraint.)	fgoalattain, fmincon, fminimax, fseminf, linprog, lsqcurvefit, lsqlin, lsqnonlin, lsqnonneg, quadprog
maxfval	$max{fun(x)}$ at the solution x.	fminimax

Argument	Description	Used by Functions
output	An output structure that contains information about the results of the optimization. For structure field names, see individual function descriptions.	All functions
residual	The value of the residual at the solution x.	lsqcurvefit, lsqlin, lsqnonlin, lsqnonneg
resnorm	The value of the squared 2-norm of the residual at the solution x.	lsqcurvefit, lsqlin, lsqnonlin, lsqnonneg
X	The solution found by the optimization function. If exitflag > 0, then x is a solution; otherwise, x is the value of the optimization routine when it terminated prematurely.	All functions

Output Arguments (Continued)

Optimization Options

- "Options Structure" on page 6-8
- "Output Function" on page 6-16
- "Plot Functions" on page 6-25

Options Structure

The following table describes fields in the optimization options structure options. You can set values of these fields using the function optimset. The column labeled L, M, B indicates whether the option applies to large-scale methods, medium scale methods, or both:

- L Large-scale methods only
- M Medium-scale methods only
- B Both large- and medium-scale methods

See the optimset reference page and the individual function reference pages for information about option values and defaults.

The default values for the options vary depending on which optimization function you call with options as an input argument. You can determine the default option values for any of the optimization functions by entering optimset followed by the name of the function. For example,

optimset fmincon

returns a list of the options and the default values for fmincon. Options whose default values listed as [] are not used by the function.

Optimization Options

Option Name	Description	L, M, B	Used by Functions
BranchStrategy	Strategy bintprog uses to select branch variable.	М	bintprog

Optimization	Options	(Continued)
--------------	---------	-------------

Option Name	Description	L, M, B	Used by Functions
DerivativeCheck	Compare user-supplied analytic derivatives (gradients or Jacobian, depending on the selected solver) to finite differencing derivatives.	В	fgoalattain, fmincon, fminimax,fminunc, fseminf,fsolve, lsqcurvefit, lsqnonlin
Diagnostics	Display diagnostic information about the function to be minimized or solved.	В	All but fminbnd, fminsearch, fzero, and lsqnonneg
DiffMaxChange	Maximum change in variables for finite differencing.	М	fgoalattain, fmincon, fminimax,fminunc, fseminf,fsolve, lsqcurvefit, lsqnonlin
DiffMinChange	Minimum change in variables for finite differencing.	М	fgoalattain, fmincon, fminimax,fminunc, fseminf,fsolve, lsqcurvefit, lsqnonlin
Display	Level of display. 'off' displays no output; 'iter' displays output at each iteration; 'final' displays just the final output; 'notify' displays output only if function does not converge.	В	All. See the individual function reference pages for the values that apply.

Option Name	Description	L, M, B	Used by Functions
FunValCheck	Check whether objective function and constraints values are valid. 'on' displays an error when the objective function or constraints return a value that is complex, NaN, or Inf.	B fgoalattain, fminbnd, fmincon, fminimax, fminsearch, fminunc, fseminf, fsolve, fzero, lsqcurvefit, lsqnonlin	
	Note FunValCheck does not return an error for Inf when used with fminbnd, fminsearch, or fzero, which handle Inf appropriately.		
GoalsExactAchieve	Specify the number of objectives required for the objective fun to equal the goal goal. Objectives should be partitioned into the first few elements of F.	М	fgoalattain
GradConstr	User-defined gradients for the nonlinear constraints.	М	fgoalattain, fmincon,fminimax
GradObj	User-defined gradients for the objective functions.	В	fgoalattain, fmincon, fminimax, fminunc, fseminf
Hessian	If 'on', function uses user-defined Hessian or Hessian information (when using HessMult), for the objective function. If 'off', function approximates the Hessian using finite differences.	L	fmincon, fminunc

Optimization Options (Continued)	Optimization	Options	(Continued)
---	--------------	---------	-------------

Option Name	Description	L, M, B	Used by Functions
HessMult	User-defined Hessian multiply function. "Avoiding Global Variables via Anonymous and Nested Functions" on page 2-20 explains how to parameterize the Hessian multiply function, if necessary.	L	fmincon, fminunc, quadprog
HessPattern	Sparsity pattern of the Hessian for finite differencing. The size of the matrix is n-by-n, where n is the number of elements in x0, the starting point.	L	fmincon, fminunc
HessUpdate	Quasi-Newton updating scheme.	М	fminunc
InitialHessMatrix	Initial quasi-Newton matrix.	М	fminunc
InitialHessType	Initial quasi-Newton matrix type.	М	fminunc
Jacobian	If 'on', function uses user-defined Jacobian or Jacobian information (when using JacobMult), for the objective function. If 'off', function approximates the Jacobian using finite differences.	В	fsolve, lsqcurvefit, lsqnonlin
JacobMult	User-defined Jacobian multiply function. "Avoiding Global Variables via Anonymous and Nested Functions" on page 2-20 explains how to parameterize the Jacobian multiply function, if necessary.	L	fsolve, lsqcurvefit, lsqlin,lsqnonlin

Option Name	Description	L, M, B	Used by Functions
JacobPattern	Sparsity pattern of the Jacobian for finite differencing. The size of the matrix is m-by-n, where m is the number of values in the first argument returned by the user-specified function fun, and n is the number of elements in x0, the starting point.	L	fsolve, lsqcurvefit, lsqnonlin
LargeScale	Use large-scale algorithm if possible.	В	fmincon, fminunc, fsolve, linprog, lsqcurvefit, lsqlin, lsqnonlin, quadprog
LevenbergMarquardt	Choose Levenberg-Marquardt over Gauss-Newton algorithm. 'on' specifies the Levenberg-Marquardt algorithm. 'off' specifies the Gauss-Newton algorithm.	М	lsqcurvefit, lsqnonlin
LineSearchType	Line search algorithm choice.	М	fsolve, lsqcurvefit, lsqnonlin
MaxFunEvals	Maximum number of function evaluations allowed.	В	fgoalattain, fminbnd, fmincon, fminimax, fminsearch, fminunc, fseminf, fsolve, lsqcurvefit, lsqnonlin
MaxIter	Maximum number of iterations allowed.	В	All but fzero and lsqnonneg

Option Name	Description	L, M, B	Used by Functions
MaxNodes	Maximum number of possible solutions, or <i>nodes</i> , the binary integer programming function bintprog searches.	М	bintprog
MaxPCGIter	Maximum number of iterations of preconditioned conjugate gradients method allowed.	L	fmincon, fminunc, fsolve, lsqcurvefit, lsqlin, lsqnonlin, quadprog
MaxRLPIter	Maximum number of iterations of linear programming relaxation method allowed.	М	bintprog
MaxSQPIter	Maximum number of iterations of sequential quadratic programming method allowed.	М	fgoalattain, fmincon,fminimax
MaxTime	Maximum amount of time in seconds allowed for the algorithm.	М	bintprog
MeritFunction	Use goal attainment/minimax merit function (multiobjective) vs. fmincon (single objective).	М	fgoalattain, fminimax
MinAbsMax	Number of $F(x)$ to minimize the worst case absolute values.	М	fminimax
NodeDisplayInterval	Node display interval for bintprog.	Μ	bintprog
NodeSearchStrategy	Search strategy that bintprog uses.	М	bintprog

Option Name	Description	L, M, B	Used by Functions
NonlEqnAlgorithm	<pre>Specify one of the following algorithms for solving nonlinear equations: 'dogleg' — Trust-region dogleg algorithm (default) 'lm' — Levenberg-Marquardt 'gn' — Gauss-Newton</pre>	М	fsolve
OutputFcn	Specify one or more user-defined functions that the optimization function calls at each iteration. See "Output Function" on page 6-16.	В	fgoalattain, fminbnd, fmincon, fminimax, fminsearch, fminunc, fseminf, fsolve, fzero, lsqcurvefit, lsqnonlin
PlotFcns	Plots various measures of progress while the algorithm executes, select from predefined plots or write your own. Specifying @optimplotx plots the current point; @optimplotfunccount plots the function count; @optimplotfval plots the function value; @optimplotconstrviolation plots the maximum constraint violation; @optimplotresnorm plots the norm of the residuals; @optimplotstepsize plots the step size; @optimplotfirstorderopt plots the first-order of optimality. See "Plot Functions" on page 6-25.	В	fgoalattain, fminbnd, fmincon, fminimax, fminsearch, fminunc, fseminf, fsolve, fzero, lsqcurvefit, and lsqnonlin. See the individual function reference pages for the values that apply.

Option Name	Description	L, M, B	Used by Functions
PrecondBandWidth	Upper bandwidth of preconditioner for PCG. Setting to 'Inf' uses a direct factorization instead of CG.	L	fmincon, fminunc, fsolve, lsqcurvefit, lsqlin, lsqnonlin, quadprog
RelLineSrchBnd	Relative bound on line search step length.	М	fgoalattain, fmincon, fminimax, fseminf
RelLineSrchBndDuration	Number of iterations for which the bound specified in RelLineSrchBnd should be active.	М	fgoalattain, fmincon, fminimax, fseminf
Simplex	If 'on', function uses the simplex algorithm.	М	linprog
TolCon	Termination tolerance on the constraint violation.	В	bintprog, fgoalattain, fmincon,fminimax, fseminf
TolFun	Termination tolerance on the function value.	В	bintprog, fgoalattain, fmincon, fminimax, fminsearch, fminunc, fseminf, fsolve, linprog (L only), lsqcurvefit, lsqlin (L only), lsqnonlin, quadprog (L only)
TolPCG	Termination tolerance on the PCG iteration.	L	fmincon, fminunc, fsolve, lsqcurvefit, lsqlin, lsqnonlin, quadprog

Option Name	Description	L, M, B	Used by Functions
TolRLPFun	Termination tolerance on the function value of a linear programming relaxation problem.	М	bintprog
TolX	Termination tolerance on <i>x</i> .	В	All functions except the medium-scale algorithms for linprog, lsqlin, and quadprog
TolXInteger	Tolerance within which bintprog considers the value of a variable to be an integer.	М	bintprog
TypicalX	Array that specifies typical magnitude of array of parameters x. The size of the array is equal to the size of x0, the starting point.	В	fgoalattain, fmincon, fminunc, fsolve, lsqcurvefit, lsqlin, lsqnonlin, quadprog

Output Function

The Outputfcn field of the options structure specifies one or more functions that an optimization function calls at each iteration. Typically, you might use an output function to plot points at each iteration or to display optimization quantities from the algorithm. To set up an output function, do the following:

- **1** Write the output function as an M-file function or subfunction.
- 2 Use optimset to set the value of Outputfcn to be a function handle, that is, the name of the function preceded by the @ sign. For example, if the output function is outfun.m, the command

options = optimset('OutputFcn', @outfun);

specifies OutputFcn to be the handle to outfun. To specify more than one output function, use the syntax

```
options = optimset('OutputFcn', @outfun, @outfun2);
```

3 Call the optimization function with options as an input argument.

See "Calling an Output Function Iteratively" on page 2-88 for an example of an output function.

"Avoiding Global Variables via Anonymous and Nested Functions" on page 2-20 explains how to parameterize the output function OutputFcn, if necessary.

Structure of the Output Function

The function definition line of the output function has the following form:

```
stop = outfun(x, optimValues, state)
```

where

- x is the point computed by the algorithm at the current iteration.
- optimValues is a structure containing data from the current iteration. "Fields in optimValues" on page 6-17 describes the structure in detail.
- state is the current state of the algorithm. "States of the Algorithm" on page 6-24 lists the possible values.
- stop is a flag that is true or false depending on whether the optimization routine should quit or continue. See "Stop Flag" on page 6-24 for more information.

The optimization function passes the values of the input arguments to outfun at each iteration.

Fields in optimValues

The following table lists the fields of the optimValues structure. A particular optimization function returns values for only some of these fields. For each field, the Returned by Functions column of the table lists the functions that return the field.

Corresponding Output Arguments. Some of the fields of optimValues correspond to output arguments of the optimization function. After the final iteration of the optimization algorithm, the value of such a field equals the corresponding output argument. For example, optimValues.fval corresponds to the output argument fval. So, if you call fmincon with an output function and return fval, the final value of optimValues.fval equals fval. The Description column of the following table indicates the fields that have a corresponding output argument.

Command-Line Display. The values of some fields of optimValues are displayed at the command line when you call the optimization function with the Display field of options set to 'iter', as described in "Displaying Iterative Output" on page 2-81. For example, optimValues.fval is displayed in the f(x) column. The Command-Line Display column of the following table indicates the fields that you can display at the command line.

In the following table, L, M, and B indicate:

- L Function returns a value to the field when using a large-scale algorithm.
- M Function returns a value to the field when using a medium-scale algorithm.
- B Function returns a value to the field when using both large- and medium-scale algorithms.

optimValues Fields

OptimValues Field (optimValues.field)	Description	Returned by Functions	Command-Line Display
cgiterations	Number of conjugate gradient iterations at current optimization iteration.	fmincon (L), fsolve (L), lsqcurvefit (L), lsqnonlin (L)	CG-iterations See "Displaying Iterative Output" on page 2-81.
constrviolation	Maximum constraint violation.	fgoalattain (M), fmincon (M), fminimax (M), fseminf (M)	max constraint See "Displaying Iterative Output" on page 2-81.
degenerate	Measure of degeneracy. A point is <i>degenerate</i> if The partial derivative with respect to one of the variables is 0 at the point. A bound constraint is active for that variable at the point. See "Degeneracy" on page 6-23.	fmincon (L), fsolve (L), lsqcurvefit (L), lsqnonlin (L)	None
directionalderivative	Directional derivative in the search direction.	fgoalattain (M), fmincon (M), fminimax (M), fminunc (M), fseminf (M), fsolve (M, NonlEqn- Algorithm='lm','gn'), lsqcurvefit (M), lsqnonlin (M)	Directional derivative See "Displaying Iterative Output" on page 2-81.

OptimValues Field (optimValues.field)	Description	Returned by Functions	Command-Line Display
firstorderopt	First-order optimality (depends on algorithm). Final value equals optimization function output output.firstorderopt.	fgoalattain (M), fmincon (B), fminimax (M), fminunc (M), fseminf (M), fsolve (B), lsqcurvefit (B), lsqnonlin (B)	First-order optimality See "Displaying Iterative Output" on page 2-81.
funccount	Cumulative number of function evaluations. Final value equals optimization function output output.funcCount.	fgoalattain (M), fminbnd (B), fmincon (B), fminimax (M), fminsearch (B), fminunc (B), fsolve (B), fzero (B), fseminf (M), lsqcurvefit (B), lsqnonlin (B)	F-count See "Displaying Iterative Output" on page 2-81.
fval	Function value at current point. Final value equals optimization function output fval.	fgoalattain (M), fminbnd (B), fmincon (B), fminimax (M), fminsearch (B), fminunc (B), fseminf (M), fsolve (B), fzero (B)	f(x) See "Displaying Iterative Output" on page 2-81.
gradient	Current gradient of objective function — either analytic gradient if you provide it or finite-differencing approximation. Final value equals optimization function output grad.	fgoalattain (M), fmincon (B), fminimax (M), fminunc (M), fseminf (M), fsolve (B), lsqcurvefit (B), lsqnonlin (B)	None

OptimValues Field (optimValues.field)	Description	Returned by Functions	Command-Line Display
iteration	Iteration number — starts at 0. Final value equals optimization function output output.iterations.	fgoalattain (M), fminbnd (B),fmincon (B), fminimax (M), fsolve (B), fminsearch (B), fminunc (B), fseminf (M), fsolve (M), fzero (B), lsqcurvefit (B), lsqnonlin (B)	Iteration See "Displaying Iterative Output" on page 2-81.
lambda	The Levenberg-Marquardt parameter, lambda, at the current iteration. See "Levenberg-Marquardt Method" on page 3-21.	fgoalattain (M), fmincon (M), fminimax (M), fseminf (M), fsolve (M, NonlEqn- Algorithm='lm','gn'), lsqcurvefit (M), lsqnonlin (M)	Lambda
positivedefinite	 0 if algorithm detects negative curvature while computing Newton step. 1 otherwise. 	fmincon (L), fsolve (L), lsqcurvefit (L), lsqnonlin (L)	None
procedure	Procedure messages.	fgoalattain (M), fminbnd (B), fmincon (M), fminimax (M), fminsearch (B), fseminf (M), fzero (B)	Procedure See "Displaying Iterative Output" on page 2-81.
ratio	Ratio of change in the objective function to change in the quadratic approximation.	fmincon (L), fsolve (L), lsqcurvefit (L), lsqnonlin (L)	None

OptimValues Field (optimValues.field)	Description	Returned by Functions	Command-Line Display
residual	The residual vector.	lsqcurvefit (B),	Residual
	For fsolve, residual means the 2-norm of the residual squared.	lsqnonlin (B), fsolve (B)	See "Displaying Iterative Output" on page 2-81.
resnorm	2-norm of the residual	lsqcurvefit (B),	Resnorm
	squared.	lsqnonlin (B)	See "Displaying Iterative Output" on page 2-81.
searchdirection	Search direction.	fgoalattain (M), fmincon (M), fminimax (M), fminunc (M), fseminf (M), fsolve (M, NonlEqn- Algorithm='lm','gn'), lsqcurvefit (M), lsqnonlin (M)	None
stepaccept	Status of the current trust-region step. Returns true if the current trust-region step was successful, and false if the trust-region step was unsuccessful.	fsolve (M, NonlEqn- Algorithm='dogleg')	None

OptimValues Field	Description	Returned by	Command-Line
(optimValues.field)		Functions	Display
stepsize	Current step size	fgoalattain (M),	Step-size or
	(displacement in	fmincon (B), fminimax	Norm of Step
	x). Final value	(M), fminunc (B),	See "Displaying
	equals optimization	fseminf (M), fsolve	Iterative
	function output	(B), lsqcurvefit (B),	Output" on page
	output.stepsize.	lsqnonlin (B)	2-81.
trustregionradius	Radius of trust region.	<pre>fmincon (L), fsolve (L, M, NonlEqn- Algorithm='lm','gn'), lsqcurvefit, fsolve (L), lsqnonlin (L)</pre>	Trust-region radius See "Displaying Iterative Output" on page 2-81.

Degeneracy. The value of the field degenerate, which measures the degeneracy of the current optimization point x, is defined as follows. First, define a vector r, of the same size as x, for which r(i) is the minimum distance from x(i) to the *i*th entries of the lower and upper bounds, 1b and ub. That is,

r = min(abs(ub-x, x-lb))

Then the value of degenerate is the minimum entry of the vector r + abs(grad), where grad is the gradient of the objective function. The value of degenerate is 0 if there is an index i for which both of the following are true:

- grad(i) = 0
- x(i) equals the *i*th entry of either the lower or upper bound.

States of the Algorithm

The following table lists the possible values for state:

State	Description
'init'	The algorithm is in the initial state before the first iteration.
'interrupt'	The algorithm is in some computationally expensive part of the iteration. In this state, the output function can interrupt the current iteration of the optimization. At this time, the values of x and optimValues are the same as at the last call to the output function in which state=='iter'.
'iter'	The algorithm is at the end of an iteration.
'done'	The algorithm is in the final state after the last iteration.

The following code illustrates how the output function might use the value of state to decide which tasks to perform at the current iteration:

```
switch state
    case 'iter'
        % Make updates to plot or guis as needed
    case 'interrupt'
        % Probably no action here. Check conditions to see
        % whether optimization should quit.
    case 'init'
        % Setup for plots or guis
    case 'done'
        % Cleanup of plots, guis, or final plot
    otherwise
end
```

Stop Flag

The output argument stop is a flag that is true or false. The flag tells the optimization function whether the optimization should quit or continue. The following examples show typical ways to use the stop flag.

Stopping an Optimization Based on Data in optimValues. The output function can stop an optimization at any iteration based on the current data in optimValues. For example, the following code sets stop to true if the directional derivative is less than .01:

```
function stop = outfun(x, optimValues)
stop = false;
% Check if directional derivative is less than .01.
if optimValues.directionalderivative < .01
    stop = true;
end</pre>
```

Stopping an Optimization Based on GUI Input. If you design a GUI to perform optimizations, you can make the output function stop an optimization when a user clicks a **Stop** button on the GUI. The following code shows how to do this, assuming that the **Stop** button callback stores the value true in the optimstop field of a handles structure called hObject:

```
function stop = outfun(x)
stop = false;
% Check if user has requested to stop the optimization.
stop = getappdata(hObject,'optimstop');
```

Plot Functions

The PlotFcns field of the options structure specifies one or more functions that an optimization function calls at each iteration to plot various measures of progress while the algorithm executes. The structure of a plot function is the same as that for an output function. For more information on writing and calling a plot function, see "Output Function" on page 6-16.

To view and modify a predefined plot function listed for PlotFcns in the previous table, you can open it in the MATLAB editor. For example, to view the M-file corresponding to the norm of residuals, type:

```
edit optimplotresnorm.m
```



Functions — By Category

Minimization (p. 7-2)	Solve minimization problems
Equation Solving (p. 7-2)	Equation solving
Least Squares (Curve Fitting) (p. 7-3)	Solve least squares problems
Graphical User Interface (p. 7-3)	Open Optimization Tool to select solver, optimization options, and run problems
Utility (p. 7-3)	Get and set optimization options

Minimization

bintprog	Solve binary integer programming problems
fgoalattain	Solve multiobjective goal attainment problems
fminbnd	Find minimum of single-variable function on fixed interval
fmincon	Find minimum of constrained nonlinear multivariable function
fminimax	Solve minimax constraint problem
fminsearch	Find minimum of unconstrained multivariable function using derivative-free method
fminunc	Find minimum of unconstrained multivariable function
fseminf	Find minimum of semi-infinitely constrained multivariable nonlinear function
linprog	Solve linear programming problems
quadprog	Solve quadratic programming problems

Equation Solving

See \setminus for solving linear equations of the form Ax=b.

fsolve	Solve system of nonlinear equations
fzero	Find root of continuous function of one variable

Least Squares (Curve Fitting)

See \setminus for solving linear equations of the form Ax=b.

lsqcurvefit	Solve nonlinear curve-fitting (data-fitting) problems in least-squares sense
lsqlin	Solve constrained linear least-squares problems
lsqnonlin	Solve nonlinear least-squares (nonlinear data-fitting) problems
lsqnonneg	Solve nonnegative least-squares constraint problem

Graphical User Interface

optimtool	Tool to select solver, optimization
	options, and run problems

Utility

color	Column partition for sparse finite differences
fzmult	Multiplication with fundamental nullspace basis
gangstr	Zero out "small" entries subject to structural rank
optimget	Optimization options values
optimset	Create or edit optimization options structure



Functions — Alphabetical List

bintprog

Purpose	Solve binary integer programming problems			
Equation	Solves binary integer programming problems of the form			
	$\begin{array}{cccc} \underset{x}{\text{minimize}} & f' \cdot x & \text{such that} & A \cdot x \leq b \\ & x & & Aeq \cdot x = beq \end{array}$			
	where f , b , and beq are vectors, A and Aeq are matrices, and the solut x is required to be a binary integer vector—that is, its entries can only take on the values 0 or 1.			
Syntax	<pre>x = bintprog(f) x = bintprog(f,A,b) x = bintprog(f,A,b,Aeq,beq) x = bintprog(f,A,b,Aeq,beq,x0) x = bintprog(f,A,b,Aeq,Beq,x0,options) [x, fval] = bintprog() [x,fval,exitflag] = bintprog() [x,fval,exitflag,output] = bintprog()</pre>			
Description	<pre>x = bintprog(f) solves the binary integer programming problem minimize f' x x = bintprog(f,A,b) solves the binary integer programming problem</pre>			
	$\begin{array}{ccc} \underset{x}{\text{minimize}} & f' \cdot x & \text{such that} & A \cdot x \leq b \end{array}$			
	x = bintprog(f,A,b,Aeq,beq) solves the preceding problem with the additional equality constraint.			
	$Aeq \cdot x = beq$			
	x = bintprog(f,A,b,Aeq,beq,x0) sets the starting point for the algorithm to x0. If x0 is not in the feasible region, bintprog uses the default initial point.			

	x = bintprog(f,A,b,Aeq,Beq,x0,options) minimizes with the default optimization options replaced by values in the structure options, which you can create using the function optimset.		
	[x, fval] = bintprog() returns fval, the value of the objective function at x.		
	<pre>[x,fval,exitflag] = bintprog() returns exitflag that describes the exit condition of bintprog. See "Output Arguments" on page 8-3.</pre>		
	[x,fval,exitflag,output] = bintprog() returns a structure output that contains information about the optimization. See "Output Arguments" on page 8-3.		
Input Arguments	The following table lists the input arguments for bintprog. "Function Arguments" on page 6-2 contains general descriptions of input arguments for optimization functions.		
	f	Vector containing the coefficients of the linear objective function.	
	А	Matrix containing the coefficients of the linear inequality constraints $A \cdot x \leq b$.	
	b	Vector corresponding to the right-hand side of the linear inequality constraints.	
	Aeq	Matrix containing the coefficients of the linear equality constraints $Aeq \cdot x = beq$.	
	beq	Vector containing the constants of the linear equality constraints.	
	x0	Initial point for the algorithm.	
	options	Options structure containing options for the algorithm.	
Output Arguments	"Function Arguments" on page 6-2 contains general descriptions of arguments returned by bintprog. This section provides specific details for the arguments exitflag and output:		

bintprog

exitflag	Integer identifying the reason the algorithm terminated. The following lists the values of exitflag and the corresponding reasons the algorithm terminated.		
	1	Function converged to a solution x.	
	0	Number of iterations exceeded options.MaxIter.	
	-2	The problem is infeasible.	
	- 4	Number of searched nodes exceeded options.MaxNodes.	
	- 5	Search time exceeded options.MaxTime.	
	- 6	Number of iterations the LP-solver performed at a node to solve the LP-relaxation problem exceeded options.MaxRLP.	
output	Structure containing information about the optimization. The fields of the structure are		
	iterations	Number of iterations taken	
	nodes	Number of nodes searched	
	time	Execution time of the algorithm	
	algorithm	Algorithm used	
	message	Reason the algorithm terminated	

Options Optimization options used by bintprog. You can use optimset to set or change the values of these fields in the options structure options. See "Optimization Options" on page 6-8 for detailed information.

BranchStrategy	Strategy the algorithm uses to select the branch variable in the search tree — see "Branching" on page 8-7. The choices are
	• 'mininfeas' — Choose the variable with the minimum integer infeasibility, that is, the variable whose value is closest to 0 or 1 but not equal to 0 or 1.
	• 'maxinfeas' — Choose the variable with the maximum integer infeasibility, that is, the variable whose value is closest to 0.5 (default).
Diagnostics	Display diagnostic information about the function
Display	Level of display. 'off' displays no output; 'iter' displays output at each iteration; 'final' (default) displays just the final output.
MaxIter	Maximum number of iterations allowed
MaxNodes	Maximum number of solutions, or nodes, the function searches
MaxRLPIter	Maximum number of iterations the LP-solver performs to solve the LP-relaxation problem at each node
MaxTime	Maximum amount of time in seconds the function runs
NodeDisplayInterval	Node display interval

NodeSearchStrategy	Strategy the algorithm uses to select the next node to search in the search tree — see "Branching" on page 8-7. The choices are
	• 'df' — Depth first search strategy. At each node in the search tree, if there is child node one level down in the tree that has not already been explored, the algorithm chooses one such child to search. Otherwise, the algorithm moves to the node one level up in the tree and chooses a child node one level down from that node.
	• 'bn' — Best node search strategy, which chooses the node with lowest bound on the objective function.
TolFun	Termination tolerance on the function value
TolXInteger	Tolerance within which the value of a variable is considered to be integral
TolRLPFun	Termination tolerance on the function value of a linear programming relaxation problem

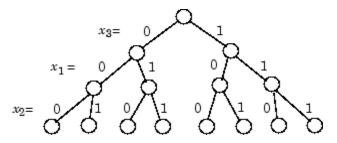
- **Algorithm** bintprog uses a linear programming (LP)-based branch-and-bound algorithm to solve binary integer programming problems. The algorithm searches for an optimal solution to the binary integer programming problem by solving a series of *LP-relaxation* problems, in which the binary integer requirement on the variables is replaced by the weaker constraint $0 \le x \le 1$. The algorithm
 - Searches for a binary integer feasible solution
 - Updates the best binary integer feasible point found so far as the search tree grows

• Verifies that no better integer feasible solution is possible by solving a series of linear programming problems

The following sections describe the branch-and-bound method in greater detail.

Branching

The algorithm creates a search tree by repeatedly adding constraints to the problem, that is, "branching." At a branching step, the algorithm chooses a variable x_j whose current value is not an integer and adds the constraint $x_j = 0$ to form one branch and the constraint $x_j = 1$ to form the other branch. This process can be represented by a binary tree, in which the nodes represent the added constraints. The following picture illustrates a complete binary tree for a problem that has three variables, x_1 , x_2 , and x_3 . Note that, in general, the order of the variables going down the levels in the tree is not the usual order of their subscripts



Deciding Whether to Branch

At each node, the algorithm solves an LP-relaxation problem using the constraints at that node and decides whether to branch or to move to another node depending on the outcome. There are three possibilities:

• If the LP-relaxation problem at the current node is infeasible or its optimal value is greater than that of the best integer point, the algorithm removes the node from the tree, after which it does not search any branches below that node. The algorithm then moves to a new node according to the method you specify in NodeSearchStrategy option.

- If the algorithm finds a new feasible integer point with lower objective value than that of the best integer point, it updates the current best integer point and moves to the next node.
- If the LP-relaxation problem is optimal but not integer and the optimal objective value of the LP relaxation problem is less than the best integer point, the algorithm branches according to the method you specify in the BranchStrategy option.

See "Options" on page 8-4 for a description of the NodeSearchStrategy and BranchStrategy options.

Bounds

The solution to the LP-relaxation problem provides a lower bound for the binary integer programming problem. If the solution to the LP-relaxation problem is already a binary integer vector, it provides an upper bound for the binary integer programming problem.

As the search tree grows more nodes, the algorithm updates the lower and upper bounds on the objective function, using the bounds obtained in the bounding step. The bound on the objective value serves as the threshold to cut off unnecessary branches.

Limits for the Algorithm

The algorithm for bintprog could potentially search all 2^n binary integer vectors, where n is the number of variables. As a complete search might take a very long time, you can limit the search using the following options

- MaxNodes Maximum number of nodes the algorithm searches
- MaxRLPIter Maximum number of iterations the LP-solver performs at any node
- MaxTime Maximum amount of time in seconds the algorithm runs

See "Options" on page 8-4 for more information.

Example

To minimize the function

$$f(x) = -9x_1 - 5x_2 - 6x_3 - 4x_4$$

subject to the constraints

$$\begin{bmatrix} 6 & 3 & 5 & 2 \\ 0 & 0 & 1 & 1 \\ -1 & 0 & 1 & 0 \\ 0 & -1 & 0 & 1 \end{bmatrix} \begin{bmatrix} x_1 \\ x_2 \\ x_3 \\ x_4 \end{bmatrix} \le \begin{bmatrix} 9 \\ 1 \\ 0 \\ 0 \end{bmatrix}$$

where x_1, x_2, x_3 , and x_4 are binary integers, enter the following commands:

```
f = [-9; -5; -6; -4];
                     A = [6 3 5 2; 0 0 1 1; -1 0 1 0; 0 -1 0 1];
                      b = [9; 1; 0; 0];
                      x = bintprog(f,A,b)
                      Optimization terminated successfully.
                      x =
                           1
                           1
                           0
                           0
References
                   [1] Wolsey, Laurence A., Integer Programming, John Wiley & Sons,
                   1998.
                   [2] Nemhauser, George L. and Laurence A. Wolsey, Integer and
                   Combinatorial Optimization, John Wiley & Sons, 1988.
                   [3] Hillier, Frederick S. and Lieberman Gerald J., Introduction to
                   Operations Research, McGraw-Hill, 2001.
```

bintprog

See Also linprog, optimset, optimtool

Purpose	Column partition for sparse finite differences	
Syntax	group = color(J,P)	
Description group = color(J,P) returns a partition of the column corresp to a coloring of the column-intersection graph. GROUP(I) = J in column I is colored J.		
	All columns belonging to a color can be estimated in a single finite difference.	

fgoalattain

Purpose	Solve multiobjective goal attainment problems		
Equation	Finds the minimum of a problem specified by		
	$\mathop{\mathrm{minimize}}_{x,\gamma}\gamma$	such that	$F(x) - weight \cdot \gamma \leq goal$
			$c(x) \leq 0$
			ceq(x) = 0
			$Aeq \cdot x = beq$
			$lb \le x \le ub$
		c), $ceq(x)$, and $F($	and ub are vectors, A and Aeq are (x) are functions that return vectors. inear functions.
Syntax	x = fgoalattain(fu	n,x0,goal,weight))
-	x = fgoalattain(fu	n,x0,goal,weight	, A , b)
	x = fgoalattain(fu		
			,A,b,Aeq,beq,lb,ub)
	<pre>x = fgoalattain(fu nonlcon)</pre>	ın,xO,goal,weight	,A,b,Aeq,beq,lb,ub,
	<pre>x = fgoalattain(fun,x0,goal,weight,A,b,Aeq,beq,lb,ub,nonlcon, options)</pre>		
	<pre>[x,fval] = fgoalattain()</pre>		
	<pre>[x,fval,attainfactor] = fgoalattain()</pre>		
	[x,fval,attainfactor,exitflag] = fgoalattain()		
	[x,fval,attainfactor,exitflag,output] = fgoalattain()		
	[x,fval,attainfact lambda] = fgoal		Jt,
Description	-	0	ainment problem, which is one altiobjective optimization problem.
	functions supplie	ed by fun attain	,weight) tries to make the objective the goals specified by goal by varying ecified by weight.

x = fgoalattain(fun,x0,goal,weight,A,b) solves the goal attainment problem subject to the linear inequalities A*x <= b.

x = fgoalattain(fun, x0, goal, weight, A, b, Aeq, beq) solves the goal attainment problem subject to the linear equalities Aeq*x = beq as well. Set A=[] and b=[] if no inequalities exist.

x = fgoalattain(fun, x0, goal, weight, A, b, Aeq, beq, lb, ub) defines a set of lower and upper bounds on the design variables in x, so that the solution is always in the range lb <= x <= ub.

x =

fgoalattain(fun, x0, goal, weight, A, b, Aeq, beq, lb, ub, nonlcon) subjects the goal attainment problem to the nonlinear inequalities c(x)or nonlinear equality constraints ceq(x) defined in nonlcon. fgoalattain optimizes such that $c(x) \le 0$ and ceq(x) = 0. Set lb=[] and/or ub=[] if no bounds exist.

x =

fgoalattain(fun,x0,goal,weight,A,b,Aeq,beq,lb,ub,nonlcon,... options) minimizes with the optimization options specified in the structure options. Use optimset to set these options.

[x,fval] = fgoalattain(...) returns the values of the objective functions computed in fun at the solution x.

```
[x,fval,attainfactor] = fgoalattain(...) returns the attainment factor at the solution x.
```

[x,fval,attainfactor,exitflag] = fgoalattain(...) returns a value exitflag that describes the exit condition of fgoalattain.

[x,fval,attainfactor,exitflag,output] = fgoalattain(...)
returns a structure output that contains information about the
optimization.

[x,fval,attainfactor,exitflag,output,lambda] =
fgoalattain(...) returns a structure lambda whose fields contain the
Lagrange multipliers at the solution x.

"Avoiding Global Variables via Anonymous and Nested Functions" on page 2-20 explains how to parameterize the objective function fun, if necessary.

Note If the specified input bounds for a problem are inconsistent, the output x is x0 and the output fval is [].

Input "Fur Arguments of an

"Function Arguments" on page 6-2 contains general descriptions of arguments passed into fgoalattain. This section provides function-specific details for fun, goal, nonlcon, options, and weight: fun The function to be minimized. fun is a function that accepts a vector x and returns a vector F, the objective functions evaluated at x. The function fun can be specified as a function handle for an M-file function

x = fgoalattain(@myfun,x0,goal,weight)

where myfun is a MATLAB function such as

function F = myfun(x)
F = ... % Compute function values at x.

fun can also be a function handle for an anonymous function.

x = fgoalattain(@(x)sin(x.*x),x0,goal,weight);

If the user-defined values for x and F are matrices, they are converted to a vector using linear indexing.

To make an objective function as near as possible to a goal value, (i.e., neither greater than nor less than) use optimset to set the GoalsExactAchieve option to the number of objectives required to be in the neighborhood of the goal values. Such objectives *must* be partitioned into the first elements of the vector F returned by fun.

If the gradient of the objective function can also be computed *and* the GradObj option is 'on', as set by

```
options = optimset('GradObj','on')
```

then the function fun must return, in the second output argument, the gradient value G, a matrix, at x. Note that by checking the value of nargout the function can avoid computing G when fun is called with only one output argument (in the case where the optimization algorithm only needs the value of F but not G).

```
function [F,G] = myfun(x)
F = ... % Compute the function values at x
if nargout > 1 % Two output arguments
G = ... % Gradients evaluated at x
end
```

The gradient consists of the partial derivative dF/dx of each F at the point x. If F is a vector of length m and x has 8-15

nonlcon The function that computes the nonlinear inequality constraints c(x) <= 0 and the nonlinear equality constraints ceq(x) = 0. The function nonlcon accepts a vector x and returns two vectors c and ceq. The vector c contains the nonlinear inequalities evaluated at x, and ceq contains the nonlinear equalities evaluated at x. The function nonlcon can be specified as a function handle.

```
x = fgoalattain(@myfun,x0,goal,weight,A,b,Aeq,beq,...
lb,ub,@mycon)
```

where mycon is a MATLAB function such as

function [c,ceq] :	= mycon(;	<)	
c =	%	compute	nonlinear	inequalities at x.
ceq =	%	compute	nonlinear	equalities at x.

If the gradients of the constraints can also be computed *and* the GradConstr option is 'on', as set by

```
options = optimset('GradConstr','on')
```

then the function nonlcon must also return, in the third and fourth output arguments, GC, the gradient of c(x), and GCeq, the gradient of ceq(x). Note that by checking the value of nargout the function can avoid computing GC and GCeq when nonlcon is called with only two output arguments (in the case where the optimization algorithm only needs the values of c and ceq but not GC and GCeq).

```
function [c,ceq,GC,GCeq] = mycon(x)
c = ... % Nonlinear inequalities at x
ceq = ... % Nonlinear equalities at x
if nargout > 2 % Nonlcon called with 4 outputs
GC = ... % Gradients of the inequalities
GCeq = ... % Gradients of the equalities
end
```

If nonlcon returns a vector c of m components and x has length n, where n is the length of x0, then the gradient GC of c(x) is an n-by-m matrix, where GC(i,j) is the partial derivative of c(j) with respect to x(i) (i.e., the jth column of GC is the gradient of the jth inequality constraint c(j)). Likewise, if ceq has p components, the gradient GCeq of ceq(x) is an n-by-p matrix, where GCeq(i,j) is the partial derivative of ceq(j) with respect to x(i) (i.e., the jth column of GCeq is the gradient of the jth equality constraint ceq(j)).

Note Because the functions in Optimization Toolbox only accept inputs of type double, user-supplied objective and nonlinear constraint functions must return outputs of type double.

"Avoiding Global Variables via Anonymous and Nested Functions" on page 2-20 explains how to parameterize the nonlinear constraint function nonlcon, if necessary.

options "Options" on page 8-20 provides the function-specific details for the options values.

weight		A weighting vector to control the relative under-attainment or overattainment of the objectives in fgoalattain. When the values of goal are <i>all nonzero</i> , to ensure the same percentage of under- or overattainment of the active objectives, set the weighting function to abs(goal). (The active objectives are the set of objectives that are barriers to further improvement of the goals at the solution.)
		Note Setting a component of the weight vector to zero will cause the corresponding goal constraint to be treated as a hard constraint rather than as a goal constraint. An alternative method to set a hard constraint is to use the input argument nonlcon.
		When the weighting function weight is positive, fgoalattain attempts to make the objectives less than the goal values. To make the objective functions greater than the goal values, set weight to be negative rather than positive. To make an objective function as near as possible to a goal value, use the GoalsExactAchieve option and put that objective as the first element of the vector returned by fun (see the preceding description of fun and options).
Output Arguments		Arguments" on page 6-2 contains general descriptions ents returned by fgoalattain. This section provides

of arguments returned by fgoalattain. This section provides function-specific details for attainfactor, exitflag, lambda, and output:

attainfactor	The amount of over- or underachievement of the goals. If attainfactor is negative, the goals have been overachieved; if attainfactor is positive, the goals have been underachieved.	
	solution. A	or contains the value of γ at the negative value of γ indicates ent in the goals.
exitflag	terminated.	tifying the reason the algorithm The following lists the values of d the corresponding reasons the rminated.
	1	Function converged to a solutions x.
	4	Magnitude of the search direction less than the specified tolerance and constraint violation less than options.TolCon
	5	Magnitude of directional derivative less than the specified tolerance and constraint violation less than options.TolCon
	0	Number of iterations exceeded options.MaxIter or number of function evaluations exceeded options.FunEvals
	- 1	Algorithm was terminated by the output function.
	-2	No feasible point was found.
lambda		ntaining the Lagrange multipliers at x (separated by constraint type). The structure are
	lower	Lower bounds 1b

		upper	Upper bounds ub
		ineqlin	Linear inequalities
		eqlin	Linear equalities
		ineqnonlin	Nonlinear inequalities
		eqnonlin	Nonlinear equalities
	output		ntaining information about the . The fields of the structure are
		iterations	Number of iterations taken
		funcCount	Number of function evaluations
		algorithm	Algorithm used
Options	set or change th	e values of these f	palattain. You can use optimset to fields in the options structure options. age 6-8 for detailed information.
	DerivativeCh	(gr	ompare user-supplied derivatives radients of objective or constraints) to ite-differencing derivatives.
	Diagnostics		splay diagnostic information about e function to be minimized or solved.

DiffMaxChange

DiffMinChange

Display

Maximum change in variables for

Minimum change in variables for

Level of display. 'off' displays no

output; 'iter' displays output at each iteration; 'notify' displays output only if the function does not converge;'final' (default) displays

finite-difference gradients.

finite-difference gradients.

just the final output.

FunValCheck	Check whether objective function and constraints values are valid. 'on' displays an error when the objective function or constraints return a value that is complex, Inf, or NaN. 'off' displays no error.
GoalsExactAchieve	Specifies the number of objectives for which it is required for the objective fun to equal the goal goal. Such objectives should be partitioned into the first few elements of F.
GradConstr	Gradient for the constraints defined by the user. See the preceding description of nonlcon to see how to define the gradient in nonlcon.
GradObj	Gradient for the user-defined objective function. See the preceding description of fun to see how to define the gradient in fun.
MaxFunEvals	Maximum number of function evaluations allowed.
MaxIter	Maximum number of iterations allowed.
MaxSQPIter	Maximum number of SQP iterations allowed.
MeritFunction	Use goal attainment/minimax merit function if set to 'multiobj'. Use fmincon merit function if set to 'singleobj'.
OutputFcn	Specify one or more user-defined functions that an optimization function calls at each iteration. See "Output Function" on page 6-16.

fgoalattain

PlotFcns	Plots various measures of progress while the algorithm executes, select from predefined plots or write your own. Specifying @optimplotx plots the current point; @optimplotfunccount plots the function count; @optimplotfval plots the function value; @optimplotconstrviolation plots the maximum constraint violation; @optimplotstepsize plots the step size; @optimplotfirstorderopt plots the first-order of optimality.
RelLineSrchBnd	Relative bound (a real nonnegative scalar value) on the line search step length such that the total displacement in x satisfies $ \Delta x(i) \le \operatorname{relLineSrchBnd} \times max(x(i) , typicalx(i))$ This option provides control over the magnitude of the displacements in x for cases in which the solver takes steps that are considered too large.
RelLineSrchBndDuration	Number of iterations for which the bound specified in RelLineSrchBnd should be active (default is 1).
TolCon	Termination tolerance on the constraint violation.
TolFun	Termination tolerance on the function value.
TolX	Termination tolerance on x.
TypicalX	Typical x values. The length of the vector is equal to the number of elements in x0, the starting point.

Examples Consider a linear system of differential equations.

An output feedback controller, K, is designed producing a closed loop system

$$\dot{x} = (A + BKC)x + Bu$$

 $y = Cx$

The eigenvalues of the closed loop system are determined from the matrices A, B, C, and K using the command eig(A+B*K*C). Closed loop eigenvalues must lie on the real axis in the complex plane to the left of the points [-5,-3,-1]. In order not to saturate the inputs, no element in K can be greater than 4 or be less than -4.

The system is a two-input, two-output, open loop, unstable system, with state-space matrices.

$$A = \begin{bmatrix} -0.5 & 0 & 0 \\ 0 & -2 & 10 \\ 0 & 1 & -2 \end{bmatrix} \qquad B = \begin{bmatrix} 1 & 0 \\ -2 & 2 \\ 0 & 1 \end{bmatrix} \qquad C = \begin{bmatrix} 1 & 0 & 0 \\ 0 & 0 & 1 \end{bmatrix}$$

The set of goal values for the closed loop eigenvalues is initialized as

```
goal = [-5, -3, -1];
```

To ensure the same percentage of under- or overattainment in the active objectives at the solution, the weighting matrix, weight, is set to abs(goal).

Starting with a controller, K = [-1, -1; -1, -1], first write an M-file, eigfun.m.

```
function F = eigfun(K,A,B,C)
F = sort(eig(A+B*K*C)); % Evaluate objectives
```

Next, enter system matrices and invoke an optimization routine.

A = [-0.5 0 0; 0 -2 10; 0 1 -2]; B = [1 0; -2 2; 0 1];

```
C = [1 0 0; 0 0 1];
K0 = [-1 -1; -1 -1]; % Initialize controller matrix
goal = [-5 -3 -1]; % Set goal values for the eigenvalues
weight = abs(goal) % Set weight for same percentage
lb = -4*ones(size(KO)); % Set lower bounds on the controller
ub = 4*ones(size(KO)); % Set upper bounds on the controller
options = optimset('Display','iter'); % Set display parameter
[K,fval,attainfactor] = fgoalattain(@(K)eigfun(K,A,B,C),...
K0,goal,weight,[],[],[],lb,ub,[],options)
```

You can run this example by using the demonstration script goaldemo. (From the MATLAB Help browser or the MathWorks Web site documentation, you can click the demo name to display the demo.) After about 12 iterations, a solution is

Active constraints: 1 2 4 9 10 K = -4.0000 -0.2564-4.0000 -4.0000 fval = -6.9313 -4.1588 -1.4099attainfactor = -0.3863

```
Discussion The attainment factor indicates that each of the objectives has been overachieved by at least 38.63% over the original design goals. The active constraints, in this case constraints 1 and 2, are the objectives that are barriers to further improvement and for which the percentage
```

of overattainment is met exactly. Three of the lower bound constraints are also active.

In the preceding design, the optimizer tries to make the objectives less than the goals. For a worst-case problem where the objectives must be as near to the goals as possible, use optimset to set the GoalsExactAchieve option to the number of objectives for which this is required.

Consider the preceding problem when you want all the eigenvalues to be equal to the goal values. A solution to this problem is found by invoking fgoalattain with the GoalsExactAchieve option set to 3.

```
options = optimset('GoalsExactAchieve',3);
[K,fval,attainfactor] = fgoalattain(...
@(K)eigfun(K,A,B,C),K0,goal,weight,[],[],[],[],lb,ub,[],...
options)
```

After about seven iterations, a solution is

```
K =
    -1.5954    1.2040
    -0.4201    -2.9046
fval =
    -5.0000
    -3.0000
    -1.0000
attainfactor =
    1.0859e-20
```

In this case the optimizer has tried to match the objectives to the goals. The attainment factor (of 1.0859e-20) indicates that the goals have been matched almost exactly.

Notes This problem has discontinuities when the eigenvalues become complex; this explains why the convergence is slow. Although the underlying

methods assume the functions are continuous, the method is able to make steps toward the solution because the discontinuities do not occur at the solution point. When the objectives and goals are complex, fgoalattain tries to achieve the goals in a least-squares sense.

Algorithm

Multiobjective optimization concerns the minimization of a set of objectives simultaneously. One formulation for this problem, and implemented in fgoalattain, is the goal attainment problem of Gembicki [3]. This entails the construction of a set of *goal* values for the objective functions. Multiobjective optimization is discussed fully in Chapter 3, "Standard Algorithms".

In this implementation, the slack variable γ is used as a dummy argument to minimize the vector of objectives F(x) simultaneously; *goal* is a set of values that the objectives attain. Generally, prior to the optimization, it is not known whether the objectives will reach the goals (under attainment) or be minimized less than the goals (overattainment). A weighting vector, *weight*, controls the relative underattainment or overattainment of the objectives.

fgoalattain uses a sequential quadratic programming (SQP) method, which is described fully in Chapter 3, "Standard Algorithms". Modifications are made to the line search and Hessian. In the line search an exact merit function (see [1] and [4]) is used together with the merit function proposed by [5] and [6]. The line search is terminated when either merit function shows improvement. A modified Hessian, which takes advantage of the special structure of the problem, is also used (see [1] and [4]). A full description of the modifications used is found in "Goal Attainment Method" on page 3-49 in "Introduction to Algorithms." Setting the MeritFunction option to 'singleobj' with

```
options = optimset(options, 'MeritFunction', 'singleobj')
```

uses the merit function and Hessian used in fmincon.

See also "SQP Implementation" on page 3-32 for more details on the algorithm used and the types of procedures displayed under the Procedures heading when the Display option is set to 'iter'.

Limitations	The objectives must be continuous.	fgoalattain	might give	only local
	solutions.			

References [1] Brayton, R.K., S.W. Director, G.D. Hachtel, and L.Vidigal, "A New Algorithm for Statistical Circuit Design Based on Quasi-Newton Methods and Function Splitting," *IEEE Transactions on Circuits and Systems*, Vol. CAS-26, pp 784-794, Sept. 1979.

[2] Fleming, P.J. and A.P. Pashkevich, *Computer Aided Control System Design Using a Multi-Objective Optimisation Approach*, Control 1985 Conference, Cambridge, UK, pp. 174-179.

[3] Gembicki, F.W., "Vector Optimization for Control with Performance and Parameter Sensitivity Indices," Ph.D. Dissertation, Case Western Reserve Univ., Cleveland, OH, 1974.

[4] Grace, A.C.W., "Computer-Aided Control System Design Using Optimization Techniques," Ph.D. Thesis, University of Wales, Bangor, Gwynedd, UK, 1989.

[5] Han, S.P., "A Globally Convergent Method For Nonlinear Programming," *Journal of Optimization Theory and Applications*, Vol. 22, p. 297, 1977.

[6] Powell, M.J.D., "A Fast Algorithm for Nonlinear Constrained Optimization Calculations," *Numerical Analysis*, ed. G.A. Watson, *Lecture Notes in Mathematics*, Vol. 630, Springer Verlag, 1978.

See Also @ (function_handle), fmincon, fminimax, optimset, optimtool

fminbnd

Purpose	Find minimum of single-variable function on fixed interval	
Equation	Finds a minimum for a problem specified by	
	$\min_{x} f(x) \qquad \text{such that} \qquad x_1 < x < x_2$	
	where x, x_1 , and x_2 are scalars and $f(x)$ is a function that returns a scalar.	
Syntax	<pre>x = fminbnd(fun,x1,x2) x = fminbnd(fun,x1,x2,options) [x,fval] = fminbnd() [x,fval,exitflag] = fminbnd() [x,fval,exitflag,output] = fminbnd()</pre>	
Description	fminbnd attempts to find a minimum of a function of one variable within a fixed interval.	
	x = fminbnd(fun,x1,x2) returns a value x that is a local minimizer of the scalar valued function that is described in fun in the interval x1 < x < x2. fun is a function handle for either an M-file function or an anonymous function.	
	x = fminbnd(fun,x1,x2,options) minimizes with the optimization options specified in the structure options. Use optimset to set these options.	
	[x,fval] = fminbnd() returns the value of the objective function computed in fun at the solution x.	
	<pre>[x,fval,exitflag] = fminbnd() returns a value exitflag that describes the exit condition of fminbnd.</pre>	
	[x,fval,exitflag,output] = fminbnd() returns a structure output that contains information about the optimization.	
	"Avoiding Global Variables via Anonymous and Nested Functions" on page 2-20 explains how to parameterize the objective function fun, if necessary.	

Input Arguments	arguments	ction Arguments" on page 6-2 contains general descriptions of ments passed into fminbnd. This section provides function-specific ls for fun and options:		
	fun	The function to be minimized. fun is a function handle for a function that accepts a scalar x and returns a scalar f, the objective function evaluated at x . The function fun can be specified as a function handle for an M-file function		
		<pre>x = fminbnd(@myfun,x1,x2) where myfun is a MATLAB function such as</pre>		
		function f = f =	= myfun(x) % Compute function value at x.	
		fun can also be a function.	a function handle for an anonymous	
		$x = fminbnd(@(x)sin(x^2),x1,x2);$		
	options	 "Options" on page 8-30 provides the function-specific details for the options values. 		
Output Arguments	arguments	Action Arguments" on page 6-2 contains general descriptions of ments returned by fminbnd. This section provides function-specific ils for exitflag and output: Atflag Integer identifying the reason the algorithm terminated. The following lists the values of exitflag and the corresponding reasons the algorithm terminated.		
	exitflag			
		1	Function converged to a solution x .	
		0	Number of iterations exceeded options.MaxIter or number of function evaluations exceeded options.FunEvals.	

fminbnd

		-1	Algorithm was terminated by the output function.
		-2	The bounds are inconsistent.
	output		ntaining information about the The fields of the structure are
		iterations	Number of iterations taken
		funcCount	Number of function evaluations
		algorithm	Algorithm used
		message	Exit message
Options	change the va	alues of these fi n Options" on p Level of displays just the	y fminbnd. You can use optimset to set or elds in the options structure options. See eage 6-8 for detailed information. C display. 'off' displays no output; 'iter' s output at each iteration; 'final' displays final output; 'notify' (default) displays only if the function does not converge.
	FunValChec	'on' dis returns	whether objective function values are valid. splays an error when the objective function a value that is complex or NaN. 'off' s no error.
	MaxFunEval	s Maximu allowed	um number of function evaluations
	MaxIter	Maximu	um number of iterations allowed.
	OutputFcn	optimiz	one or more user-defined functions that an ation function calls at each iteration. See t Function" on page 6-16.

PlotFcns	Plots various measures of progress while the algorithm executes, select from predefined plots or write your own. Specifying @optimplotx plots the current point; @optimplotfunccount plots the function count; @optimplotfval plots the function value.

TolX Termination tolerance on x.

Examples A minimum of sin(x) occurs at

The value of the function at the minimum is

y = sin(x) y = -1.0000

To find the minimum of the function

 $f(x) = (x - 3)^2 - 1$

on the interval (0,5), first write an M-file.

function f = myfun(x)f = (x-3)² - 1;

Next, call an optimization routine.

x = fminbnd(@myfun,0,5)

This generates the solution

x =

3

The value at the minimum is

y = f(x) y = -1

If fun is parameterized, you can use anonymous functions to capture the problem-dependent parameters. For example, suppose you want to minimize the objective function myfun defined by the following M-file function.

```
function f = myfun(x,a)
f = (x - a)^2;
```

Note that myfun has an extra parameter a, so you cannot pass it directly to fminbind. To optimize for a specific value of a, such as a = 1.5.

1 Assign the value to a.

a = 1.5; % define parameter first

2 Call fminbnd with a one-argument anonymous function that captures that value of a and calls myfun with two arguments:

x = fminbnd(@(x) myfun(x,a),0,1)

Algorithm fminbnd is an M-file. The algorithm is based on golden section search and parabolic interpolation. Unless the left endpoint x_1 is very close to the right endpoint x_2 , fminbnd never evaluates fun at the endpoints, so fun need only be defined for x in the interval $x_1 < x < x_2$. If the minimum actually occurs at x_1 or x_2 , fminbnd returns an interior point at a distance of no more than 2*TolX from x_1 or x_2 , where TolX is the termination tolerance. See [1] or [2] for details about the algorithm.

Limitations	The function to be minimized must be continuous. fminbnd might only give local solutions.			
	fminbnd often exhibits slow convergence when the solution is on a boundary of the interval. In such a case, fmincon often gives faster and more accurate solutions.			
	fminbnd only handles real variables.			
References	[1] Forsythe, G.E., M.A. Malcolm, and C.B. Moler, <i>Computer Methods for Mathematical Computations</i> , Prentice Hall, 1976.			
	[2] Brent, Richard. P., <i>Algorithms for Minimization without Derivatives</i> , Prentice-Hall, Englewood Cliffs, New Jersey, 1973.			
See Also	@ (function_handle), fminsearch, fmincon, fminunc, optimset, optimtool, "Anonymous Functions"			

fmincon

Purpose	Find minimum of constrained nonlinear multivariable function		
Equation	Finds the minimum of a problem specified by		
	$\min_{x} f(x)$ subject to		
	$c(x) \le 0$ ceq(x) = 0 $A \cdot x \le b$ $Aeq \cdot x = beq$ $lb \le x \le ub$		
	where <i>x</i> , <i>b</i> , <i>beq</i> , <i>lb</i> , and <i>ub</i> are vectors, <i>A</i> and <i>Aeq</i> are matrices, $c(x)$ and $ceq(x)$ are functions that return vectors, and $f(x)$ is a function that returns a scalar. $f(x)$, $c(x)$, and $ceq(x)$ can be nonlinear functions.		
Syntax	<pre>x = fmincon(fun,x0,A,b) x = fmincon(fun,x0,A,b,Aeq,beq) x = fmincon(fun,x0,A,b,Aeq,beq,lb,ub) x = fmincon(fun,x0,A,b,Aeq,beq,lb,ub,nonlcon) x = fmincon(fun,x0,A,b,Aeq,beq,lb,ub,nonlcon,options) [x,fval] = fmincon() [x,fval,exitflag] = fmincon() [x,fval,exitflag,output] = fmincon() [x,fval,exitflag,output,lambda] = fmincon() [x,fval,exitflag,output,lambda,grad] = fmincon() [x,fval,exitflag,output,lambda,grad,hessian] = fmincon()</pre>		
Description	fmincon attempts to find a constrained minimum of a scalar function of several variables starting at an initial estimate. This is generally referred to as <i>constrained nonlinear optimization</i> or <i>nonlinear</i> <i>programming</i> .		

x = fmincon(fun, x0, A, b) starts at x0 and attempts to find a minimum x to the function described in fun subject to the linear inequalities $A*x \le b$. x0 can be a scalar, vector, or matrix.

x = fmincon(fun,x0,A,b,Aeq,beq) minimizes fun subject to the linear equalities Aeq*x = beq as well as A*x <= b. Set A=[] and b=[] if no inequalities exist.

x = fmincon(fun,x0,A,b,Aeq,beq,lb,ub) defines a set of lower and upper bounds on the design variables in x, so that the solution is always in the range lb <= x <= ub. Set Aeq=[] and beq=[] if no equalities exist. Set lb(i)=-Inf if x(i) is unbounded below, and set ub(i)=Inf if x(i) is unbounded above.

x = fmincon(fun, x0, A, b, Aeq, beq, lb, ub, nonlcon) subjects the minimization to the nonlinear inequalities c(x) or equalities ceq(x) defined in nonlcon. fmincon optimizes such that $c(x) \le 0$ and ceq(x) = 0. Set lb=[] and/or ub=[] if no bounds exist.

x = fmincon(fun,x0,A,b,Aeq,beq,lb,ub,nonlcon,options) minimizes with the optimization options specified in the structure options. Use optimset to set these options. Set nonlcon = [] if there are no nonlinear inequality or equality constraints.

[x,fval] = fmincon(...) returns the value of the objective function fun at the solution x.

[x,fval,exitflag] = fmincon(...) returns a value exitflag that describes the exit condition of fmincon.

[x,fval,exitflag,output] = fmincon(...) returns a structure
output with information about the optimization.

[x,fval,exitflag,output,lambda] = fmincon(...) returns a structure lambda whose fields contain the Lagrange multipliers at the solution x.

[x,fval,exitflag,output,lambda,grad] = fmincon(...) returns the value of the gradient of fun at the solution x.

fmincon

[x,fval,exitflag,output,lambda,grad,hessian] = fmincon(...) returns the value of the Hessian at the solution x. See "Hessian" on page 8-42.

"Avoiding Global Variables via Anonymous and Nested Functions" on page 2-20 explains how to parameterize the objective function fun, if necessary.

Note If the specified input bounds for a problem are inconsistent, the output x is x0 and the output fval is [].

Input Arguments

"Function Arguments" on page 6-2 contains general descriptions of arguments passed into fmincon. This section provides function-specific details for fun, nonlcon, and options: fun The function to be minimized. fun is a function that accepts a vector x and returns a scalar f, the objective function evaluated at x. The function fun can be specified as a function handle for an M-file function

x = fmincon(@myfun,x0,A,b)

where myfun is a MATLAB function such as

```
function f = myfun(x)
f = ... % Compute function value at x
```

fun can also be a function handle for an anonymous function.

 $x = fmincon(@(x)norm(x)^2,x0,A,b);$

If the gradient of fun can also be computed *and* the GradObj option is 'on', as set by

```
options = optimset('GradObj','on')
```

then the function fun must return, in the second output argument, the gradient value g, a vector, at x. Note that by checking the value of nargout the function can avoid computing g when fun is called with only one output argument (in the case where the optimization algorithm only needs the value of f but not g).

```
function [f,g] = myfun(x)
f = ... % Compute the function value at x
if nargout > 1 % fun called with two output arguments
  g = ... % Compute the gradient evaluated at x
end
```

The gradient consists of the partial derivatives of f at the point x. That is, the ith component of g is the partial derivative of f with respect to the ith component of x.

If the Hessian matrix can also be computed *and* the Hessian option is 'on', i.e., options = optimset('Hessian', 'on'), then the function fun must return the Hessian value H, a symmetric matrix, at x in a third output argument. Note that by checking the value of nargout you can avoid computing H when fun is called with only one or two output arguments (in the case where the optimization algorithm only needs the values of f and g but not H).

```
function [f,g,H] = myfun(x)
f = ... % Compute the objective function value at x
if nargout > 1 % fun called with two output arguments
g = ... % Gradient of the function evaluated at x
if nargout > 2
H = ... % Hessian evaluated at x
end
end
```

The Hessian matrix is the second partial derivatives matrix of f at the point x. That is, the (i,j)th component of H is the second partial derivative

of f with respect to x_i and x_j , $\partial^2 f / \partial x_i \partial x_j$. The Hessian is by definition a symmetric matrix.

nonlcon The function that computes the nonlinear inequality constraints $c(x) \le 0$ and the nonlinear equality constraints ceq(x) = 0. The function nonlcon accepts a vector x and returns two vectors c and ceq. The vector c contains the nonlinear inequalities evaluated at x, and ceq contains the nonlinear equalities evaluated at x. The function nonlcon can be specified as a function handle.

x = fmincon(@myfun,x0,A,b,Aeq,beq,lb,ub,@mycon)

where mycon is a MATLAB function such as

```
function [c,ceq] = mycon(x)
c = ... % Compute nonlinear inequalities at x.
ceq = ... % Compute nonlinear equalities at x.
```

If the gradients of the constraints can also be computed and the GradConstr option is 'on', as set by

```
options = optimset('GradConstr','on')
```

then the function nonlcon must also return, in the third and fourth output arguments, GC, the gradient of c(x), and GCeq, the gradient of ceq(x). Note that by checking the value of nargout the function can avoid computing GC and GCeq when nonlcon is called with only two output arguments (in the case where the optimization algorithm only needs the values of c and ceq but not GC and GCeq).

Note Because the functions in Optimization Toolbox only accept inputs of type double, user-supplied objective and nonlinear constraint functions must return outputs of type double.

"Avoiding Global Variables via Anonymous and Nested Functions" on page 2-20 explains how to parameterize the nonlinear constraint function nonlcon, if necessary.

```
function [c,ceq,GC,GCeq] = mycon(x)
c = ... % Nonlinear inequalities at x
ceq = ... % Nonlinear equalities at x
if nargout > 2 % nonlcon called with 4 outputs
GC = ... % Gradients of the inequalities
GCeq = ... % Gradients of the equalities
end
```

If nonlcon returns a vector c of m components and x has length n, where n is the length of x0, then the gradient GC of c(x) is an n-by-m matrix, where GC(i,j) is the partial derivative of c(j) with respect to x(i) (i.e., the jth column of GC is the gradient of the jth inequality constraint c(j)). Likewise, if ceq has p components, the gradient GCeq of ceq(x) is an n-by-p matrix, where GCeq(i,j) is the partial derivative of ceq(j) with respect to x(i) (i.e., the jth column of GCeq is the gradient of the jth equality constraint ceq(j)).

options "Options" on page 8-42 provides the function-specific details for the options values.

fmincon

Output Arguments	"Function Arguments" on page 6-2 contains general descriptions of arguments returned by fmincon. This section provides function-specifi details for exitflag, lambda, and output:		
	exitflag	Integer identifying the reason the algorithm terminated. The following lists the values of exitflag and the corresponding reasons the algorithm terminated.	
		1	First-order optimality conditions were satisfied to the specified tolerance.
		2	Change in x was less than the specified tolerance.
		3	Change in the objective function value was less than the specified tolerance.
		4	Magnitude of the search direction was less than the specified tolerance and constraint violation was less than options.TolCon.
		5	Magnitude of directional derivative was less than the specified tolerance and constraint violation was less than options.TolCon.
		0	Number of iterations exceeded options.MaxIter or number of function evaluations exceeded options.FunEvals.
		- 1	Algorithm was terminated by the output function.
		-2	No feasible point was found.

grad	Gradient at x		
hessian	Hessian at x		
lambda	Structure containing the Lagrange multipliers at the solution x (separated by constraint type). The fields of the structure are		
	lower	Lower bounds 1b	
	upper	Upper bounds ub	
	ineqlin	Linear inequalities	
	eqlin	Linear equalities	
	ineqnonlin	Nonlinear inequalities	
	eqnonlin	Nonlinear equalities	
output	Structure containing information about the optimization. The fields of the structure are		
	iterations	Number of iterations taken	
	funcCount	Number of function evaluations	
	algorithm	Algorithm used.	
	cgiterations	Number of PCG iterations (large-scale algorithm only)	

stepsize	Final step size taken (medium-scale algorithm only)
firstorderopt	Measure of first-order optimality
	For large-scale bound constrained problems, the first-order optimality is the infinity norm of $v.*g$, where v is defined as in "Box Constraints" on page 4-10, and g is the gradient.
	For large-scale problems with only linear equalities, the first-order optimality is the infinity norm of the <i>projected</i> gradient (i.e., the gradient projected onto the nullspace of Aeq).

Hessian

fmincon computes the output argument hessian as follows:

- When using the medium-scale algorithm, the function computes a quasi-Newton approximation to the Hessian of the Lagrangian at x.
- When using the large-scale algorithm, the function uses
 - options.Hessian, if you supply it, to compute the Hessian at x.
 - A finite-difference approximation to the Hessian at x, if you supply only the gradient. Note that because the large-scale algorithm does not take nonlinear constraints, the Hessian of the Lagrangian is the same as the Hessian of the objective function.
- **Options** Optimization options used by fmincon. Some options apply to all algorithms, some are only relevant when you are using the large-scale algorithm, and others are only relevant when you are using the medium-scale algorithm. You can use optimset to set or change

the values of these fields in the options structure options. See "Optimization Options" on page 6-8 for detailed information.

The LargeScale option specifies a preference for which algorithm to use. It is only a preference because certain conditions must be met to use the large-scale algorithm. For fmincon, you must provide the gradient (see the preceding description of fun to see how) or else the medium-scale algorithm is used:

LargeScale Use the large-scale algorithm if possible when set to 'on'. Use the medium-scale algorithm when set to 'off'.

Medium-Scale and Large-Scale Algorithms

These options are used by both the medium-scale and large-scale algorithms:

DerivativeCheck	Compare user-supplied derivatives (gradients of the objective and constraints) to finite-differencing derivatives.
Diagnostics	Display diagnostic information about the function to be minimized.
DiffMaxChange	Maximum change in variables for finite differencing.
DiffMinChange	Minimum change in variables for finite differencing.
Display	Level of display. 'off' displays no output; 'iter' displays output at each iteration; 'notify' displays output only if the function does not converge;'final' (default) displays just the final output.
FunValCheck	Check whether objective function values are valid. 'on' displays an error when the objective function returns a value that is complex, Inf, or NaN. 'off' displays no error.

GradObj	Gradient for the objective function defined by the user. See the preceding description of fun to see how to define the gradient in fun. You must provide the gradient to use the large-scale method. It is optional for the medium-scale method.
MaxFunEvals	Maximum number of function evaluations allowed.
MaxIter	Maximum number of iterations allowed.
OutputFcn	Specify one or more user-defined functions that an optimization function calls at each iteration. See "Output Function" on page 6-16.
PlotFcns	Plots various measures of progress while the algorithm executes, select from predefined plots or write your own. Specifying @optimplotx plots the current point; @optimplotfunccount plots the function count; @optimplotfval plots the function value; @optimplotconstrviolation plots the maximum constraint violation; @optimplotstepsize plots the step size; @optimplotfirstorderopt plots the first-order of optimality.
TolFun	Termination tolerance on the function value.
TolCon	Termination tolerance on the constraint violation.
TolX	Termination tolerance on x.
TypicalX	Typical x values.

Large-Scale Algorithm Only

These options are used only by the large-scale algorithm:

Hessian	If 'on', fmincon uses a user-defined Hessian (defined in fun), or Hessian information (when using HessMult), for the objective function. If 'off', fmincon approximates the Hessian using finite differences.
HessMult	Function handle for Hessian multiply function. For large-scale structured problems, this function computes the Hessian matrix product H*Y without actually forming H. The function is of the form
	<pre>W = hmfun(Hinfo,Y,p1,p2,)</pre>
	where Hinfo and possibly the additional parameters p1,p2, contain the matrices used

The first argument must be the same as the third argument returned by the objective function fun, for example by

[f,g,Hinfo] = fun(x)

to compute H*Y.

	Y is a matrix that has the same number of rows as there are dimensions in the problem. $W =$ H*Y although H is not formed explicitly. fminunc uses Hinfo to compute the preconditioner. The optional parameters p1, p2, can be any additional parameters needed by hmfun. See "Avoiding Global Variables via Anonymous and Nested Functions" on page 2-20 for information on how to supply values for the parameters.
	Note 'Hessian' must be set to 'on' for Hinfo to be passed from fun to hmfun.
	See "Nonlinear Minimization with a Dense but Structured Hessian and Equality Constraints" on page 2-61 for an example.
HessPattern	Sparsity pattern of the Hessian for finite differencing. If it is not convenient to compute the sparse Hessian matrix H in fun, the large-scale method in fmincon can approximate H via sparse finite differences (of the gradient) provided the <i>sparsity structure</i> of H—i.e., locations of the nonzeros—is supplied as the value for HessPattern. In the worst case, if the structure is unknown, you can set HessPattern to be a dense matrix and a full finite-difference approximation is computed at each iteration (this is the default). This can be very expensive for large problems, so it is usually worth the effort to determine the sparsity structure.
MaxPCGIter	Maximum number of PCG (preconditioned conjugate gradient) iterations (see the <i>Algorithm</i> section following).

PrecondBandWidth	Upper bandwidth of preconditioner for PCG. By default, diagonal preconditioning is used (upper bandwidth of 0). For some problems, increasing the bandwidth reduces the number of PCG iterations. Setting PrecondBandWidth to 'Inf' uses a direct factorization (Cholesky) rather than the conjugate gradients (CG). The direct factorization is computationally more expensive than CG, but produces a better quality step towards the solution.
TolPCG	Termination tolerance on the PCG iteration.

Medium-Scale Algorithm Only

These options are used only by the medium-scale algorithm:

MaxSQPIter	Maximum number of SQP iterations allowed.
RelLineSrchBnd	Relative bound (a real nonnegative scalar value) on the line search step length such that the total displacement in x satisfies $ \Delta x(i) \le relLineSrchBnd \times max(x(i) , \sharp ypicalx(i))$. This option provides control over the magnitude of the displacements in x for cases in which the solver takes steps that are considered too large.
RelLineSrchBndDuration	Number of iterations for which the bound specified in RelLineSrchBnd should be active (default is 1).

Examples Find values of x that minimize $f(x) = -x_1x_2x_3$, starting at the point x = [10; 10; 10] and subject to the constraints:

 $0 \le x_1 + 2x_2 + 2x_3 \le 72$

First, write an M-file that returns a scalar value ${\tt f}$ of the function evaluated at ${\tt x}.$

function f = myfun(x)f = -x(1) * x(2) * x(3);

Then rewrite the constraints as both less than or equal to a constant,

 $\begin{array}{l} -x_1 - 2x_2 - 2x_3 \leq 0 \\ x_1 + 2x_2 + 2x_3 \leq 72 \end{array}$

Since both constraints are linear, formulate them as the matrix inequality $A \cdot x \leq b$ where

$$A = \begin{bmatrix} -1 & -2 & -2 \\ 1 & 2 & 2 \end{bmatrix} \qquad b = \begin{bmatrix} 0 \\ 72 \end{bmatrix}$$

Next, supply a starting point and invoke an optimization routine.

x0 = [10; 10; 10]; % Starting guess at the solution
[x,fval] = fmincon(@myfun,x0,A,b)

After 66 function evaluations, the solution is

x = 24.0000 12.0000 12.0000

where the function value is

fval = -3.4560e+03

and linear inequality constraints evaluate to be less than or equal to 0.

A*x-b= -72 0

Notes

Large-Scale Optimization

To use the large-scale method, you must

- Supply the gradient in fun
- Set GradObj to 'on' in options

- Specify the feasible region using one, but not both, of the following types of constraints:
 - Upper and lower bounds constraints.
 - Linear equality constraints, in which the equality constraint matrix Aeq cannot have more rows than columns. Aeq is typically sparse.

You cannot use inequality constraints with the large-scale algorithm. If the preceding conditions are not met, fmincon reverts to the medium-scale algorithm.

The function fmincon returns a warning if no gradient is provided and the LargeScale option is not 'off'. fmincon permits g(x) to be an approximate gradient but this option is not recommended; the numerical behavior of most optimization methods is considerably more robust when the true gradient is used. See Large-Scale Problem Coverage and Requirements on page 2-42 for more information on what problem formulations are covered and what information you must be provide.

The large-scale method in fmincon is most effective when the matrix of second derivatives, i.e., the Hessian matrix H(x), is also computed. However, evaluation of the true Hessian matrix is not required. For example, if you can supply the Hessian sparsity structure (using the HessPattern option in options), fmincon computes a sparse finite-difference approximation to H(x).

If x0 is not strictly feasible, fmincon chooses a new strictly feasible (centered) starting point.

If components of x have no upper (or lower) bounds, then fmincon prefers that the corresponding components of ub (or lb) be set to Inf (or -Inf for lb) as opposed to an arbitrary but very large positive (or negative in the case of lower bounds) number.

Several aspects of linearly constrained minimization should be noted:

- A dense (or fairly dense) column of matrix Aeq can result in considerable fill and computational cost.
- fmincon removes (numerically) linearly dependent rows in Aeq; however, this process involves repeated matrix factorizations and therefore can be costly if there are many dependencies.
- Each iteration involves a sparse least-squares solution with matrix

 $\overline{Aeq} = Aeq^T R^{-T}$

where R^T is the Cholesky factor of the preconditioner. Therefore, there is a potential conflict between choosing an effective preconditioner and minimizing fill in \overline{Aeq} .

Medium-Scale Optimization

Better numerical results are likely if you specify equalities explicitly, using Aeq and beq, instead of implicitly, using 1b and ub.

If equality constraints are present and dependent equalities are detected and removed in the quadratic subproblem, 'dependent' is displayed under the Procedures heading (when you ask for output by setting the Display option to 'iter'). The dependent equalities are only removed when the equalities are consistent. If the system of equalities is not consistent, the subproblem is infeasible and 'infeasible' is displayed under the Procedures heading.

Algorithm Large-Scale Optimization

The large-scale algorithm is a subspace trust region method and is based on the interior-reflective Newton method described in [1] and [2]. Each iteration involves the approximate solution of a large linear system using the method of preconditioned conjugate gradients (PCG). See the trust region and preconditioned conjugate gradient method descriptions in Chapter 4, "Large-Scale Algorithms".

Medium-Scale Optimization

fmincon uses a sequential quadratic programming (SQP) method. In this method, the function solves a quadratic programming (QP)

subproblem at each iteration. An estimate of the Hessian of the Lagrangian is updated at each iteration using the BFGS formula (see fminunc and references [7] and [8]).

A line search is performed using a merit function similar to that proposed by [4], [5], and [6]. The QP subproblem is solved using an active set strategy similar to that described in [3]. A full description of this algorithm is found in "Constrained Optimization" on page 3-29 in Chapter 3, "Standard Algorithms".

See also "SQP Implementation" on page 3-32 for more details on the algorithm used.

Limitations fmincon only handles real variables.

fmincon is a gradient-based method that is designed to work on problems where the objective and constraint functions are both continuous and have continuous first derivatives.

fmincon might only give local solutions.

When the problem is infeasible, fmincon attempts to minimize the maximum constraint value.

The objective function and constraint function must be real-valued; that is, they cannot return complex values.

The large-scale method does not allow equal upper and lower bounds. For example, if lb(2) == ub(2), then fmincon gives this error:

Equal upper and lower bounds not permitted in this large-scale method. Use equality constraints and the medium-scale method instead.

If you have only equality constraints, you can still use the large-scale method. But if you have both equalities and bounds, you must use the medium-scale method.

References	[1] Coleman, T.F. and Y. Li, "An Interior, Trust Region Approach
	for Nonlinear Minimization Subject to Bounds," SIAM Journal on
	Optimization, Vol. 6, pp. 418-445, 1996.

[2] Coleman, T.F. and Y. Li, "On the Convergence of Reflective Newton Methods for Large-Scale Nonlinear Minimization Subject to Bounds," *Mathematical Programming*, Vol. 67, Number 2, pp. 189-224, 1994.

[3] Gill, P.E., W. Murray, and M.H. Wright, *Practical Optimization*, London, Academic Press, 1981.

[4] Han, S.P., "A Globally Convergent Method for Nonlinear Programming," Vol. 22, *Journal of Optimization Theory and Applications*, p. 297, 1977.

[5] Powell, M.J.D., "A Fast Algorithm for Nonlinearly Constrained Optimization Calculations," *Numerical Analysis*, ed. G.A. Watson, *Lecture Notes in Mathematics*, Springer Verlag, Vol. 630, 1978.

[6] Powell, M.J.D., "The Convergence of Variable Metric Methods For Nonlinearly Constrained Optimization Calculations," *Nonlinear Programming 3* (O.L. Mangasarian, R.R. Meyer, and S.M. Robinson, eds.), Academic Press, 1978.

See Also @ (function_handle), fminbnd, fminsearch, fminunc, optimsetoptimtool

Purpose	Solve minimax constraint problem		
Equation	Finds the minimum of a problem specified by		
	$\begin{array}{ll} \min_{x} \max_{\{F_i\}} \{F_i(x)\} & \text{such that} & c(x) \leq 0\\ ceq(x) = 0\\ A \cdot x \leq b\\ Aeq \cdot x = beq\\ lb \leq x \leq ub \end{array}$ where x, b, beq, lb, and ub are vectors, A and Aeq are matrices, and $a(x) = aag(x)$ and $F(x)$ are functions that return vectors $F(x) = a(x)$ and		
	c(x), $ceq(x)$, and $F(x)$ are functions that return vectors. $F(x)$, $c(x)$, and $ceq(x)$ can be nonlinear functions.		
Syntax	<pre>x = fminimax(fun,x0) x = fminimax(fun,x0,A,b) x = fminimax(fun,x,A,b,Aeq,beq) x = fminimax(fun,x,A,b,Aeq,beq,lb,ub) x = fminimax(fun,x0,A,b,Aeq,beq,lb,ub,nonlcon) x = fminimax(fun,x0,A,b,Aeq,beq,lb,ub,nonlcon,options) [x,fval] = fminimax() [x,fval,maxfval] = fminimax() [x,fval,maxfval,exitflag] = fminimax() [x,fval,maxfval,exitflag,output] = fminimax() [x,fval,maxfval,exitflag,output,lambda] = fminimax()</pre>		
Description	fminimax minimizes the worst-case value of a set of multivariable functions, starting at an initial estimate. This is generally referred to as the <i>minimax</i> problem.		
	x = fminimax(fun, x0) starts at x0 and finds a minimax solution x to the functions described in fun.		
	$x = fminimax(fun,x0,A,b)$ solves the minimax problem subject to the linear inequalities $A*x \le b$.		

x = fminimax(fun,x,A,b,Aeq,beq) solves the minimax problem subject to the linear equalities Aeq*x = beq as well. Set A=[] and b=[] if no inequalities exist.

x = fminimax(fun,x,A,b,Aeq,beq,lb,ub) defines a set of lower and upper bounds on the design variables in x, so that the solution is always in the range lb <= x <= ub.

x = fminimax(fun,x0,A,b,Aeq,beq,lb,ub,nonlcon) subjects the minimax problem to the nonlinear inequalities c(x) or equality constraints ceq(x) defined in nonlcon. fminimax optimizes such that c(x) <= 0 and ceq(x) = 0. Set lb=[] and/or ub=[] if no bounds exist.</pre>

x = fminimax(fun, x0, A, b, Aeq, beq, lb, ub, nonlcon, options)minimizes with the optimization options specified in the structure options. Use optimset to set these options.

[x,fval] = fminimax(...) returns the value of the objective function fun at the solution x.

[x,fval,maxfval] = fminimax(...) returns the maximum of the
objective functions in the input fun evaluated at the solution x.

[x,fval,maxfval,exitflag] = fminimax(...) returns a value exitflag that describes the exit condition of fminimax.

[x,fval,maxfval,exitflag,output] = fminimax(...) returns a structure output with information about the optimization.

[x,fval,maxfval,exitflag,output,lambda] = fminimax(...)
returns a structure lambda whose fields contain the Lagrange
multipliers at the solution x.

"Avoiding Global Variables via Anonymous and Nested Functions" on page 2-20 explains how to parameterize the objective function fun, if necessary.

Note If the specified input bounds for a problem are inconsistent, the output x is x0 and the output fval is [].

Input"Function Arguments" on page 6-2 contains general descriptions of
arguments passed into fminimax. This section provides function-specific
details for fun, nonlcon, and options:

fun The function to be minimized. fun is a function that accepts a vector x and returns a vector F, the objective functions evaluated at x. The function fun can be specified as a function handle for an M-file function

```
x = fminimax(@myfun,x0)
```

where myfun is a MATLAB function such as

```
function F = myfun(x)
F = ... % Compute function values at x
```

fun can also be a function handle for an anonymous function.

```
x = fminimax(@(x)sin(x.*x),x0);
```

If the user-defined values for x and F are matrices, they are converted to a vector using linear indexing.

To minimize the worst case absolute values of any of the elements of the vector F(x) (i.e., min{max abs{F(x)}}), partition those objectives into the first elements of F and use optimset to set the MinAbsMax option to be the number of such objectives.

If the gradient of the objective function can also be computed *and* the GradObj option is 'on', as set by

```
options = optimset('GradObj','on')
```

then the function fun must return, in the second output argument, the gradient value G, a matrix, at x. Note that by checking the value of nargout, the function can avoid computing G when myfun is called with only one output argument (in the case where the optimization algorithm only needs the value of F but not G).

```
function [F,G] = myfun(x)
F = ... % Compute the function values at x
if nargout > 1 % Two output arguments
   G = ... % Gradients evaluated at x
end
```

nonlcon The gradient consists of the partial derivative dF/dx of each F at the point
x. If F is a vector of length m and x has length n, where n is the length of x0,
then the gradient G of F(x) is an n-by-m matrix where G(i,j) is the partial
derivative of F(j) with respect to x(i) (i.e., the jth column of G is the gradient
of the jth objective function F(j).

The function that computes the nonlinear inequality constraints $c(x) \le 0$ and nonlinear equality constraints ceq(x) = 0. The function nonlcon accepts a vector x and returns two vectors c and ceq. The vector c contains the nonlinear inequalities evaluated at x, and ceq contains the nonlinear equalities evaluated at x. The function nonlcon can be specified as a function handle.

x = fminimax(@myfun,x0,A,b,Aeq,beq,lb,ub,@mycon)

where mycon is a MATLAB function such as

function [c,ceq] = mycon(x)
c = ... % Compute nonlinear inequalities at x
ceq = ... % Compute nonlinear equalities at x

If the gradients of the constraints can also be computed and the GradConstroption is 'on', as set by

```
options = optimset('GradConstr','on')
```

then the function nonlcon must also return, in the third and fourth output arguments, GC, the gradient of c(x), and GCeq, the gradient of ceq(x). Note that by checking the value of nargout the function can avoid computing GC and GCeq when nonlcon is called with only two output arguments (in the case where the optimization algorithm only needs the values of c and ceq but not GC and GCeq).

```
function [c,ceq,GC,GCeq] = mycon(x)
c = ... % Nonlinear inequalities at x
ceq = ... % Nonlinear equalities at x
if nargout > 2 % nonlcon called with 4 outputs
GC = ... % Gradients of the inequalities
GCeq = ... % Gradients of the equalities
end
```

If nonlcon returns a vector c of m components and x has length n, where n is the length of x0, then the gradient GC of c(x) is an n-by-m matrix, where GC(i,j) is the partial derivative of c(j) with respect to x(i) (i.e., the jth column of GC is the gradient of the jth inequality constraint c(j)). Likewise, if ceq has p components, the gradient GCeq of ceq(x) is an n-by-p matrix, where GCeq(i,j) is the partial derivative of ceq(j) with respect to x(i) (i.e., the jth column of GC eq is the gradient of the jth equality constraint ceq(j)).

Note Because the functions in Optimization Toolbox only accept inputs of type double, user-supplied objective and nonlinear constraint functions must return outputs of type double.

"Avoiding Global Variables via Anonymous and Nested Functions" on page 2-20 explains how to parameterize the nonlinear constraint function nonlcon, if necessary.

"Options" on page 8-61 provides the function-specific details for the options options values.

Output Arguments

"Function Arguments" on page 6-2 contains general descriptions of arguments returned by fminimax. This section provides function-specific details for exitflag, lambda, maxfval, and output:

exitflag Integer identifying the reason the algorithm terminated. The following lists the values of exitflag and the corresponding reasons the algorithm terminated:

0

- 1 Function converged to a solution x.
- 4 Magnitude of the search direction less than the specified tolerance and constraint violation less than options.TolCon.
- 5 Magnitude of directional derivative less than the specified tolerance and constraint violation less than options.TolCon.
 - Number of iterations exceeded options.MaxIter or number of function evaluations exceeded options.FunEvals.
- 1 Algorithm was terminated by the output function.
- -2 No feasible point was found.

	lambda	Structure containing the Lagrange multipliers at the solution x (separated by constraint type). The fields of the structure are		
		lower	Lower bounds 1b	
		upper	Upper bounds ub	
		ineqlin	Linear inequalities	
		eqlin	Linear equalities	
		ineqnonlin	Nonlinear inequalities	
max		eqnonlin	Nonlinear equalities	
	maxfval		he function values he solution x, that is, x{fun(x)}.	
	output		aining information about the The fields of the structure are	
		iterations	Number of iterations taken.	
		funcCount	Number of function evaluations.	
		algorithm	Algorithm used.	
Options	Optimization options used by fminimax. You can use optimset to set or change the values of these fields in the options structure options. See "Optimization Options" on page 6-8 for detailed information.			
	DerivativeCheck	(gradients	user-supplied derivatives s of the objective or constraints) ifferencing derivatives.	
	Diagnostics		iagnostic information about on to be minimized or solved.	

DiffMaxChange	Maximum change in variables for finite-difference gradients.
DiffMinChange	Minimum change in variables for finite-difference gradients.
Display	Level of display. 'off' displays no output; 'iter' displays output at each iteration; 'notify' displays output only if the function does not converge;'final' (default) displays just the final output.
FunValCheck	Check whether objective function and constraints values are valid. 'on' displays an error when the objective function or constraints return a value that is complex, Inf, or NaN. 'off' displays no error.
GradConstr	Gradient for the user-defined constraints. See the preceding description of nonlcon to see how to define the gradient in nonlcon.
GradObj	Gradient for the user-defined objective function. See the preceding description of fun to see how to define the gradient in fun.
MaxFunEvals	Maximum number of function evaluations allowed.
MaxIter	Maximum number of iterations allowed.
MaxSQPIter	Maximum number of SQP iterations allowed.

MeritFunction	Use the goal attainment/minimax merit function if set to 'multiobj'. Use the fmincon merit function if set to 'singleobj'.
MinAbsMax	Number of $F(x)$ to minimize the worst case absolute values.
OutputFcn	Specify one or more user-defined functions that are called after each iteration of an optimization (medium scale algorithm only). See "Output Function" on page 6-16.
PlotFcns	Plots various measures of progress while the algorithm executes, select from predefined plots or write your own. Specifying @optimplotx plots the current point; @optimplotfunccount plots the function count; @optimplotfval plots the function value; @optimplotconstrviolation plots the maximum constraint violation; @optimplotstepsize plots the step size; @optimplotfirstorderopt plots the first-order of optimality.
RelLineSrchBnd	Relative bound (a real nonnegative scalar value) on the line search step length such that the total displacement in x satisfies $ \Delta x(i) \leq \text{relLineSrchBnd} \times max(x(i) , typicalx(i))$ This option provides control over the magnitude of the displacements in x for cases in which the solver takes steps that are considered too large.

RelLineSrchBndDuration	Number of iterations for which the bound specified in RelLineSrchBnd should be active (default is 1).
TolCon	Termination tolerance on the constraint violation.
TolFun	Termination tolerance on the function value.
TolX	Termination tolerance on x.

Examples Find values of x that minimize the maximum value of

$$\left[\begin{array}{c} f_1(x) \;,\; f_2(x) \;,\; f_3(x) \;,\; f_4(x) \;,\; f_5(x) \end{array} \right]$$

where

$$\begin{split} f_1(x) &= 2x_1^2 + x_2^2 - 48x_1 - 40x_2 + 304 \\ f_2(x) &= -x_2^2 - 3x_2^2 \\ f_3(x) &= x_1 + 3x_2 - 18 \\ f_4(x) &= -x_1 - x_2 \\ f_5(x) &= x_1 + x_2 - 8. \end{split}$$

First, write an M-file that computes the five functions at x.

function f = myfun(x) f(1)= $2*x(1)^2+x(2)^2-48*x(1)-40*x(2)+304$; % Objectives f(2)= $-x(1)^2 - 3*x(2)^2$; f(3)= x(1) + 3*x(2) - 18; f(4)= -x(1) - x(2); f(5)= x(1) + x(2) - 8;

Next, invoke an optimization routine.

x0 = [0.1; 0.1]; % Make a starting guess at solution
[x,fval] = fminimax(@myfun,x0)

After seven iterations, the solution is

```
x =
    4.0000
    4.0000
fval =
    0.0000 -64.0000 -2.0000 -8.0000 -0.0000
```

Notes You can set the number of objectives for which the worst case absolute values of F are minimized in the MinAbsMax option using optimset. You should partition these objectives into the first elements of F.

For example, consider the preceding problem, which requires finding values of x that minimize the maximum absolute value of

$$\left[f_1(x) \;,\; f_2(x) \;,\; f_3(x) \;,\; f_4(x) \;,\; f_5(x) \right]$$

Solve this problem by invoking fminimax with the commands

```
x0 = [0.1; 0.1]; % Make a starting guess at the solution
options = optimset('MinAbsMax',5); % Minimize abs. values
[x,fval] = fminimax(@myfun,x0,...
[],[],[],[],[],[],[],options);
```

After seven iterations, the solution is

If equality constraints are present, and dependent equalities are detected and removed in the quadratic subproblem, 'dependent' is displayed under the Procedures heading (when the Display option is

	set to 'iter'). The dependent equalities are only removed when the equalities are consistent. If the system of equalities is not consistent, the subproblem is infeasible and 'infeasible' is displayed under the Procedures heading.
Algorithm	fminimax internally reformulates the minimax problem into an equivalent Nonlinear Linear Programming problem by appending additional (reformulation) constraints of the form $F_i(x) \leq \gamma$ to the constraints given in "Equation" on page 8-54, and then minimizing γ over x. fminimax uses a sequential quadratic programming (SQP) method [1] to solve this problem.
	Modifications are made to the line search and Hessian. In the line search an exact merit function (see [2] and [4]) is used together with the merit function proposed by [3] and [5]. The line search is terminated when either merit function shows improvement. The function uses a modified Hessian that takes advantage of the special structure of this problem. Using optimset to set the MeritFunction option to 'singleobj' uses the merit function and Hessian used in fmincon.
	See also "SQP Implementation" on page 3-32 for more details on the algorithm used and the types of procedures printed under the Procedures heading when you set the Display option to 'iter'.
Limitations	The function to be minimized must be continuous. fminimax might only give local solutions.
References	 Brayton, R.K., S.W. Director, G.D. Hachtel, and L.Vidigal, "A New Algorithm for Statistical Circuit Design Based on Quasi-Newton Methods and Function Splitting," <i>IEEE Trans. Circuits and Systems</i>, Vol. CAS-26, pp. 784-794, Sept. 1979.
	[2] Grace, A.C.W., "Computer-Aided Control System Design Using Optimization Techniques," Ph.D. Thesis, University of Wales, Bangor, Gwynedd, UK, 1989.

[3] Han, S.P., "A Globally Convergent Method For Nonlinear Programming," *Journal of Optimization Theory and Applications*, Vol. 22, p. 297, 1977.

[4] Madsen, K. and H. Schjaer-Jacobsen, "Algorithms for Worst Case Tolerance Optimization," *IEEE Trans. of Circuits and Systems*, Vol. CAS-26, Sept. 1979.

[5] Powell, M.J.D., "A Fast Algorithm for Nonlineary Constrained Optimization Calculations," *Numerical Analysis*, ed. G.A. Watson, *Lecture Notes in Mathematics*, Vol. 630, Springer Verlag, 1978.

See Also @(function_handle), fgoalattain, lsqnonlin, optimset, optimtool

fminsearch

Purpose	Find minimum of unconstrained multivariable function using derivative-free method
Equation	Finds the minimum of a problem specified by $\min_{x} f(x)$ where x is a vector and $f(x)$ is a function that returns a scalar.
Syntax	<pre>x = fminsearch(fun,x0) x = fminsearch(fun,x0,options) [x,fval] = fminsearch() [x,fval,exitflag] = fminsearch() [x,fval,exitflag,output] = fminsearch()</pre>
Description	fminsearch attempts to find a minimum of a scalar function of several variables, starting at an initial estimate. This is generally referred to as <i>unconstrained nonlinear optimization</i> .
	x = fminsearch(fun, x0) starts at the point x0 and attempts to find a local minimum x of the function described in fun. fun is a function handle for either an M-file function or an anonymous function. x0 can be a scalar, vector, or matrix.
	x = fminsearch(fun, x0, options) minimizes with the optimization options specified in the structure options. Use optimset to set these options.
	[x,fval] = fminsearch() returns in fval the value of the objective function fun at the solution x.
	<pre>[x,fval,exitflag] = fminsearch() returns a value exitflag that describes the exit condition of fminsearch.</pre>
	[x,fval,exitflag,output] = fminsearch() returns a structure output that contains information about the optimization.
	"Avoiding Global Variables via Anonymous and Nested Functions" on page 2-20 explains how to parameterize the objective function fun, if necessary.

Input Arguments	"Function Arguments" on page 6-2 contains general descriptions of arguments passed into fminsearch. This section provides function-specific details for fun and options:		
	fun	The function to be minimized. fun is a function handle for a function that accepts a vector x and returns a scalar f, the objective function evaluated at x. The function fun can be specified as a function handle for an M-file function	
		<pre>x = fminsearch(@myfun,x0)</pre>	
		where myfun is a MATLAB function such as	
		<pre>function f = myfun(x) f = % Compute function value at x</pre>	
		fun can also be a function handle for an anonymous function, such as	
		<pre>x = fminsearch(@(x)norm(x)^2,x0,A,b);</pre>	
	options	"Options" on page 8-70 provides the function-specific details for the options values.	
Output Arguments	"Function Arguments" on page 6-2 contains general descriptions of arguments returned by fminsearch. This section provides function-specific details for exitflag and output:		
	exitflag	 Integer identifying the reason the algorithm terminated. The following lists the values of exitflag and the corresponding reasons the algorithm terminated. The function converged to a solution x. 	

Options

	0	Number of iterations exceeded options.MaxIter or number of function evaluations exceeded options.FunEvals.
	- 1	The algorithm was terminated by the output function.
output		taining information about the The fields of the structure are
	algorithm	Algorithm used
	funcCount	Number of function evaluations
	iterations	Number of iterations
	message	Exit message
or change the v See "Optimizati	alues of these f on Options" on	fminsearch. You can use optimset to set ields in the options structure options. page 6-8 for detailed information.
Display	'iter' 'final 'notif	<pre>f display. 'off' displays no output; displays output at each iteration; ' displays just the final output; y ' (default) displays output only if the n does not converge.</pre>
FunValCheck	constra error w return	whether objective function and ints values are valid. 'on' displays an hen the objective function or constraints a value that is complex or NaN. 'off' fault) displays no error.
MaxFunEvals	Maxim allowed	um number of function evaluations l.
MaxIter	Maxim	um number of iterations allowed.

OutputFcn	Specify one or more user-defined functions that an optimization function calls at each iteration. See "Output Function" on page 6-16.
PlotFcns	Plots various measures of progress while the algorithm executes, select from predefined plots or write your own. Specifying @optimplotx plots the current point; @optimplotfunccount plots the function count; @optimplotfval plots the function value.
TolFun	Termination tolerance on the function value.
TolX	Termination tolerance on x.

Examples Example 1

A classic test example for multidimensional minimization is the Rosenbrock banana function

$$f(x) = 100(x_2 - x_1^2)^2 + (1 - x_1)^2$$

The minimum is at (1,1) and has the value 0. The traditional starting point is (-1.2,1). The anonymous function shown here defines the function and returns a function handle called banana:

```
banana = @(x)100*(x(2)-x(1)^2)^2+(1-x(1))^2;
```

Pass the function handle to fminsearch:

[x,fval] = fminsearch(banana,[-1.2, 1])

This produces

```
x =
1.0000 1.0000
fval =
```

8.1777e-010

This indicates that the minimizer was found to at least four decimal places with a value near zero.

Example 2

If fun is parameterized, you can use anonymous functions to capture the problem-dependent parameters. For example, suppose you want to minimize the objective function myfun defined by the following M-file function.

function f = myfun(x,a)f = x(1)² + a*x(2)²;

Note that myfun has an extra parameter a, so you cannot pass it directly to fminsearch. To optimize for a specific value of a, such as a = 1.5.

1 Assign the value to a.

a = 1.5; % define parameter first

2 Call fminsearch with a one-argument anonymous function that captures that value of a and calls myfun with two arguments:

```
x = fminsearch(@(x) myfun(x,a),0,1)
```

Example 3

You can modify the first example by adding a parameter a to the second term of the banana function:

$$f(x) = 100(x_2 - x_1^2)^2 + (a - x_1)^2$$

This changes the location of the minimum to the point $[a,a^2]$. To minimize this function for a specific value of a, for example a = sqrt(2), create a one-argument anonymous function that captures the value of a.

a = sqrt(2);banana = @(x)100*(x(2)-x(1)^2)^2+(a-x(1))^2;

Then the statement

```
[x,fval] = fminsearch(banana, [-1.2, 1], ...
optimset('TolX',1e-8));
```

seeks the minimum [sqrt(2), 2] to an accuracy higher than the default on x.

Algorithms fminsearch uses the simplex search method of [1]. This is a direct search method that does not use numerical or analytic gradients as in fminunc.

If n is the length of x, a simplex in n-dimensional space is characterized by the n+1 distinct vectors that are its vertices. In two-space, a simplex is a triangle; in three-space, it is a pyramid. At each step of the search, a new point in or near the current simplex is generated. The function value at the new point is compared with the function's values at the vertices of the simplex and, usually, one of the vertices is replaced by the new point, giving a new simplex. This step is repeated until the diameter of the simplex is less than the specified tolerance.

fminsearch is generally less efficient than fminunc for problems of order greater than two. However, when the problem is highly discontinuous, fminsearch might be more robust.

Limitations fminsearch solves nondifferentiable problems and can often handle discontinuity, particularly if it does not occur near the solution. fminsearch might only give local solutions.

fminsearch only minimizes over the real numbers, that is, x must only consist of real numbers and f(x) must only return real numbers. When x has complex variables, they must be split into real and imaginary parts.

fminsearch

Notes	fminsearch is not the preferred choice for solving problems that are sums of squares, that is, of the form
	$\min_{x} (f(x)) = f_1(x)^2 + f_2(x)^2 + f_3(x)^2 + \dots + f_m(x)^2$
	Instead use the lsqnonlin function, which has been optimized for problems of this form.
References	[1] Lagarias, J. C., J. A. Reeds, M. H. Wright, and P. E. Wright, "Convergence Properties of the Nelder-Mead Simplex Method in Low Dimensions," <i>SIAM Journal of Optimization</i> , Vol. 9, Number 1, pp. 112–147, 1998.
See Also	<pre>@ (function_handle), fminbnd, fminunc, optimset, optimtool, anonymous functions</pre>

Purpose	Find minimum of unconstrained multivariable function
Equation	Finds the minimum of a problem specified by $\min_{x} f(x)$ where x is a vector and $f(x)$ is a function that returns a scalar.
Syntax	<pre>x = fminunc(fun,x0) x = fminunc(fun,x0,options) [x,fval] = fminunc() [x,fval,exitflag] = fminunc() [x,fval,exitflag,output] = fminunc() [x,fval,exitflag,output,grad] = fminunc() [x,fval,exitflag,output,grad,hessian] = fminunc()</pre>
Description	<pre>fminunc attempts to find a minimum of a scalar function of several variables, starting at an initial estimate. This is generally referred to as unconstrained nonlinear optimization. x = fminunc(fun,x0) starts at the point x0 and attempts to find a local minimum x of the function described in fun. x0 can be a scalar, vector, or matrix. x = fminunc(fun,x0,options) minimizes with the optimization options specified in the structure options. Use optimset to set these options. [x,fval] = fminunc() returns in fval the value of the objective function fun at the solution x. [x,fval,exitflag] = fminunc() returns a value exitflag that describes the exit condition. [x,fval,exitflag,output] = fminunc() returns a structure output that contains information about the optimization. [x,fval,exitflag,output,grad] = fminunc() returns in grad the value of the gradient of fun at the solution x.</pre>

fminunc

[x,fval,exitflag,output,grad,hessian] = fminunc(...) returns in hessian the value of the Hessian of the objective function fun at the solution x. See "Hessian" on page 8-80.

"Avoiding Global Variables via Anonymous and Nested Functions" on page 2-20 explains how to parameterize the objective function fun, if necessary.

Input"Function Arguments" on page 6-2 contains general descriptions of
arguments passed into fminunc. This section provides function-specific
details for fun and options:

fun The function to be minimized. fun is a function that accepts a vector x and returns a scalar f, the objective function evaluated at x. The function fun can be specified as a function handle for an M-file function

```
x = fminunc(@myfun,x0)
```

where myfun is a MATLAB function such as

```
function f = myfun(x)
f = ... % Compute function value at x
```

fun can also be a function handle for an anonymous function.

 $x = fminunc(@(x)norm(x)^2,x0);$

If the gradient of fun can also be computed *and* the GradObj option is 'on', as set by

```
options = optimset('GradObj','on')
```

then the function fun must return, in the second output argument, the gradient value g, a vector, at x. Note that by checking the value of nargout the function can avoid computing g when fun is called with only one output argument (in the case where the optimization algorithm only needs the value of f but not g).

```
function [f,g] = myfun(x)
f = ... % Compute the function value at x
if nargout > 1 % fun called with 2 output arguments
g = ... % Compute the gradient evaluated at x
end
```

The gradient is the partial derivatives $\partial f / \partial x$ of f at the point x. That is, the ith component of g is the partial derivative of f with respect to the ith component of x.

If the Hessian matrix can also be computed *and* the Hessian option is 'on', i.e., options = optimset('Hessian', 'on'), then the function fun must return the Hessian value H, a symmetric matrix, at x in a third output argument. Note that by checking the value of nargout you can avoid computing H when fun is called with only one or two output arguments (in the case where the optimization algorithm only needs the values of f and g but not H).

```
function [f,g,H] = myfun(x)
f = ... % Compute the objective function value at x
if nargout > 1 % fun called with two output arguments
g = ... % Gradient of the function evaluated at x
if nargout > 2
H = ... % Hessian evaluated at x
end
end
```

The Hessian matrix is the second partial derivatives matrix of f at the point x. That is, the (i,j)th component of H is the second partial derivative of f with

respect to x_i and x_i , $\partial^2 f / \partial x_i \partial x_j$. The Hessian is by definition a symmetric matrix.

options "Options" on page 8-80 provides the function-specific details for the options values.

Output Arguments

"Function Arguments" on page 6-2 contains general descriptions of arguments returned by fminunc. This section provides function-specific details for exitflag and output:

exitflag	Integer identifying the reason the algorithm terminated. The following lists the values of exitflag and the corresponding reasons the algorithm terminated.		
	1	Magnitude of gradient smaller than the specified tolerance.	
	2	Change in x was smaller than the specified tolerance.	
	3	Change in the objective function value was less than the specified tolerance.	
	0	Number of iterations exceeded options.MaxIter or number of function evaluations exceeded options.FunEvals.	
	- 1	Algorithm was terminated by the output function.	
	-2	Line search cannot find an acceptable point along the current search direction.	
grad	Gradient at x		
hessian	Hessian at x		
output	Structure containing information about the optimization. The fields of the structure are		
	iterations	Number of iterations taken	
	funcCount	Number of function evaluations	
	algorithm	Algorithm used	

cgiterations	Number of PCG iterations (large-scale algorithm only)
stepsize	Final step size taken (medium-scale algorithm only)

Hessian

fminunc computes the output argument hessian as follows:

- When using the medium-scale algorithm, the function computes a finite-difference approximation to the Hessian at x using
 - The gradient grad if you supply it
 - The objective function fun if you do not supply the gradient
- When using the large-scale algorithm, the function uses
 - options.Hessian, if you supply it, to compute the Hessian at x
 - A finite-difference approximation to the Hessian at x, if you supply only the gradient

Options

fminunc uses these optimization options. Some options apply to all algorithms, some are only relevant when you are using the large-scale algorithm, and others are only relevant when you are using the medium-scale algorithm. You can use optimset to set or change the values of these fields in the options structure options. See "Optimization Options" on page 6-8 for detailed information.

The LargeScale option specifies a *preference* for which algorithm to use. It is only a preference, because certain conditions must be met to use the large-scale algorithm. For fminunc, you must provide the gradient (see the preceding description of fun) or else use the medium-scale algorithm:

LargeScale	Use large-scale algorithm if possible when set to
	'on'. Use medium-scale algorithm when set to
	'off'.

Large-Scale and Medium-Scale Algorithms

These options are used by both the large-scale and medium-scale algorithms:

DerivativeCheck	Compare user-supplied derivatives (gradient) to finite-differencing derivatives.
Diagnostics	Display diagnostic information about the function to be minimized.
DiffMaxChange	Maximum change in variables for finite differencing.
DiffMinChange	Minimum change in variables for finite differencing.
Display	Level of display. 'off' displays no output; 'iter' displays output at each iteration; 'notify' displays output only if the function does not converge;'final' (default) displays just the final output.
FunValCheck	Check whether objective function values are valid. 'on' displays an error when the objective function return a value that is complex or NaN. 'off' (the default) displays no error.
GradObj	Gradient for the objective function that you define. See the preceding description of fun to see how to define the gradient in fun.
MaxFunEvals	Maximum number of function evaluations allowed.
MaxIter	Maximum number of iterations allowed.
OutputFcn	Specify one or more user-defined functions that an optimization function calls at each iteration. See "Output Function" on page 6-16.

PlotFcns	Plots various measures of progress while the algorithm executes, select from predefined plots or write your own. Specifying @optimplotx plots the current point; @optimplotfunccount plots the function count; @optimplotfval plots the function value; @optimplotstepsize plots the step size; @optimplotfirstorderopt plots the first-order of optimality.
TolFun	Termination tolerance on the function value.
TolX	Termination tolerance on x.
TypicalX	Typical x values.

Large-Scale Algorithm Only

These options are used only by the large-scale algorithm:

Hessian	If 'on', fminunc uses a user-defined Hessian (defined in fun), or Hessian information (when using HessMult), for the objective function. If 'off', fminunc approximates the Hessian using finite differences.
HessMult	<pre>Function handle for Hessian multiply function. For large-scale structured problems, this function computes the Hessian matrix product H*Y without actually forming H. The function is of the form W = hmfun(Hinfo,Y,p1,p2,)</pre>
	where Hinfo and possibly the additional parameters p1,p2, contain the matrices used to compute H*Y.
	The first argument must be the same as the third argument returned by the objective function fun, for example by

[f,g,Hinfo] = fun(x)

	Y is a matrix that has the same number of rows as there are dimensions in the problem. W = H*Y although H is not formed explicitly. fminunc uses Hinfo to compute the preconditioner. The optional parameters p1, p2, can be any additional parameters needed by hmfun. See "Avoiding Global Variables via Anonymous and Nested Functions" on page 2-20 for information on how to supply values for the parameters.
	Note 'Hessian' must be set to 'on' for Hinfo to be passed from fun to hmfun.
	See "Nonlinear Minimization with a Dense but Structured Hessian and Equality Constraints" on page 2-61 for an example.
HessPattern	Sparsity pattern of the Hessian for finite differencing. If it is not convenient to compute the sparse Hessian matrix H in fun, the large-scale method in fminunc can approximate H via sparse finite differences (of the gradient) provided the <i>sparsity structure</i> of H — i.e., locations of the nonzeros—is supplied as the value for HessPattern. In the worst case, if the structure is unknown, you can set HessPattern to be a dense matrix and a full finite-difference approximation is computed at each iteration (this is the default). This can be very expensive for large problems, so it is usually worth the effort to determine the sparsity structure.
MaxPCGIter	Maximum number of PCG (preconditioned conjugate gradient) iterations (see "Algorithms" on page 8-88).

PrecondBandWidth	Upper bandwidth of preconditioner for PCG. By default, diagonal preconditioning is used (upper bandwidth of 0). For some problems, increasing the bandwidth reduces the number of PCG iterations. Setting PrecondBandWidth to 'Inf' uses a direct factorization (Cholesky) rather than the conjugate gradients (CG). The direct factorization is computationally more expensive than CG, but produces a better quality step towards the solution.
TolPCG	Termination tolerance on the PCG iteration.

Medium-Scale Algorithm Only

These options are used only by the medium-scale algorithm:

	HessUpdate	Method for choosing the search direction in the Quasi-Newton algorithm. The choices are	
		• 'bfgs'	
		• 'dfp'	
		• 'steepdesc'	
		See "Hessian Update" on page 3-11 for a description of these methods.	
	InitialHessMatrix	Initial quasi-Newton matrix. This option is only available if you set InitialHessType to 'user-supplied'. In that case, you can set InitialHessMatrix to one of the following:	
		• scalar — the initial matrix is the scalar times the identity	
		• vector — the initial matrix is a diagonal matrix with the entries of the vector on the diagonal.	
	InitialHessType	Initial quasi-Newton matrix type. The options are	
		• 'identity'	
		• 'scaled-identity'	
		• 'user-supplied'	
Examples	Minimize the function $f(x) = 3x_1^2 + 2x_1x_2 + x_2^2$.		
	To use an M-file, create a file myfun.m. function f = myfun(x) f = 3*x(1)^2 + 2*x(1)*x(2) + x(2)^2; % Cost function Then call fminunc to find a minimum of myfun near [1,1].		

```
x0 = [1,1];
[x,fval] = fminunc(@myfun,x0)
```

After a couple of iterations, the solution, x, and the value of the function at x, fval, are returned.

```
x =
    1.0e-006 *
    0.2541 -0.2029
fval =
    1.3173e-013
```

To minimize this function with the gradient provided, modify the M-file myfun.m so the gradient is the second output argument

```
function [f,g] = myfun(x)

f = 3*x(1)^2 + 2*x(1)*x(2) + x(2)^2; % Cost function

if nargout > 1

g(1) = 6*x(1)+2*x(2);

g(2) = 2*x(1)+2*x(2);

end
```

and indicate that the gradient value is available by creating an optimization options structure with the GradObj option set to 'on' using optimset.

```
options = optimset('GradObj','on');
x0 = [1,1];
[x,fval] = fminunc(@myfun,x0,options)
```

After several iterations the solution, x, and fval, the value of the function at x, are returned.

```
x =
   1.0e-015 *
   0.1110 -0.8882
fval =
   6.2862e-031
```

To minimize the function f(x) = sin(x) + 3 using an anonymous function

```
f = @(x)sin(x)+3;
x = fminunc(f,4)
```

which returns a solution

x = 4.7124

Notes fminunc is not the preferred choice for solving problems that are sums of squares, that is, of the form

$$\min_{x} (f(x)) = f_1(x)^2 + f_2(x)^2 + f_3(x)^2 + \dots + f_m(x)^2$$

Instead use the lsqnonlin function, which has been optimized for problems of this form.

To use the large-scale method, you must provide the gradient in fun (and set the GradObj option to 'on' using optimset). A warning is given if no gradient is provided and the LargeScale option is not 'off'.

Algorithms Large-Scale Optimization

By default fminunc chooses the large-scale algorithm if you supplies the gradient in fun (and the GradObj option is set to 'on' using optimset). This algorithm is a subspace trust region method and is based on the interior-reflective Newton method described in [2] and [3]. Each iteration involves the approximate solution of a large linear system using the method of preconditioned conjugate gradients (PCG). See

"Trust-Region Methods for Nonlinear Minimization" on page 4-3 and "Preconditioned Conjugate Gradients" on page 4-7.

Medium-Scale Optimization

fminunc, with the LargeScale option set to 'off' with optimset, uses the BFGS Quasi-Newton method with a cubic line search procedure. This quasi-Newton method uses the BFGS ([1],[5],[8], and [9]) formula for updating the approximation of the Hessian matrix. You can select the DFP ([4],[6], and [7]) formula, which approximates the inverse Hessian matrix, by setting the HessUpdate option to 'dfp' (and the LargeScale option to 'off'). You can select a steepest descent method by setting HessUpdate to 'steepdesc' (and LargeScale to 'off'), although this is not recommended.

Limitations The function to be minimized must be continuous. fminunc might only give local solutions.

fminunc only minimizes over the real numbers, that is, x must only consist of real numbers and f(x) must only return real numbers. When x has complex variables, they must be split into real and imaginary parts.

Large-Scale Optimization

To use the large-scale algorithm, you must supply the gradient in fun (and GradObj must be set 'on' in options). See Large-Scale Problem Coverage and Requirements on page 2-42 for more information on what problem formulations are covered and what information must be provided.

References [1] Broyden, C.G., "The Convergence of a Class of Double-Rank Minimization Algorithms," *Journal Inst. Math. Applic.*, Vol. 6, pp. 76-90, 1970.

> [2] Coleman, T.F. and Y. Li, "An Interior, Trust Region Approach for Nonlinear Minimization Subject to Bounds," *SIAM Journal on Optimization*, Vol. 6, pp. 418-445, 1996.

[3] Coleman, T.F. and Y. Li, "On the Convergence of Reflective Newton Methods for Large-Scale Nonlinear Minimization Subject to Bounds," *Mathematical Programming*, Vol. 67, Number 2, pp. 189-224, 1994.

[4] Davidon, W.C., "Variable Metric Method for Minimization," A.E.C. Research and Development Report, ANL-5990, 1959.

[5] Fletcher, R., "A New Approach to Variable Metric Algorithms," *Computer Journal*, Vol. 13, pp. 317-322, 1970.

[6] Fletcher, R., "Practical Methods of Optimization," Vol. 1, *Unconstrained Optimization*, John Wiley and Sons, 1980.

[7] Fletcher, R. and M.J.D. Powell, "A Rapidly Convergent Descent Method for Minimization," *Computer Journal*, Vol. 6, pp. 163-168, 1963.

[8] Goldfarb, D., "A Family of Variable Metric Updates Derived by Variational Means," *Mathematics of Computing*, Vol. 24, pp. 23-26, 1970.

[9] Shanno, D.F., "Conditioning of Quasi-Newton Methods for Function Minimization," *Mathematics of Computing*, Vol. 24, pp. 647-656, 1970.

See Also @ (function_handle), fminsearch, optimset, optimtool, anonymous functions

Purpose Find minimum of semi-infinitely constrained multivariable nonlinear function

Equation Finds the minimum of a problem specified by

 $\begin{array}{ll} \min_{x} f(x) & \text{subject to} & c(x) \leq 0, \\ ceq(x) = 0 \\ A \cdot x \leq b \\ Aeq \cdot x = beq \\ lb \leq x \leq ub \\ K_1(x,w_1) \leq 0 \\ K_2(x,w_2) \leq 0 \\ \dots \\ K_n(x,w_n) \leq 0 \end{array}$

where x, b, beq, lb, and ub are vectors, A and Aeq are matrices, c(x), ceq(x), and $K_i(x,wi)$ are functions that return vectors, and f(x) is a function that returns a scalar. f(x), c(x), and ceq(x) can be nonlinear functions. The vectors (or matrices) $K_i(x, w_i) \leq 0$ are continuous functions of both x and an additional set of variables w_1, w_2, \ldots, w_n . The variables w_1, w_2, \ldots, w_n are vectors of, at most, length two.

Syntax

x = fseminf(fun,x0,ntheta,seminfcon)

x = fseminf(fun,x0,ntheta,seminfcon,A,b)

- x = fseminf(fun,x0,ntheta,seminfcon,A,b,Aeq,beq)
- x = fseminf(fun,x0,ntheta,seminfcon,A,b,Aeq,beq,lb,ub)
- [x,fval] = fseminf(...)
- [x,fval,exitflag] = fseminf(...)
- [x,fval,exitflag,output] = fseminf(...)
- [x,fval,exitflag,output,lambda] = fseminf(...)

Description fseminf finds a minimum of a semi-infinitely constrained scalar function of several variables, starting at an initial estimate. The aim is

to minimize f(x) so the constraints hold for all possible values of $w_i \in \Re^1$ (or $w_i \in \Re^2$). Because it is impossible to calculate all possible values of $K_i(x, w_i)$, a region must be chosen for w_i over which to calculate an appropriately sampled set of values.

x = fseminf(fun, x0, ntheta, seminfcon) starts at x0 and finds a minimum of the function fun constrained by ntheta semi-infinite constraints defined in seminfcon.

x = fseminf(fun,x0,ntheta,seminfcon,A,b) also tries to satisfy the linear inequalities A*x <= b.

x = fseminf(fun,x0,ntheta,seminfcon,A,b,Aeq,beq) minimizes subject to the linear equalities Aeq*x = beq as well. Set A=[] and b=[] if no inequalities exist.

x = fseminf(fun, x0, ntheta, seminfcon, A, b, Aeq, beq, lb, ub)defines a set of lower and upper bounds on the design variables in x, so that the solution is always in the range lb <= x <= ub.

x =

fseminf(fun,x0,ntheta,seminfcon,A,b,Aeq,beq,lb,ub,options) minimizes with the optimization options specified in the structure options. Use optimset to set these options.

[x,fval] = fseminf(...) returns the value of the objective function fun at the solution x.

[x,fval,exitflag] = fseminf(...) returns a value exitflag that describes the exit condition.

[x,fval,exitflag,output] = fseminf(...) returns a structure
output that contains information about the optimization.

[x,fval,exitflag,output,lambda] = fseminf(...) returns a structure lambda whose fields contain the Lagrange multipliers at the solution x.

	"Avoiding Global Variables via Anonymous and Nested Functions" on page 2-20 explains how to parameterize the objective function fun, if necessary.
	Note If the specified input bounds for a problem are inconsistent, the output x is $x0$ and the output fval is [].
Input Arguments	"Function Arguments" on page 6-2 contains general descriptions of arguments passed into fseminf. This section provides function-specific details for fun, ntheta, options, and seminfcon:

fseminf

fun The function to be minimized. fun is a function that accepts a vector x and returns a scalar f, the objective function evaluated at x. The function fun can be specified as a function handle for an M-file function

```
x = fseminf(@myfun,x0,ntheta,seminfcon)
```

where myfun is a MATLAB function such as

```
function f = myfun(x)
f = ... % Compute function value at x
```

fun can also be a function handle for an anonymous function.

fun = @(x)sin(x''*x);

If the gradient of fun can also be computed *and* the GradObj option is 'on', as set by

```
options = optimset('GradObj','on')
```

then the function fun must return, in the second output argument, the gradient value g, a vector, at x. Note that by checking the value of nargout the function can avoid computing g when fun is called with only one output argument (in the case where the optimization algorithm only needs the value of f but not g).

```
function [f,g] = myfun(x)
f = ... % Compute the function value at x
if nargout > 1 % fun called with 2 output arguments
  g = ... % Compute the gradient evaluated at x
end
```

The gradient is the partial derivatives of f at the point x. That is, the ith component of g is the partial derivative of f with respect to the ith component of x.

ntheta The number of semi-infinite constraints.

- options "Options" on page 8-98 provides the function-specific details for the options values.
- seminfcon The function that computes the vector of nonlinear inequality constraints, c, a vector of nonlinear equality constraints, ceq, and ntheta semi-infinite constraints (vectors or matrices) K1, K2,..., Kntheta evaluated over an interval S at the point x. The function seminfcon can be specified as a function handle.

x = fseminf(@myfun,x0,ntheta,@myinfcon)

where myinfcon is a MATLAB function such as

```
function [c,ceq,K1,K2,...,Kntheta,S] = myinfcon(x,S)
% Initial sampling interval
if isnan(S(1,1)),
   S = ...% S has ntheta rows and 2 columns
end
w1 = ...% Compute sample set
w2 = ...% Compute sample set
. . .
wntheta = ... % Compute sample set
K1 = ... % 1st semi-infinite constraint at x and w
K2 = ... % 2nd semi-infinite constraint at x and w
. . .
Kntheta = ...% Last semi-infinite constraint at x and w
c = ...
             % Compute nonlinear inequalities at x
             % Compute the nonlinear equalities at x
ceq = ...
```

S is a recommended sampling interval, which might or might not be used. Return [] for c and ceq if no such constraints exist. The vectors or matrices K1, K2, ..., Kntheta contain the semi-infinite constraints evaluated for a sampled set of values for the independent variables w1, w2, ... wntheta, respectively. The two-column matrix, S, contains a recommended sampling interval for values of w1, w2, ..., wntheta, which are used to evaluate K1, K2, ..., Kntheta. The ith row of S contains the recommended sampling interval for evaluating K*i*. When K*i* is a vector, use only S(i,1) (the second column can be all zeros). When K*i* is a matrix, S(i,2)is used for the sampling of the rows in K*i*, S(i,1) is used for the sampling interval of the columns of K*i* (see "Two-Dimensional Example" on page 8-103). On the first iteration S is NaN, so that some initial sampling interval must be determined by seminfcon.

Note Because the functions in Optimization Toolbox only accept inputs of type double, user-supplied objective and nonlinear constraint functions must return outputs of type double.

"Avoiding Global Variables via Anonymous and Nested Functions" on page 2-20 explains how to parameterize seminfcon, if necessary.

Output Arguments

"Function Arguments" on page 6-2 contains general descriptions of arguments returned by fseminf. This section provides function-specific details for exitflag, lambda, and output:

- exitflag Integer identifying the reason the algorithm terminated. The following lists the values of exitflag and the corresponding reasons the algorithm terminated.
 - 1 Function converged to a solution x.
 - 4 Magnitude of the search direction was less than the specified tolerance and constraint violation was less than options.TolCon.

	5	Magnitude of directional derivative was less than the specified tolerance and constraint violation was less than options.TolCon.	
	0	Number of iterations exceeded options.MaxIter or number of function evaluations exceeded options.FunEvals.	
	- 1	Algorithm was terminated by the output function.	
	-2	No feasible point was found.	
lambda	Structure containing the Lagrange multipliers at the solution x (separated by constraint type). The fields of the structure are		
	lower	Lower bounds 1b	
	upper	Upper bounds ub	
	ineqlin	Linear inequalities	
	eqlin	Linear equalities	
	ineqnonlin	Nonlinear inequalities	
	eqnonlin	Nonlinear equalities	
output	Structure containing information about the optimization. The fields of the structure are		
	iterations Number of iterations taken		
	funcCount	Number of function evaluations	
	algorithm	Algorithm used	
	stepsize	Final step size taken	

fseminf

Options	Optimization options used by fseminf. You can use optimset to set or change the values of these fields in the options structure options. See "Optimization Options" on page 6-8 for detailed information.		
	DerivativeCheck	Compare user-supplied derivatives (gradients) to finite-differencing derivatives.	
	Diagnostics	Display diagnostic information about the function to be minimized or solved.	
	DiffMaxChange	Maximum change in variables for finite-difference gradients.	
	DiffMinChange	Minimum change in variables for finite-difference gradients.	
	Display	Level of display. 'off' displays no output; 'iter' displays output at each iteration; 'notify' displays output only if the function does not converge;'final' (default) displays just the final output.	
	FunValCheck	Check whether objective function and constraints values are valid. 'on' displays an error when the objective function or constraints return a value that is complex, Inf, or NaN. 'off' (the default) displays no error.	
	GradObj	Gradient for the objective function defined by the user. See the preceding description of fun to see how to define the gradient in fun.	
	MaxFunEvals	Maximum number of function evaluations allowed.	
	MaxIter	Maximum number of iterations allowed.	

OutputFcn	Specify one or more user-defined functions that an optimization function calls at each iteration. See "Output Function" on page 6-16.
PlotFcns	Plots various measures of progress while the algorithm executes, select from predefined plots or write your own. Specifying @optimplotx plots the current point; @optimplotfunccount plots the function count; @optimplotfval plots the function value; @optimplotconstrviolation plots the maximum constraint violation; @optimplotstepsize plots the step size.
RelLineSrchBnd	Relative bound (a real nonnegative scalar value) on the line search step length such that the total displacement in x satisfies $ \Delta x(i) \le \operatorname{relLineSrchBnd} \times max(x(i) , ypicalx(i))$ This option provides control over the magnitude of the displacements in x for cases in which the solver takes steps that are considered too large.
RelLineSrchBndDuration	Number of iterations for which the bound specified in RelLineSrchBnd should be active (default is 1).
TolCon	Termination tolerance on the constraint violation.
TolFun	Termination tolerance on the function value.
TolX	Termination tolerance on x.
-	eminf might vary the recommended eminfcon, during the computation because

Notes

values other than the recommended interval might be more appropriate for efficiency or robustness. Also, the finite region w_i , over which $K_i(x, w_i)$ is calculated, is allowed to vary during the optimization, provided that it does not result in significant changes in the number of local minima in $K_i(x, w_i)$.

Examples One-Dimensional Example

Find values of *x* that minimize

$$f(x) = (x_1 - 0.5)^2 + (x_2 - 0.5)^2 + (x_3 - 0.5)^2$$

where

$$\begin{split} K_1(x,w_1) &= \sin(w_1x_1)\cos(w_1x_2) - \frac{1}{1000}(w_1 - 50)^2 - \sin(w_1x_3) - x_3 \le 1 \\ K_2(x,w_2) &= \sin(w_2x_2)\cos(w_2x_1) - \frac{1}{1000}(w_2 - 50)^2 - \sin(w_2x_3) - x_3 \le 1 \end{split}$$

for all values of w_1 and w_2 over the ranges

$$1 \le w_1 \le 100$$
$$1 \le w_2 \le 100$$

Note that the semi-infinite constraints are one-dimensional, that is, vectors. Because the constraints must be in the form $K_i(x, w_i) \leq 0$ you need to compute the constraints as

$$\begin{split} K_1(x,w_1) &= \sin(w_1x_1)\cos(w_1x_2) - \frac{1}{1000}(w_1 - 50)^2 - \sin(w_1x_3) - x_3 - 1 \le 0 \\ K_2(x,w_2) &= \sin(w_2x_2)\cos(w_2x_1) - \frac{1}{1000}(w_2 - 50)^2 - \sin(w_2x_3) - x_3 - 1 \le 0 \end{split}$$

First, write an M-file that computes the objective function.

function f = myfun(x,s)
% Objective function
f = sum((x-0.5).^2);

Second, write an M-file, mycon.m, that computes the nonlinear equality and inequality constraints and the semi-infinite constraints.

```
function [c, ceq, K1, K2, s] = mycon(X, s)
% Initial sampling interval
if isnan(s(1,1)),
   s = [0.2 \ 0; \ 0.2 \ 0];
end
% Sample set
w1 = 1:s(1,1):100;
w^2 = 1:s(2,1):100;
% Semi-infinite constraints
K1 = sin(w1*X(1)).*cos(w1*X(2)) - 1/1000*(w1-50).^2 - ...
       sin(w1*X(3))-X(3)-1;
K2 = sin(w2*X(2)).*cos(w2*X(1)) - 1/1000*(w2-50).^2 - ...
       sin(w2*X(3))-X(3)-1;
% No finite nonlinear constraints
c = []; ceq=[];
% Plot a graph of semi-infinite constraints
plot(w1,K1,'-',w2,K2,':')
title('Semi-infinite constraints')
drawnow
```

Then, invoke an optimization routine.

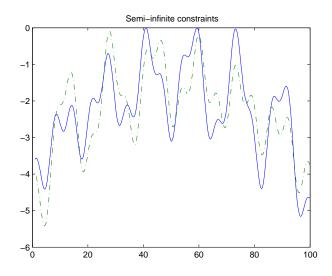
x0 = [0.5; 0.2; 0.3]; % Starting guess
[x,fval] = fseminf(@myfun,x0,2,@mycon)

After eight iterations, the solution is

x = 0.6673 0.3013 0.4023

The function value and the maximum values of the semi-infinite constraints at the solution \boldsymbol{x} are

A plot of the semi-infinite constraints is produced.



This plot shows how peaks in both constraints are on the constraint boundary.

The plot command inside 'mycon.m' slows down the computation. Remove this line to improve the speed.

Two-Dimensional Example

Find values of x that minimize

$$f(x) = (x_1 - 0.2)^2 + (x_2 - 0.2)^2 + (x_3 - 0.2)^2$$

where

for all values of w_1 and w_2 over the ranges

$$\begin{split} &1 \leq w_1 \leq 100 \\ &1 \leq w_2 \leq 100 \end{split}$$

starting at the point x = [0.25, 0.25, 0.25].

Note that the semi-infinite constraint is two-dimensional, that is, a matrix.

First, write an M-file that computes the objective function.

```
function f = myfun(x,s)
% Objective function
f = sum((x-0.2).^2);
```

Second, write an M-file for the constraints, called mycon.m. Include code to draw the surface plot of the semi-infinite constraint each time mycon is called. This enables you to see how the constraint changes as X is being minimized.

```
function [c,ceq,K1,s] = mycon(X,s)
% Initial sampling interval
if isnan(s(1,1)),
```

fseminf

```
s = [2 2];
end
% Sampling set
w1x = 1:s(1,1):100;
w1y = 1:s(1,2):100;
[wx,wy] = meshgrid(w1x,w1y);
% Semi-infinite constraint
K1 = sin(wx*X(1)).*cos(wx*X(2))-1/1000*(wx-50).^2 - ...
       sin(wx^{X}(3)) - X(3) + sin(wy^{X}(2)) \cdot cos(wx^{X}(1)) - ...
       1/1000*(wy-50).^2-sin(wy*X(3))-X(3)-1.5;
% No finite nonlinear constraints
c = []; ceq=[];
% Mesh plot
m = surf(wx,wy,K1,'edgecolor','none','facecolor','interp');
camlight headlight
title('Semi-infinite constraint')
drawnow
```

Next, invoke an optimization routine.

x0 = [0.25, 0.25, 0.25]; % Starting guess
[x,fval] = fseminf(@myfun,x0,1,@mycon)

After nine iterations, the solution is

x = 0.2926 0.1874 0.2202

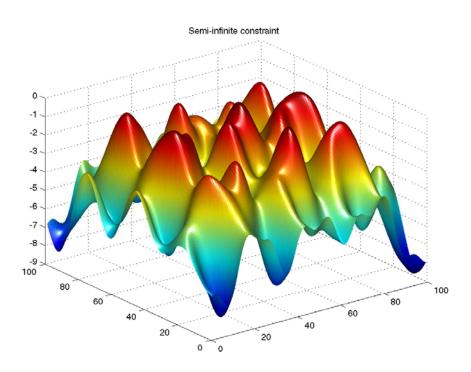
and the function value at the solution is

fval = 0.0091

The goal was to minimize the objective f(x) such that the semi-infinite constraint satisfied $K_1(x, w) \le 1.5$. Evaluating mycon at the solution x and looking at the maximum element of the matrix K1 shows the constraint is easily satisfied.

```
[c,ceq,K1] = mycon(x,[0.5,0.5]); % Sampling interval 0.5
max(max(K1))
ans =
    -0.0027
```

This call to mycon produces the following surf plot, which shows the semi-infinite constraint at x.



fseminf

Algorithm	fseminf uses cubic and quadratic interpolation techniques to estimate peak values in the semi-infinite constraints. The peak values are used to form a set of constraints that are supplied to an SQP method as in the function fmincon. When the number of constraints changes, Lagrange multipliers are reallocated to the new set of constraints.
	The recommended sampling interval calculation uses the difference between the interpolated peak values and peak values appearing in the data set to estimate whether the function needs to take more or fewer points. The function also evaluates the effectiveness of the interpolation by extrapolating the curve and comparing it to other points in the curve. The recommended sampling interval is decreased when the peak values are close to constraint boundaries, i.e., zero.
	See also "SQP Implementation" on page 3-32 for more details on the algorithm used and the types of procedures displayed under the Procedures heading when the Display option is set to 'iter' with optimset.
Limitations	The function to be minimized, the constraints, and semi-infinite constraints, must be continuous functions of x and w. fseminf might only give local solutions.
	When the problem is not feasible, fseminf attempts to minimize the maximum constraint value.
See Also	<pre>@(function_handle), fmincon, optimset, optimtool</pre>

Purpose	Solve system of nonlinear equations	
Equation	Solves a problem specified by	
	F(x) = 0	
	for x , where x is a vector and $F(x)$ is a function that returns a vector value.	
Syntax	<pre>x = fsolve(fun,x0) x = fsolve(fun,x0,options) [x,fval] = fsolve(fun,x0) [x,fval,exitflag] = fsolve() [x,fval,exitflag,output] = fsolve() [x,fval,exitflag,output,jacobian] = fsolve()</pre>	
Description	<pre>fsolve finds a root (zero) of a system of nonlinear equations. x = fsolve(fun,x0) starts at x0 and tries to solve the equations described in fun. x = fsolve(fun,x0,options) solves the equations with the optimization options specified in the structure options. Use optimset to set these options. [x,fval] = fsolve(fun,x0) returns the value of the objective function fun at the solution x. [x,fval,exitflag] = fsolve() returns a value exitflag that describes the exit condition. [x,fval,exitflag,output] = fsolve() returns a structure output that contains information about the optimization. [x,fval,exitflag,output,jacobian] = fsolve() returns the</pre>	
	Jacobian of fun at the solution x. "Avoiding Global Variables via Anonymous and Nested Functions" on page 2-20 explains how to parameterize the objective function fun, if necessary.	

Input"Function Arguments" on page 6-2 contains general descriptions of
arguments passed into fsolve. This section provides function-specific
details for fun and options:

The nonlinear system of equations to solve. fun is a function that accepts a vector x and returns a vector F, the nonlinear equations evaluated at x. The function fun can be specified as a function handle for an M-file function

```
x = fsolve(@myfun,x0)
```

fun

where myfun is a MATLAB function such as

function F = myfun(x) F = ... % Compute function values at x

fun can also be a function handle for an anonymous function.

x = fsolve(@(x)sin(x.*x),x0);

If the user-defined values for x and F are matrices, they are converted to a vector using linear indexing.

If the Jacobian can also be computed and the Jacobian option is 'on', set by

```
options = optimset('Jacobian','on')
```

then the function fun must return, in a second output argument, the Jacobian value J, a matrix, at x. Note that by checking the value of nargout, the function can avoid computing J when fun is called with only one output argument (in the case where the optimization algorithm only needs the value of F but not J).

```
function [F,J] = myfun(x)
F = ... % objective function values at x
if nargout > 1 % two output arguments
    J = ... % Jacobian of the function evaluated at x
end
```

If fun returns a vector (matrix) of m components and x has length n, where n is the length of x0, then the Jacobian J is an m-by-n matrix where J(i,j) is the partial derivative of F(i) with respect to x(j). (Note that the Jacobian J is the transpose of the gradient of F.)

options "Options" on page 8-111 provides the function-specific details for the options values.

Output Arguments	"Function Arguments" on page 6-2 contains general descriptions of arguments returned by fsolve. For more information on the output headings for fsolve, see "Function-Specific Output Headings" on page 2-82.
	This section provides function-specific details for exitflag and output:

exitflag	Integer identifying the reason the algorithm
	terminated. The following lists the values of
	exitflag and the corresponding reasons the
	algorithm terminated.

- 1 Function converged to a solution x.
- 2 Change in x was smaller than the specified tolerance.
- 3 Change in the residual was smaller than the specified tolerance.
- 4 Magnitude of search direction was smaller than the specified tolerance.
- 0 Number of iterations exceeded options.MaxIter or number of function evaluations exceeded options.FunEvals.
- 1 Algorithm was terminated by the output function.
- -2 Algorithm appears to be converging to a point that is not a root.
- -3 Trust radius became too small.
- -4 Line search cannot sufficiently decrease the residual along the current search direction.
- output Structure containing information about the optimization. The fields of the structure are iterations Number of iterations taken

funcCount	Number of function evaluations
algorithm	Algorithm used.
cgiterations	$Number of PCG iterations (large-scale \\ algorithm only)$
stepsize	Final step size taken (medium-scale algorithm only)
firstorderopt	Measure of first-order optimality (large-scale algorithm only)
	For large-scale problems, the first-order optimality is the infinity norm of the gradient $g = J^{T}F$ (see "Nonlinear Least-Squares" on page 4-12).

Options Optimization options used by fsolve. Some options apply to all algorithms, some are only relevant when using the large-scale algorithm, and others are only relevant when using the medium-scale algorithm. You can use optimset to set or change the values of these fields in the options structure, options. See "Optimization Options" on page 6-8 for detailed information.

The LargeScale option specifies a preference for which algorithm to use. It is only a preference because certain conditions must be met to use the large-scale algorithm. For fsolve, the nonlinear system of equations cannot be underdetermined; that is, the number of equations (the number of elements of F returned by fun) must be at least as many as the length of x or else the medium-scale algorithm is used:

LargeScale Use large-scale algorithm if possible when set to 'on'. Use medium-scale algorithm when set to 'off'. The default for fsolve is 'off'.

Medium-Scale and Large-Scale Algorithms

These options are used by both the medium-scale and large-scale algorithms:

DerivativeCheck	Compare user-supplied derivatives (Jacobian) to finite-differencing derivatives.
Diagnostics	Display diagnostic information about the function to be solved.
DiffMaxChange	Maximum change in variables for finite differencing.
DiffMinChange	Minimum change in variables for finite differencing.
Display	Level of display. 'off' displays no output; 'iter' displays output at each iteration; 'final' (default) displays just the final output.
FunValCheck	Check whether objective function values are valid. 'on' displays an error when the objective function returns a value that is complex, Inf, or NaN. 'off' (the default) displays no error.
Jacobian	If 'on', fsolve uses a user-defined Jacobian (defined in fun), or Jacobian information (when using JacobMult), for the objective function. If 'off', fsolve approximates the Jacobian using finite differences.
MaxFunEvals	Maximum number of function evaluations allowed.
MaxIter	Maximum number of iterations allowed.
OutputFcn	Specify one or more user-defined functions that an optimization function calls at each iteration. See "Output Function" on page 6-16.

PlotFcns	Plots various measures of progress while the algorithm executes, select from predefined plots or write your own. Specifying @optimplotx plots the current point; @optimplotfunccount plots the function count; @optimplotfval plots the function value; @optimplotresnorm plots the norm of the residuals; @optimplotstepsize plots the step size; @optimplotfirstorderopt plots the first-order of optimality.
TolFun	Termination tolerance on the function value.
TolX	Termination tolerance on x.
TypicalX	Typical x values.

Large-Scale Algorithm Only

These options are used only by the large-scale algorithm:

JacobMult Function handle for Jacobian multiply function. For large-scale structured problems, this function computes the Jacobian matrix product J*Y, J'*Y, or J'*(J*Y) without actually forming J. The function is of the form

```
W = jmfun(Jinfo,Y,flag,p1,p2,...)
```

where Jinfo and the additional parameters $p1, p2, \ldots$ contain the matrices used to compute J*Y (or J'*Y, or J'*(J*Y)). The first argument Jinfo must be the same as the second argument returned by the objective function fun, for example by

[F,Jinfo] = fun(x)

Y is a matrix that has the same number of rows as there are dimensions in the problem. flag determines which product to compute:

- If flag == 0 then W = J'*(J*Y).
- If flag > 0 then W = J*Y.
- If flag < 0 then W = J' * Y.

In each case, J is not formed explicitly. fsolve uses Jinfo to compute the preconditioner. The optional parameters p1, p2, ... can be any additional parameters needed by jmfun. See "Avoiding Global Variables via Anonymous and Nested Functions" on page 2-20 for information on how to supply values for these parameters.

Note 'Jacobian' must be set to 'on' for Jinfo to be passed from fun to jmfun.

See "Nonlinear Minimization with a Dense but Structured Hessian and Equality Constraints" on page 2-61 for a similar example.

JacobPattern	Sparsity pattern of the Jacobian for finite differencing. If it is not convenient to compute the Jacobian matrix J in fun, lsqnonlin can approximate J via sparse finite differences provided the structure of J—i.e., locations of the nonzeros—is supplied as the value for JacobPattern. In the worst case, if the structure is unknown, you can set JacobPattern to be a dense matrix and a full finite-difference approximation is computed in each iteration (this is the default if JacobPattern is not set). This can be very expensive for large problems, so it is usually worth the effort to determine the sparsity structure.
MaxPCGIter	Maximum number of PCG (preconditioned conjugate gradient) iterations (see "Algorithm" on page 8-119).
PrecondBandWidth	Upper bandwidth of preconditioner for PCG. By default, diagonal preconditioning is used (upper bandwidth of 0). For some problems, increasing the bandwidth reduces the number of PCG iterations. Setting PrecondBandWidth to 'Inf' uses a direct factorization (Cholesky) rather than the conjugate gradients (CG). The direct factorization is computationally more expensive than CG, but produces a better quality step towards the solution. The direct factorization is computationally more expensive than CG, but produces a better quality step towards the solution.
TolPCG	Termination tolerance on the PCG iteration.

Medium-Scale Algorithm Only

These options are used only by the medium-scale algorithm:

fsolve

NonlEqnAlgorithm	Specify one of the following algorithms for solving nonlinear equations:
	• 'dogleg' — Trust-region dogleg algorithm (default)
	• 'lm' — Levenberg-Marquardt
	• 'gn' — Gauss-Newton
LineSearchType	Line search algorithm choice. This option applies to the '1m' (Levenberg-Marquardt) and 'gn' (Gauss-Netwton) algorithms.

Examples Example 1

This example finds a zero of the system of two equations and two unknowns:

$$2x_1 - x_2 = e^{-x_1}$$
$$-x_1 + 2x_2 = e^{-x_2}$$

You want to solve the following system for x

 $\begin{array}{rl} 2x_1 - x_2 - e^{-x_1} &=& 0 \\ \\ -x_1 + 2x_2 - e^{-x_2} &=& 0 \end{array}$

starting at x0 = [-5 - 5].

First, write an M-file that computes F, the values of the equations at x.

function F = myfun(x) F = [2*x(1) - x(2) - exp(-x(1));-x(1) + 2*x(2) - exp(-x(2))];

Next, call an optimization routine.

x0 = [-5; -5]; % Make a starting guess at the solution
options=optimset('Display','iter'); % Option to display output

[x,fval] = fsolve(@myfun,x0,options) % Call optimizer

After 33 function evaluations, a zero is found.

			Norm of	First-order	Trust-region
Iteration	Func-c	ount f(x)	step	optimality	radius
0	3	23535.6		2.29e+004	1
1	6	6001.72	1	5.75e+003	1
2	9	1573.51	1	1.47e+003	1
3	12	427.226	1	388	1
4	15	119.763	1	107	1
5	18	33.5206	1	30.8	1
6	21	8.35208	1	9.05	1
7	24	1.21394	1	2.26	1
8	27	0.016329	0.759511	0.206	2.5
9	30	3.51575e-006	0.111927	0.00294	2.5
10	33	1.64763e-013	0.00169132	6.36e-007	2.5

Optimization terminated successfully:

First-order optimality is less than options.TolFun

```
x =
    0.5671
    0.5671
fval =
    1.0e-006 *
    -0.4059
    -0.4059
```

Example 2

Find a matrix x that satisfies the equation

$$X * X * X = \begin{bmatrix} 1 & 2 \\ \\ 3 & 4 \end{bmatrix}$$

```
starting at the point x = [1,1; 1,1].
```

First, write an M-file that computes the equations to be solved.

```
function F = myfun(x)
F = x*x*x-[1,2;3,4];
```

Next, invoke an optimization routine.

x0 = ones(2,2); % Make a starting guess at the solution options = optimset('Display','off'); % Turn off Display [x,Fval,exitflag] = fsolve(@myfun,x0,options)

The solution is

```
x =
	-0.1291 0.8602
	1.2903 1.1612
Fval =
	1.0e-009 *
	-0.1619 0.0776
	0.1161 -0.0469
exitflag =
	1
```

and the residual is close to zero.

Notes If the system of equations is linear, use \ (matrix left division) for better speed and accuracy. For example, to find the solution to the following linear system of equations:

You can formulate and solve the problem as

```
A = [ 3 11 -2; 1 1 -2; 1 -1 1];
b = [ 7; 4; 19];
x = A\b
x =
13.2188
-2.3438
3.4375
```

Algorithm The Gauss-Newton, Levenberg-Marquardt, and large-scale methods are based on the nonlinear least-squares algorithms also used in 1sqnonlin. Use one of these methods if the system may not have a zero. The algorithm still returns a point where the residual is small. However, if the Jacobian of the system is singular, the algorithm might converge to a point that is not a solution of the system of equations (see "Limitations" on page 8-121 and "Diagnostics" on page 8-120 following).

Large-Scale Optimization

fsolve, with the LargeScale option set to 'on' with optimset, uses the large-scale algorithm if possible. This algorithm is a subspace trust region method and is based on the interior-reflective Newton method described in [1] and [2]. Each iteration involves the approximate solution of a large linear system using the method of preconditioned conjugate gradients (PCG). See "Trust-Region Methods for Nonlinear Minimization" on page 4-3 and "Preconditioned Conjugate Gradients" on page 4-7.

Medium-Scale Optimization

By default fsolve chooses the medium-scale algorithm and uses the trust-region dogleg method. The algorithm is a variant of the Powell

dogleg method described in [8]. It is similar in nature to the algorithm implemented in [7].

Alternatively, you can select a Gauss-Newton method [3] with line-search, or a Levenberg-Marquardt method [4], [5], and [6] with line-search. The choice of algorithm is made by setting the NonlEqnAlgorithm option to 'dogleg' (default), 'lm', or 'gn'.

The default line search algorithm for the Levenberg-Marquardt and Gauss-Newton methods, i.e., the LineSearchType option set to 'quadcubic', is a safeguarded mixed quadratic and cubic polynomial interpolation and extrapolation method. A safeguarded cubic polynomial method can be selected by setting LineSearchType to 'cubicpoly'. This method generally requires fewer function evaluations but more gradient evaluations. Thus, if gradients are being supplied and can be calculated inexpensively, the cubic polynomial line search method is preferable. The algorithms used are described fully in Chapter 3, "Standard Algorithms".

Diagnostics Medium and Large-Scale Optimization

fsolve may converge to a nonzero point and give this message:

Optimizer is stuck at a minimum that is not a root Try again with a new starting guess

In this case, run fsolve again with other starting values.

Medium-Scale Optimization

For the trust region dogleg method, fsolve stops if the step size becomes too small and it can make no more progress. fsolve gives this message:

The optimization algorithm can make no further progress: Trust region radius less than 10*eps

In this case, run fsolve again with other starting values.

Limitations The function to be solved must be continuous. When successful, fsolve only gives one root. fsolve may converge to a nonzero point, in which case, try other starting values.

fsolve only handles real variables. When x has complex variables, the variables must be split into real and imaginary parts.

Large-Scale Optimization

The preconditioner computation used in the preconditioned conjugate gradient part of the large-scale method forms JTJ (where J is the Jacobian matrix) before computing the preconditioner; therefore, a row of J with many nonzeros, which results in a nearly dense product JTJ, might lead to a costly solution process for large problems.

Medium-Scale Optimization

The default trust region dogleg method can only be used when the system of equations is square, i.e., the number of equations equals the number of unknowns. For the Levenberg-Marquardt and Gauss-Newton methods, the system of equations need not be square.

References [1] Coleman, T.F. and Y. Li, "An Interior, Trust Region Approach for Nonlinear Minimization Subject to Bounds," *SIAM Journal on Optimization*, Vol. 6, pp. 418-445, 1996.

[2] Coleman, T.F. and Y. Li, "On the Convergence of Reflective Newton Methods for Large-Scale Nonlinear Minimization Subject to Bounds," *Mathematical Programming*, Vol. 67, Number 2, pp. 189-224, 1994.

[3] Dennis, J. E. Jr., "Nonlinear Least-Squares," *State of the Art in Numerical Analysis*, ed. D. Jacobs, Academic Press, pp. 269-312.

[4] Levenberg, K., "A Method for the Solution of Certain Problems in Least-Squares," *Quarterly Applied Mathematics 2*, pp. 164-168, 1944.

[5] Marquardt, D., "An Algorithm for Least-squares Estimation of Nonlinear Parameters," *SIAM Journal Applied Mathematics*, Vol. 11, pp. 431-441, 1963. [6] Moré, J. J., "The Levenberg-Marquardt Algorithm: Implementation and Theory," *Numerical Analysis*, ed. G. A. Watson, Lecture Notes in Mathematics 630, Springer Verlag, pp. 105-116, 1977.

[7] Moré, J. J., B. S. Garbow, and K. E. Hillstrom, *User Guide for MINPACK 1*, Argonne National Laboratory, Rept. ANL-80-74, 1980.

[8] Powell, M. J. D., "A Fortran Subroutine for Solving Systems of Nonlinear Algebraic Equations," *Numerical Methods for Nonlinear Algebraic Equations*, P. Rabinowitz, ed., Ch.7, 1970.

See Also @ (function_handle), \ (matrix left division), lsqcurvefit, lsqnonlin, optimset, optimtool, anonymous functions

Purpose	Find root of continuous function of one variable		
Syntax	<pre>x = fzero(fun,x0) x = fzero(fun,x0,options) [x,fval] = fzero() [x,fval,exitflag] = fzero() [x,fval,exitflag,output] = fzero()</pre>		
Description	<pre>x = fzero(fun,x0) tries to find a zero of fun near x0, if x0 is a scalar. fun is a function handle for either an M-file function or an anonymous function. The value x returned by fzero is near a point where fun changes sign, or NaN if the search fails. In this case, the search terminates when the search interval is expanded until an Inf, NaN, or complex value is found.</pre>		
	If x0 is a vector of length two, fzero assumes x0 is an interval where the sign of $fun(x0(1))$ differs from the sign of $fun(x0(2))$. An error occurs if this is not true. Calling fzero with such an interval guarantees that fzero returns a value near a point where fun changes sign.		
	Note Calling fzero with an interval (x0 with two elements) is often faster than calling it with a scalar x0.		
	x = fzero(fun, x0, options) solves the equation with the optimization options specified in the structure options. Use optimset to set these options.		
	[x,fval] = fzero() returns the value of the objective function fun at the solution x.		
	[x,fval,exitflag] = fzero() returns a value exitflag that describes the exit condition.		
	[x,fval,exitflag,output] = fzero() returns a structure output that contains information about the optimization.		

		the purposes of this command, zeros are considered to be ere the function actually crosses—not just touches—the <i>x</i> -axis.
		Global Variables via Anonymous and Nested Functions" on explains how to parameterize the objective function fun, if
Input Arguments	arguments	Arguments" on page 6-2 contains general descriptions of s passed into fzero. This section provides function-specific fun and options:
	fun	The function whose zero is to be computed. fun is a function handle for a function that accepts a scalar x and returns a scalar, the objective function evaluated at x . The function fun can be specified as a function handle for an M-file function
		x = fzero(@myfun,x0)
		where myfun is a MATLAB function such as
		<pre>function f = myfun(x) f = % Compute function value at x</pre>
		fun can also be a function handle for an anonymous function.
		<pre>x = fzero(@(x)sin(x*x),x0);</pre>
	options	Optimization options. You can set or change the values of these options using the optimset function. fzero uses these options structure fields:

	Di	splay	'iter'dis 'final'di 'notify'(play. 'off' displays no output; plays output at each iteration; splays just the final output; default) displays output only if n does not converge.
	Fu	nValCheck	are valid. the objectiv	ther objective function values 'on' displays an error when ye function returns a value that or NaN. 'off' (the default) o error.
	Ou	tputFcn	that an opt	e or more user-defined functions timization function calls at ion. See "Output Function" on
	То	1X	Terminatio	n tolerance on x.
Output Arguments	arguments ret		ro. This sect	ains general descriptions of tion provides function-specific
	exitflag	terminated.	The followi responding	reason the algorithm ing lists the values of exitflag reasons the algorithm
		1		Function converged to a solution x.
		- 1		Algorithm was terminated by the output function.
		-3		NaN or Inf function value was encountered during search for an interval containing a sign change.

fzero

		- 4	Complex function value was encountered during search for an interval containing a sign change.
		- 5	Algorithm might have converged to a singular point.
	output	Structure containing i optimization. The field	
		algorithm	Algorithm used
		funcCount	Number of function evaluations
		intervaliterations	Number of iterations taken to find an interval
		iterations	Number of zero-finding iterations
		message	Exit message
Examples	Calculate π by :	finding the zero of the s	ine function near 3.
	x = fzero() x = 3.1416	@sin,3)	
	To find the zero	o of cosine between 1 an	d 2, enter
	x = fzero() x = 1.5708	@cos,[1 2])	
	Note that cos(1) and cos(2) differ in	sign.
	Π		

To find a zero of the function

```
f(x) = x^3 - 2x - 5
```

write an M-file called f.m.

function y = f(x)y = x.^3-2*x-5;

To find the zero near 2, enter

z = fzero(@f,2) z = 2.0946

Since this function is a polynomial, the statement $roots([1 \ 0 \ -2 \ -5])$ finds the same real zero, and a complex conjugate pair of zeros.

2.0946 -1.0473 + 1.1359i -1.0473 - 1.1359i

If fun is parameterized, you can use anonymous functions to capture the problem-dependent parameters. For example, suppose you want to find a zero of the function myfun defined by the following M-file function.

function f = myfun(x,a)
f = cos(a*x);

Note that myfun has an extra parameter a, so you cannot pass it directly to fzero. To optimize for a specific value of a, such as a = 2.

1 Assign the value to a.

a = 2; % define parameter first

2 Call fzero with a one-argument anonymous function that captures that value of a and calls myfun with two arguments:

x = fzero(@(x) myfun(x,a),0.1)

Algorithm	The fzero command is an M-file. The algorithm, which was originated by T. Dekker, uses a combination of bisection, secant, and inverse quadratic interpolation methods. An Algol 60 version, with some improvements, is given in [1]. A Fortran version, upon which the fzero M-file is based, is in [2].
Limitations	The fzero command finds a point where the function changes sign. If the function is <i>continuous</i> , this is also a point where the function has a value near zero. If the function is not continuous, fzero may return values that are discontinuous points instead of zeros. For example, fzero(@tan,1) returns 1.5708, a discontinuous point in tan.
	Furthermore, the fzero command defines a <i>zero</i> as a point where the function crosses the <i>x</i> -axis. Points where the function touches, but does not cross, the <i>x</i> -axis are not valid zeros. For example, $y = x.^2$ is a parabola that touches the <i>x</i> -axis at 0. Since the function never crosses the <i>x</i> -axis, however, no zero is found. For functions with no valid zeros, fzero executes until Inf, NaN, or a complex value is detected.
References	[1] Brent, R., <i>Algorithms for Minimization Without Derivatives</i> , Prentice-Hall, 1973.
	[2] Forsythe, G. E., M. A. Malcolm, and C. B. Moler, <i>Computer Methods for Mathematical Computations</i> , Prentice-Hall, 1976.
See Also	<pre>@ (function_handle), \ (matrix left division), fminbnd, fsolve, optimset, optimtool, roots, anonymous functions</pre>

Purpose	Multiplication with fundamental nullspace basis
Syntax	<pre>W = fzmult(A,V) W = fzmult(A,V, 'transpose') [W,L,U,pcol,P] = fzmult(A,V) W = fzmult(A,V,transpose,L,U,pcol,P)</pre>
Description	W = fzmult(A,V) computes the product W of matrix Z with matrix V, that is, $W = Z*V$, where Z is a fundamental basis for the nullspace of matrix A. A must be a sparse m-by-n matrix where $m < n$, rank(A) = m, and rank(A(1:m,1:m)) = m. V must be p-by-q, where $p = n-m$. If V is sparse W is sparse, else W is full.
	W = fzmult(A,V, 'transpose') computes the product of the transpose of the fundamental basis times V, that is, $W = Z'*V$. V must be p-by-q, where $q = n-m$. fzmult(A,V) is the same as fzmult(A,V,[]).
	[W,L,U,pcol,P] = fzmult(A,V) returns the sparse LU-factorization of matrix A(1:m,1:m), that is, A1 = A(1:m,1:m) and $P*A1(:,pcol) = L*U$.
	<pre>W = fzmult(A,V,transpose,L,U,pcol,P) uses the precomputed sparse LU factorization of matrix A(1:m,1:m), that is, A1 = A(1:m,1:m) and P*A1(:,pcol) = L*U. transpose is either 'transpose' or [].</pre>
	The nullspace basis matrix Z is not formed explicitly. An implicit representation is used based on the sparse LU factorization of A(1:m,1:m).

gangstr

Purpose	Zero out "small" entries subject to structural rank
Syntax	A = gangstr(M,tol)
Description	A = gangstr(M,tol) creates matrix A of full structural rank such that A is M except that elements of M that are relatively "small," based on tol, are zeros in A. The algorithm decreases tol, if needed, until sprank(A) = sprank(M). M must have at least as many columns as rows. Default tol is 1e-2.
	gangstr identifies elements of M that are relatively less than tol by first normalizing all the rows of M to have norm 1. It then examines nonzeros in M in a columnwise fashion, replacing with zeros those elements with values of magnitude less than tol times the maximum absolute value in that column.
See Also	sprank, spy

Purpose	Solve linear programming problems
Equation	Finds the minimum of a problem specified by
	$\min_{x} f^{T}x \text{such that} A \cdot x \leq b$ $Aeq \cdot x = beq$
	$lb \le x \le ub$ where <i>f</i> , <i>x</i> , <i>b</i> , <i>beq</i> , <i>lb</i> , and <i>ub</i> are vectors and <i>A</i> and <i>Aeq</i> are matrices.
Syntax	<pre>x = linprog(f,A,b) x = linprog(f,A,b,Aeq,beq) x = linprog(f,A,b,Aeq,beq,lb,ub) x = linprog(f,A,b,Aeq,beq,lb,ub,x0) x = linprog(f,A,b,Aeq,beq,lb,ub,x0,options) [x,fval] = linprog() [x,lambda,exitflag] = linprog() [x,lambda,exitflag,output] = linprog() [x,fval,exitflag,output,lambda] = linprog()</pre>
Description	linprog solves linear programming problems.
	x = linprog(f,A,b) solves min f'*x such that A*x <= b.
	<pre>x = linprog(f,A,b,Aeq,beq) solves the problem above while additionally satisfying the equality constraints Aeq*x = beq. Set A=[] and b=[] if no inequalities exist.</pre>
	<pre>x = linprog(f,A,b,Aeq,beq,lb,ub) defines a set of lower and upper bounds on the design variables, x, so that the solution is always in the range lb <= x <= ub. Set Aeq=[] and beq=[] if no equalities exist.</pre>
	<pre>x = linprog(f,A,b,Aeq,beq,lb,ub,x0) sets the starting point to x0. This option is only available with the medium-scale algorithm (the LargeScale option is set to 'off' using optimset). The default large-scale algorithm and the simplex algorithm ignore any starting point.</pre>

		ons specified in t	ub,x0,options) minimizes with the he structure options. Use optimset
		prog() return on x: fval = f'*	ns the value of the objective function x.
	[x,lambda,exit that describes th		g() returns a value exitflag
			linprog() returns a structure about the optimization.
			da] = linprog() returns a tain the Lagrange multipliers at the
	-	ified input bound d the output fva	s for a problem are inconsistent, the 1 is [].
Input Arguments		d into linprog. "	2 contains general descriptions of Options" on page 8-133 provides the tions values.
Output Arguments	"Function Arguments" on page 6-2 contains general descriptions of arguments returned by linprog. This section provides function-specific details for exitflag, lambda, and output:		
	exitflag	terminated. Th	ring the reason the algorithm the following lists the values of the corresponding reasons the inated.
		1	Function converged to a solution x.
		0	Number of iterations exceeded options.MaxIter.

	-2	No feasible point was found.
	-3	Problem is unbounded.
	- 4	NaN value was encountered during execution of the algorithm.
	- 5	Both primal and dual problems are infeasible.
	- 7	Search direction became too small. No further progress could be made.
lambda	Structure containing the Lagrange multipliers at the solution x (separated by constraint type). The fields of the structure are:	
	lower	Lower bounds 1b
	upper	Upper bounds ub
	ineqlin	Linear inequalities
	eqlin	Linear equalities
output	Structure containing information about the optimization. The fields of the structure are:	
	algorithm	Algorithm used
	cgiterations	The number of conjugate gradient iterations (large-scale algorithm only).
	iterations	Number of iterations
	message	Exit message

Options Optimization options used by linprog. Some options apply to all algorithms, and others are only relevant when using the large-scale algorithm. You can use optimset to set or change the values of these fields in the options structure, options. See "Optimization Options" on page 6-8 for detailed information.

LargeScale	Use large-scale algorithm when set to 'on'. Use
	medium-scale algorithm when set to 'off'.

Medium-Scale and Large-Scale Algorithms

These options are used by both the medium-scale and large-scale algorithms:

Diagnostics	Print diagnostic information about the function to be minimized.
Display	Level of display. 'off' displays no output; 'iter' displays output at each iteration; 'final' (default) displays just the final output. At this time, the 'iter' level only works with the large-scale and simplex algorithms.
MaxIter	Maximum number of iterations allowed.

Medium-Scale Algorithm Only

These options are used by the medium-scale algorithm:

SimplexIf 'on', linprog uses the simplex algorithm. The
simplex algorithm uses a built-in starting point,
ignoring the starting point x0 if supplied. The
default is 'off'. See "Simplex Algorithm" on page
3-39 for more information and an example.

Large-Scale Algorithm Only

These options are used only by the large-scale algorithm:

TolFun Termination tolerance on the function value.

Examples Find x that minimizes

 $f(x) = -5x_1 - 4x_2 - 6x_3$

subject to

$$\begin{array}{c} x_1 - x_2 + x_3 \leq 20 \\ 3x_1 + 2x_2 + 4x_3 \leq 42 \\ 3x_1 + 2x_2 \leq 30 \\ 0 \leq x_1, 0 \leq x_2, 0 \leq x_3 \end{array}$$

First, enter the coefficients

Next, call a linear programming routine.

[x,fval,exitflag,output,lambda] = linprog(f,A,b,[],[],lb);

Entering x, lambda.ineqlin, and lambda.lower gets

Nonzero elements of the vectors in the fields of lambda indicate active constraints at the solution. In this case, the second and third inequality constraints (in lambda.ineqlin) and the first lower bound constraint (in lambda.lower) are active constraints (i.e., the solution is on their constraint boundaries).

Algorithm Large-Scale Optimization

The large-scale method is based on LIPSOL (Linear Interior Point Solver, [3]), which is a variant of Mehrotra's predictor-corrector algorithm ([2]), a primal-dual interior-point method. A number of preprocessing steps occur before the algorithm begins to iterate. See "Large-Scale Linear Programming" on page 4-15.

Medium-Scale Optimization

linprog uses a projection method as used in the quadprog algorithm. linprog is an active set method and is thus a variation of the well-known *simplex* method for linear programming [1]. The algorithm finds an initial feasible solution by first solving another linear programming problem.

Alternatively, you can use the simplex algorithm, described in "Simplex Algorithm" on page 3-39, by entering

```
options = optimset('LargeScale', 'off', 'Simplex', 'on')
```

and passing options as an input argument to linprog. The simplex algorithm returns a vertex optimal solution.

Note You cannot supply an initial point x0 for linprog with either the large-scale method or the medium-scale method using the simplex algorithm. In either case, if you pass in x0 as an input argument, linprog ignores x0 and computes its own initial point for the algorithm.

Diagnostics Large-Scale Optimization

The first stage of the algorithm might involve some preprocessing of the constraints (see "Large-Scale Linear Programming" on page 4-15). Several possible conditions might occur that cause linprog to exit with an infeasibility message. In each case, the exitflag argument returned by linprog is set to a negative value to indicate failure.

If a row of all zeros is detected in Aeq but the corresponding element of beq is not zero, the exit message is

Exiting due to infeasibility: An all-zero row in the constraint matrix does not have a zero in corresponding right-hand-side entry.

If one of the elements of x is found not to be bounded below, the exit message is

Exiting due to infeasibility: Objective f'*x is unbounded below.

If one of the rows of Aeq has only one nonzero element, the associated value in x is called a *singleton* variable. In this case, the value of that component of x can be computed from Aeq and beq. If the value computed violates another constraint, the exit message is

Exiting due to infeasibility: Singleton variables in equality constraints are not feasible.

If the singleton variable can be solved for but the solution violates the upper or lower bounds, the exit message is

Exiting due to infeasibility: Singleton variables in the equality constraints are not within bounds.

Note The preprocessing steps are cumulative. For example, even if your constraint matrix does not have a row of all zeros to begin with, other preprocessing steps may cause such a row to occur.

Once the preprocessing has finished, the iterative part of the algorithm begins until the stopping criteria are met. (See "Large-Scale Linear Programming" on page 4-15 for more information about residuals, the primal problem, the dual problem, and the related stopping criteria.) If the residuals are growing instead of getting smaller, or the residuals are neither growing nor shrinking, one of the two following termination messages is displayed, respectively,

One or more of the residuals, duality gap, or total relative error has grown 100000 times greater than its minimum value so far:

or

```
One or more of the residuals, duality gap, or total relative error has stalled:
```

After one of these messages is displayed, it is followed by one of the following six messages indicating that the dual, the primal, or both appear to be infeasible. The messages differ according to how the infeasibility or unboundedness was measured.

```
The dual appears to be infeasible (and the primal unbounded).(The
primal residual < TolFun.)
The primal appears to be infeasible (and the dual unbounded). (The
dual residual < TolFun.)
The dual appears to be infeasible (and the primal unbounded) since
the dual residual > sqrt(TolFun).(The primal residual <
10*TolFun.)
The primal appears to be infeasible (and the dual unbounded) since
the primal residual > sqrt(TolFun).(The dual residual <
10*TolFun.)
The dual residual > sqrt(TolFun).(The dual residual <
10*TolFun.)
The dual appears to be infeasible and the primal unbounded since
```

```
the primal objective < -1e+10 and the dual objective < 1e+6.
The primal appears to be infeasible and the dual unbounded since
the dual objective > 1e+10 and the primal objective > -1e+6.
Both the primal and the dual appear to be infeasible.
```

Note that, for example, the primal (objective) can be unbounded and the primal residual, which is a measure of primal constraint satisfaction, can be small.

Medium-Scale Optimization

linprog gives a warning when the problem is infeasible.

Warning: The constraints are overly stringent; there is no feasible solution.

In this case, linprog produces a result that minimizes the worst case constraint violation.

When the equality constraints are inconsistent, linprog gives

Warning: The equality constraints are overly stringent; there is no feasible solution.

Unbounded solutions result in the warning

Warning: The solution is unbounded and at infinity; the constraints are not restrictive enough.

In this case, linprog returns a value of x that satisfies the constraints.

Limitations Medium-Scale Optimization

At this time, the only levels of display, using the Display option in options, are 'off' and 'final'; iterative output using 'iter' is not available.

References	[1] Dantzig, G.B., A. Orden, and P. Wolfe, "Generalized Simplex Method for Minimizing a Linear from Under Linear Inequality Constraints," <i>Pacific Journal Math.</i> , Vol. 5, pp. 183–195.
	[2] Mehrotra, S., "On the Implementation of a Primal-Dual Interior Point Method," <i>SIAM Journal on Optimization</i> , Vol. 2, pp. 575–601, 1992.
	[3] Zhang, Y., "Solving Large-Scale Linear Programs by Interior-Point Methods Under the MATLAB Environment," <i>Technical Report TR96-01</i> , Department of Mathematics and Statistics, University of Maryland, Baltimore County, Baltimore, MD, July 1995.
See Also	quadprog, optimtool

Purpose Solve nonlinear curve-fitting (data-fitting) problems in least-squares sense

Equation Find coefficients *x* that best fit the equation

$$\min_{x} \frac{1}{2} \|F(x, xdata) - ydata\|_{2}^{2} = \frac{1}{2} \sum_{i=1}^{m} (F(x, xdata_{i}) - ydata_{i})^{2}$$

given input data *xdata*, and the observed output *ydata*, where *xdata* and *ydata* are vectors of length m and F(x, xdata) is a vector-valued function.

The function lsqcurvefit uses the same algorithm as lsqnonlin. Its purpose is to provide an interface designed specifically for data-fitting problems.

Syntax x = lsqcurvefit(fun,x0,xdata,ydata) x = lsqcurvefit(fun,x0,xdata,ydata,lb,ub) x = lsqcurvefit(fun,x0,xdata,ydata,lb,ub,options) [x,resnorm] = lsqcurvefit(...) [x,resnorm,residual] = lsqcurvefit(...) [x,resnorm,residual,exitflag] = lsqcurvefit(...) [x,resnorm,residual,exitflag,output] = lsqcurvefit(...) [x,resnorm,residual,exitflag,output, lambda] = lsqcurvefit(...) [x,resnorm,residual,exitflag,output, lambda] = lsqcurvefit(...)

Description

lsqcurvefit solves nonlinear data-fitting problems. lsqcurvefit requires a user-defined function to compute the vector-valued function F(x, xdata). The size of the vector returned by the user-defined function must be the same as the size of the vectors ydata and xdata.

x = lsqcurvefit(fun, x0, xdata, ydata) starts at x0 and finds coefficients x to best fit the nonlinear function fun(x, xdata) to the data ydata (in the least-squares sense). ydata must be the same size as the vector (or matrix) F returned by fun.

```
x = lsqcurvefit(fun,x0,xdata,ydata,lb,ub) defines a set of lower
and upper bounds on the design variables in x so that the solution is
always in the range lb <= x <= ub.
```

x = lsqcurvefit(fun, x0, xdata, ydata, lb, ub, options) minimizes with the optimization options specified in the structure options. Use optimset to set these options. Pass empty matrices for lb and ub if no bounds exist.

[x,resnorm] = lsqcurvefit(...) returns the value of the squared 2-norm of the residual at x: sum((fun(x,xdata)-ydata).^2).

[x, resnorm, residual] = lsqcurvefit(...) returns the value of the residual fun(x, xdata)-ydata at the solution x.

[x,resnorm,residual,exitflag] = lsqcurvefit(...) returns a
value exitflag that describes the exit condition.

[x, resnorm, residual, exitflag, output] = lsqcurvefit(...)returns a structure output that contains information about the optimization.

[x,resnorm,residual,exitflag,output,lambda] =
lsqcurvefit(...) returns a structure lambda whose fields contain the
Lagrange multipliers at the solution x.

```
[x,resnorm,residual,exitflag,output,lambda,jacobian] =
lsqcurvefit(...) returns the Jacobian of fun at the solution x.
```

Note If the specified input bounds for a problem are inconsistent, the output x is x0 and the outputs resnorm and residual are [].

Input Arguments

"Function Arguments" on page 6-2 contains general descriptions of arguments passed into lsqcurvefit. This section provides function-specific details for fun and options: fun The function you want to fit. fun is a function that takes a vector x and returns a vector F, the objective functions evaluated at x. The function fun can be specified as a function handle for an M-file function

x = lsqcurvefit(@myfun,x0,xdata,ydata)

where myfun is a MATLAB function such as

function F = myfun(x,xdata)
F = ... % Compute function values at x

fun can also be a function handle for an anonymous function.

If the user-defined values for x and F are matrices, they are converted to a vector using linear indexing.

Note fun should return fun(x,xdata), and not the sum-of-squares sum((fun(x,xdata)-ydata).^2). The algorithm implicitly squares and sums fun(x,xdata)-ydata.

If the Jacobian can also be computed *and* the Jacobian option is 'on', set by

```
options = optimset('Jacobian', 'on')
```

then the function fun must return, in a second output argument, the Jacobian value J, a matrix, at x. Note that by checking the value of nargout the function can avoid computing J when fun is called with only one output argument (in the case where the optimization algorithm only needs the value of F but not J).

```
function [F,J] = myfun(x,xdata)
F = ... % objective function values at x
if nargout > 1 % two output arguments
J = ... % Jacobian of the function evaluated at x
end
8-143
```

lsqcurvefit

Output Arguments	"Function Arguments" on page 6-2 contains general descriptions of arguments returned by lsqcurvefit. This section provides function-specific details for exitflag, lambda, and output:		
	exitflag	terminated. The fol	the reason the algorithm llowing lists the values of orresponding reasons the ed:
		1	Function converged to a solution x.
		2	Change in x was less than the specified tolerance.
		3	Change in the residual was less than the specified tolerance.
		4	Magnitude of search direction smaller than the specified tolerance.
		0	Number of iterations exceeded options.MaxIter or number of function evaluations exceeded options.FunEvals.
		-1	Algorithm was terminated by the output function.
		- 2	Problem is infeasible: the bounds 1b and ub are inconsistent.
		- 4	Optimization could not make further progress.
	lambda		g the Lagrange multipliers at the d by constraint type). The fields
		lower	Lower bounds 1b

lsqcurvefit

	upper	Upper bounds ub	
output	Structure containing information about the optimization. The fields of the structure are		
	iterations	Number of iterations taken	
	funcCount	Number of function evaluations	
	algorithm	Algorithm used	
	cgiterations	The number of PCG iterations (large-scale algorithm only)	
	stepsize	The final step size taken (medium-scale algorithm only).	
	firstorderopt	Measure of first-order optimality (large-scale algorithm only).	
		For large-scale bound constrained problems, the first-order optimality is the infinity norm of v.*g, where v is defined as in "Box Constraints" on page 4-10, and g is the gradient $g = J^T F$ (see "Nonlinear Least-Squares" on page 4-12).	

Note The sum of squares should not be formed explicitly. Instead, your function should return a vector of function values. See the examples below.

Options Optimization options used by lsqcurvefit. Some options apply to all algorithms, some are only relevant when using the large-scale algorithm, and others are only relevant when you are using the

medium-scale algorithm. You can use optimset to set or change the values of these fields in the options structure options. See "Optimization Options" on page 6-8 for detailed information.

The LargeScale option specifies a preference for which algorithm to use. It is only a preference, because certain conditions must be met to use the large-scale or medium-scale algorithm. For the large-scale algorithm, the nonlinear system of equations cannot be underdetermined; that is, the number of equations (the number of elements of F returned by fun) must be at least as many as the length of x. Furthermore, only the large-scale algorithm handles bound constraints:

```
LargeScale Use large-scale algorithm if possible when set
to 'on'. Use medium-scale algorithm when set
to 'off'.
```

Medium-Scale and Large-Scale Algorithms

These options are used by both the medium-scale and large-scale algorithms:

DerivativeCheck	Compare user-supplied derivatives (Jacobian) to finite-differencing derivatives.
Diagnostics	Display diagnostic information about the function to be minimized.
DiffMaxChange	Maximum change in variables for finite differencing.
DiffMinChange	Minimum change in variables for finite differencing.
Display	Level of display. 'off' displays no output, and 'final' (default) displays just the final output.

Jacobian	If 'on', lsqcurvefit uses a user-defined Jacobian (defined in fun), or Jacobian information (when using JacobMult), for the objective function. If 'off', lsqcurvefit approximates the Jacobian using finite differences.
MaxFunEvals	Maximum number of function evaluations allowed.
MaxIter	Maximum number of iterations allowed.
OutputFcn	Specify one or more user-defined functions that an optimization function calls at each iteration. See "Output Function" on page 6-16.
PlotFcns	Plots various measures of progress while the algorithm executes, select from predefined plots or write your own. Specifying @optimplotx plots the current point; @optimplotfunccount plots the function count; @optimplotfval plots the function value.
TolFun	Termination tolerance on the function value.
TolX	Termination tolerance on x.
TypicalX	Typical x values.

Large-Scale Algorithm Only

These options are used only by the large-scale algorithm:

JacobMult Function handle for Jacobian multiply function. For large-scale structured problems, this function computes the Jacobian matrix product J*Y, J'*Y, or J'*(J*Y) without actually forming J. The function is of the form

```
W = jmfun(Jinfo,Y,flag,p1,p2,...)
```

where Jinfo and the additional parameters $p1, p2, \ldots$ contain the matrices used to compute J*Y (or J'*Y, or J'*(J*Y)). The first argument Jinfo must be the same as the second argument returned by the objective function fun, for example by

[F,Jinfo] = fun(x)

Y is a matrix that has the same number of rows as there are dimensions in the problem. flag determines which product to compute:

- If flag == 0 then W = J'*(J*Y).
- If flag > 0 then W = J*Y.
- If flag < 0 then W = J'*Y.

In each case, J is not formed explicitly. fsolve uses Jinfo to compute the preconditioner. The optional parameters p1, p2, ... can be any additional parameters needed by jmfun. See "Avoiding Global Variables via Anonymous and Nested Functions" on page 2-20 for information on how to supply values for these parameters.

Note 'Jacobian' must be set to 'on' for Jinfo to be passed from fun to jmfun.

See "Nonlinear Minimization with a Dense but Structured Hessian and Equality Constraints" on page 2-61 for a similar example.

JacobPattern	Sparsity pattern of the Jacobian for finite differencing. If it is not convenient to compute the Jacobian matrix J in fun, lsqcurvefit can approximate J via sparse finite differences, provided the structure of J, i.e., locations of the nonzeros, is supplied as the value for JacobPattern. In the worst case, if the structure is unknown, you can set JacobPattern to be a dense matrix and a full finite-difference approximation is computed in each iteration (this is the default if JacobPattern is not set). This can be very expensive for large problems, so it is usually worth the effort to determine the sparsity structure.
MaxPCGIter	Maximum number of PCG (preconditioned conjugate gradient) iterations (see "Algorithm" on page 8-151).
PrecondBandWidth	Upper bandwidth of preconditioner for PCG. By default, diagonal preconditioning is used (upper bandwidth of 0). For some problems, increasing the bandwidth reduces the number of PCG iterations. Setting PrecondBandWidth to 'Inf' uses a direct factorization (Cholesky) rather than the conjugate gradients (CG). The direct factorization is computationally more expensive than CG, but produces a better quality step towards the solution.
TolPCG	Termination tolerance on the PCG iteration.

Medium-Scale Algorithm Only

These options are used only by the medium-scale algorithm:

LevenbergMarquardt Choose Levenberg-Marquardt over Gauss-Newton algorithm.

LineSearchType Line search algorithm choice.

Examples Given vectors of data *xdata* and *ydata*, suppose you want to find coefficients *x* to find the best fit to the exponential decay equation

 $ydata(i) = x(1) * e^{(x(2)*xdata(i))}$

That is, you want to minimize

$$\min_{x} \quad \frac{1}{2} \sum_{i=1}^{m} \left(F(x, xdata_{i}) - ydata_{i}\right)^{2}$$

where m is the length of xdata and ydata, the function F is defined by

F(x,xdata) = x(1) * exp(x(2) * xdata);

and the starting point is x0 = [100; -1];.

First, write an M-file to return the value of F (F has n components).

function F = myfun(x, xdata)F = x(1)*exp(x(2)*xdata);

Next, invoke an optimization routine:

% Assume you determined xdata and ydata experimentally xdata = ... [0.9 1.5 13.8 19.8 24.1 28.2 35.2 60.3 74.6 81.3]; ydata = ... [455.2 428.6 124.1 67.3 43.2 28.1 13.1 -0.4 -1.3 -1.5]; x0 = [100; -1] % Starting guess [x,resnorm] = lsgcurvefit(@myfun,x0,xdata,ydata) Note that at the time that lsqcurvefit is called, xdata and ydata are assumed to exist and are vectors of the same size. They must be the same size because the value F returned by fun must be the same size as ydata.

After 27 function evaluations, this example gives the solution

```
x =
498.8309 -0.1013
resnorm =
9.5049
```

There may be slight variation in the number of iterations and the value of the returned x that is dependent upon the platform and release.

Algorithm Large-Scale Optimization

By default lsqcurvefit chooses the large-scale algorithm. This algorithm is a subspace trust region method and is based on the interior-reflective Newton method described in [1] and[2]. Each iteration involves the approximate solution of a large linear system using the method of preconditioned conjugate gradients (PCG). See "Trust-Region Methods for Nonlinear Minimization" on page 4-3 and "Preconditioned Conjugate Gradients" on page 4-7.

Medium-Scale Optimization

lsqcurvefit, with the LargeScale option set to 'off' with optimset, uses the Levenberg-Marquardt method with line-search [4], [5], and [6]. Alternatively, a Gauss-Newton method [3] with line-search may be selected. You can choose the algorithm by setting the LevenbergMarquardt option with optimset. Setting LevenbergMarquardt to 'off' (and LargeScale to 'off') selects the Gauss-Newton method, which is generally faster when the residual $\|F(x)\|_{2}^{2}$ is small.

The default line search algorithm, i.e., LineSearchType option set to 'quadcubic', is a safeguarded mixed quadratic and cubic polynomial interpolation and extrapolation method. You can select a safeguarded

cubic polynomial method by setting LineSearchType to 'cubicpoly'. This method generally requires fewer function evaluations but more gradient evaluations. Thus, if gradients are being supplied and can be calculated inexpensively, the cubic polynomial line search method is preferable. The algorithms used are described fully in Chapter 3, "Standard Algorithms".

Diagnostics Large-Scale Optimization

The large-scale method does not allow equal upper and lower bounds. For example, if 1b(2)==ub(2), 1sqlin gives the error

Equal upper and lower bounds not permitted.

(lsqcurvefit does not handle equality constraints, which is another way to formulate equal bounds. If equality constraints are present, use fmincon, fminimax, or fgoalattain for alternative formulations where equality constraints can be included.)

Limitations The function to be minimized must be continuous. lsqcurvefit might only give local solutions.

lsqcurvefit only handles real variables (the user-defined function must only return real values). When x has complex variables, the variables must be split into real and imaginary parts.

Large-Scale Optimization

The large-scale algorithm for lsqcurvefit does not solve underdetermined systems; it requires that the number of equations, i.e., the row dimension of F, be at least as great as the number of variables. In the underdetermined case, the medium-scale algorithm is used instead. See Large-Scale Problem Coverage and Requirements on page 2-42 for more information on what problem formulations are covered and what information must be provided.

The preconditioner computation used in the preconditioned conjugate gradient part of the large-scale method forms JTJ (where J is the Jacobian matrix) before computing the preconditioner; therefore, a row

of J with many nonzeros, which results in a nearly dense product JTJ, can lead to a costly solution process for large problems.

If components of x have no upper (or lower) bounds, then lsqcurvefit prefers that the corresponding components of ub (or 1b) be set to inf (or -inf for lower bounds) as opposed to an arbitrary but very large positive (or negative for lower bounds) number.

Medium-Scale Optimization

The medium-scale algorithm does not handle bound constraints.

Since the large-scale algorithm does not handle under-determined systems and the medium-scale does not handle bound constraints, problems with both these characteristics cannot be solved by lsqcurvefit.

References [1] Coleman, T.F. and Y. Li, "An Interior, Trust Region Approach for Nonlinear Minimization Subject to Bounds," *SIAM Journal on Optimization*, Vol. 6, pp. 418-445, 1996.

> [2] Coleman, T.F. and Y. Li, "On the Convergence of Reflective Newton Methods for Large-Scale Nonlinear Minimization Subject to Bounds," *Mathematical Programming*, Vol. 67, Number 2, pp. 189-224, 1994.

> [3] Dennis, J. E. Jr., "Nonlinear Least-Squares," *State of the Art in Numerical Analysis*, ed. D. Jacobs, Academic Press, pp. 269-312, 1977.

[4] Levenberg, K., "A Method for the Solution of Certain Problems in Least-Squares," *Quarterly Applied Math. 2*, pp. 164-168, 1944.

[5] Marquardt, D., "An Algorithm for Least-Squares Estimation of Nonlinear Parameters," *SIAM Journal Applied Math.*, Vol. 11, pp. 431-441, 1963.

[6] More, J. J., "The Levenberg-Marquardt Algorithm: Implementation and Theory," *Numerical Analysis*, ed. G. A. Watson, Lecture Notes in Mathematics 630, Springer Verlag, pp. 105-116, 1977. **See Also** @ (function_handle), \ (matrix left division), lsqlin, lsqnonlin, lsqnonneg, optimset, optimtool, nlinfit

Note The nlinfit function in the Statistics Toolbox has more statistics-oriented outputs that are useful, for example, in finding confidence intervals for the coefficients. It also comes with the nlintool GUI for visualizing the fitted function. The lsqnonlin function has more outputs related to how well the optimization performed. It can put bounds on the parameters, and it accepts many options to control the optimization algorithm.

Purpose	Solve constrained linear least-squares problems		
Equation	Solves least squares curve fitting problems of the form		
	$ \min_{x} \frac{1}{2} \ Cx - d\ _{2}^{2} \text{such that} A \cdot x \leq b $ $ Aeq \cdot x = beq $ $ lb \leq x \leq ub $		
Syntax (1997)	<pre>where C, A, and Aeq are matrices and d, b, beq, lb, ub, and x are vectors. x = lsqlin(C,d,A,b) x = lsqlin(C,d,A,b,Aeq,beq) x = lsqlin(C,d,A,b,Aeq,beq,lb,ub) x = lsqlin(C,d,A,b,Aeq,beq,lb,ub,x0) x = lsqlin(C,d,A,b,Aeq,beq,lb,ub,x0,options) [x,resnorm] = lsqlin() [x,resnorm,residual] = lsqlin() [x,resnorm,residual,exitflag] = lsqlin() [x,resnorm,residual,exitflag,output] = lsqlin() [x,resnorm,residual,exitflag,output,lambda] = lsqlin()</pre>		
Description	<pre>x = lsqlin(C,d,A,b) solves the linear system C*x=d in the least-squares sense subject to A*x<=b, where C is m-by-n. x = lsqlin(C,d,A,b,Aeq,beq) solves the preceding problem while additionally satisfying the equality constraints Aeq*x = beq. Set A=[] and b=[] if no inequalities exist. x = lsqlin(C,d,A,b,Aeq,beq,lb,ub) defines a set of lower and upper bounds on the design variables in x so that the solution is always in the range lb <= x <= ub. Set Aeq=[] and beq=[] if no equalities exist. x = lsqlin(C,d,A,b,Aeq,beq,lb,ub,x0) sets the starting point to x0. Set lb=[] and b=[] if no bounds exist.</pre>		

	<pre>x = lsqlin(C,d,A,b,Aeq,beq,lb,ub,x0,options) minimizes with the optimization options specified in the structure options. Use optimset to set these options.</pre>		
	$[x,resnorm] = lsqlin()$ returns the value of the squared 2-norm of the residual, norm(C*x-d)^2.		
	[x,resnorm,resid	ual] = lsqlin() returns the residual C*x-d.	
	<pre>[x,resnorm,residual,exitflag] = lsqlin() returns a value exitflag that describes the exit condition.</pre>		
		ual,exitflag,output] = lsqlin() returns a nat contains information about the optimization.	
	<pre>[x,resnorm,residual,exitflag,output,lambda] = lsqlin() returns a structure lambda whose fields contain the Lagrange multipliers at the solution x.</pre>		
	Note If the specified input bounds for a problem are inconsistent, the output x is x0 and the outputs resnorm and residual are [].		
Input Arguments		nts" on page 6-2 contains general descriptions of into lsqlin. "Options" on page 8-158 provides the ecific to lsqlin.	
Output Arguments	"Function Arguments" on page 6-2 contains general descriptions of arguments returned by lsqlin. This section provides function-specific details for exitflag, lambda, and output:		
	exitflag	Integer identifying the reason the algorithm terminated. The following lists the values of exitflag and the corresponding reasons the algorithm terminated:	
		1 Function converged to a solution x.	

	3	Change in the residual was smaller than the specified tolerance.
	0	Number of iterations exceeded options.MaxIter.
	-2	The problem is infeasible.
	- 4	Ill-conditioning prevents further optimization.
	- 7	Magnitude of search direction became too small. No further progress could be made.
lambda		ing the Lagrange multipliers at parated by constraint type). The
	lower	Lower bounds 1b
	upper	Upper bounds ub
	ineqlin	Linear inequalities
	eqlin	Linear equalities
output	Structure contain optimization. The	ning information about the e fields are
	iterations	Number of iterations taken
	algorithm	Algorithm used

cgiterations	Number of PCG iterations (large-scale algorithm only)
firstorderopt	Measure of first-order optimality (large-scale algorithm only)
	For large-scale bound constrained problems, the first-order optimality is the infinity norm of v.*g, where v is defined as in "Box Constraints" on page 4-10, and g is the gradient $g = C^{T}Cx + C^{T}d$ (see "Nonlinear Least-Squares" on page 4-12).

Options Optimization options used by lsqlin. You can set or change the values of these options using the optimset function. Some options apply to all algorithms, some are only relevant when you are using the large-scale algorithm, and others are only relevant when using the medium-scale algorithm. See "Optimization Options" on page 6-8 for detailed information.

The LargeScale option specifies a preference for which algorithm to use. It is only a preference, because certain conditions must be met to use the large-scale algorithm. For lsqlin, when the problem has *only* upper and lower bounds, i.e., no linear inequalities or equalities are specified, the default algorithm is the large-scale method. Otherwise the medium-scale algorithm is used:

LargeScale Use large-scale algorithm if possible when set to 'on'. Use medium-scale algorithm when set to 'off'.

Medium-Scale and Large-Scale Algorithms

These options are used by both the medium-scale and large-scale algorithms:

Diagnostics	Display diagnostic information about the function to be minimized.
Display	Level of display. 'off' displays no output; 'final' (default) displays just the final output.
MaxIter	Maximum number of iterations allowed.
TypicalX	Typical x values.

Large-Scale Algorithm Only

These options are used only by the large-scale algorithm:

JacobMult Function handle for Jacobian multiply function. For large-scale structured problems, this function computes the Jacobian matrix product J*Y, J'*Y, or J'*(J*Y) without actually forming J. The function is of the form

```
W = jmfun(Jinfo,Y,flag,p1,p2,...)
```

where Jinfo and the additional parameters $p1, p2, \ldots$ contain the matrices used to compute J*Y (or J'*Y, or J'*(J*Y)). The first argument Jinfo must be the same as the second argument returned by the objective function fun, for example by

[F,Jinfo] = fun(x)

Y is a matrix that has the same number of rows as there are dimensions in the problem. flag determines which product to compute:

- If flag == 0 then W = J'*(J*Y).
- If flag > 0 then W = J*Y.
- If flag < 0 then W = J'*Y.

In each case, J is not formed explicitly. fsolve uses Jinfo to compute the preconditioner. The optional parameters p1, p2, ... can be any additional parameters needed by jmfun. See "Avoiding Global Variables via Anonymous and Nested Functions" on page 2-20 for information on how to supply values for these parameters.

Note 'Jacobian' must be set to 'on' for Jinfo to be passed from fun to jmfun.

See "Nonlinear Minimization with a Dense but Structured Hessian and Equality Constraints" on page 2-61 for a similar example.

MaxPCGIter Maximum number of PCG (preconditioned conjugate gradient) iterations (see "Algorithm" on page 8-163).

	PrecondBandWidthUpper bandwidth of preconditioner for PCG. By default, diagonal preconditioning is used (upper bandwidth of 0). For some problems, increasing the bandwidth reduces the number of PCG iterations. Setting PrecondBandWidth to 'Inf' uses a direct factorization (Cholesky) rather than the conjugate gradients (CG). The direct factorization is computationally more expensive than CG, but produces a better quality step towards the solution.			
	TolFun	Terminat	ion toleranc	e on the function value.
	TolPCG	Terminat	ion toleranc	e on the PCG iteration.
Examples		quares solution to the overdetermined system $C \cdot x = d$ b and $lb \le x \le ub$.		
	First, enter the co	oefficient mε	trices and t	he lower and upper bounds.
	C = [0.9501 0.2311 0.6068 0.4859 0.8912 d = [0.0578 0.3528 0.8131 0.0098 0.1388]; A =[0.7620 0.4564 0.0185 0.8214 0.4447	0.6153 0.7919 0.9218 0.7382 0.1762	0.4057 0.9354 0.9169 0.4102 0.8936];
	0.2027 0.1987 0.6037 b =[0.5251 0.2026	0.2721 0.1988 0.0152	0.7467 0.4450 0.9318	0.4659 0.4186 0.8462];

0.6721]; lb = -0.1*ones(4,1); ub = 2*ones(4,1);

Next, call the constrained linear least-squares routine.

```
[x,resnorm,residual,exitflag,output,lambda] = ...
lsqlin(C,d,A,b,[ ],[ ],lb,ub);
```

Entering x, lambda.ineqlin, lambda.lower, lambda.upper produces

```
x =
   -0.1000
   -0.1000
    0.2152
    0.3502
lambda.ineqlin =
         0
    0.2392
         0
lambda.lower =
    0.0409
    0.2784
         0
         0
lambda.upper =
         0
         0
         0
         0
```

Nonzero elements of the vectors in the fields of lambda indicate active constraints at the solution. In this case, the second inequality constraint (in lambda.ineqlin) and the first lower and second lower bound constraints (in lambda.lower) are active constraints (i.e., the solution is on their constraint boundaries).

Notes For problems with no constraints, use $\ (matrix left division)$. For example, $x = A \ b$.

Because the problem being solved is always convex, lsqlin will find a global, although not necessarily unique, solution.

Better numerical results are likely if you specify equalities explicitly, using Aeq and beq, instead of implicitly, using 1b and ub.

Large-Scale Optimization

If x0 is not strictly feasible, lsqlin chooses a new strictly feasible (centered) starting point.

If components of x have no upper (or lower) bounds, set the corresponding components of ub (or 1b) to Inf (or -Inf for 1b) as opposed to an arbitrary but very large positive (or negative in the case of lower bounds) number.

Algorithm Large-Scale Optimization

When the problem given to lsqlin has *only* upper and lower bounds; i.e., no linear inequalities or equalities are specified, and the matrix C has at least as many rows as columns, the default algorithm is the large-scale method. This method is a subspace trust region method based on the interior-reflective Newton method described in [1]. Each iteration involves the approximate solution of a large linear system using the method of preconditioned conjugate gradients (PCG). See "Trust-Region Methods for Nonlinear Minimization" on page 4-3 and "Preconditioned Conjugate Gradients" on page 4-7.

Medium-Scale Optimization

lsqlin, with the LargeScale option set to 'off' with optimset, or when linear inequalities or equalities are given, is based on quadprog, which uses an active set method similar to that described in [2]. It finds an initial feasible solution by first solving a linear programming problem. See "Quadratic Programming" on page 4-13.

Diagnostics Large-Scale Optimization

The large-scale method does not allow equal upper and lower bounds. For example, if lb(2) = ub(2), then lsqlin gives the following error:

Equal upper and lower bounds not permitted in this large-scale method. Use equality constraints and the medium-scale method instead.

At this time, you must use the medium-scale algorithm to solve equality constrained problems.

Medium-Scale Optimization

If the matrices C, A, or Aeq are sparse, and the problem formulation is not solvable using the large-scale method, lsqlin warns that the matrices are converted to full.

Warning: This problem formulation not yet available for sparse matrices. Converting to full to solve.

When a problem is infeasible, lsqlin gives a warning:

Warning: The constraints are overly stringent; there is no feasible solution.

In this case, lsqlin produces a result that minimizes the worst case constraint violation.

When the equality constraints are inconsistent, lsqlin gives

Warning: The equality constraints are overly stringent; there is no feasible solution.

Limitations At this time, the only levels of display, using the Display option in options, are 'off' and 'final'; iterative output using 'iter' is not available.

References	[1] Coleman, T.F. and Y. Li, "A Reflective Newton Method for Minimizing a Quadratic Function Subject to Bounds on Some of the Variables," <i>SIAM Journal on Optimization</i> , Vol. 6, Number 4, pp. 1040-1058, 1996.		
	[2] Gill, P.E., W. Murray, and M.H. Wright, <i>Practical Optimization</i> , Academic Press, London, UK, 1981.		
See Also	\ (matrix left division), lsqnonneg, quadprog, optimtool		

Isqnonlin

Purpose	Solve nonlinear least-squares (nonlinear data-fitting) problems		
Equation	Solves nonlinear least-squares curve fitting problems of the form		
	$\min_{x} (f(x)) = f_1(x)^2 + f_2(x)^2 + f_3(x)^2 + \dots + f_m(x)^2$		
Syntax	<pre>x = lsqnonlin(fun,x0) x = lsqnonlin(fun,x0,lb,ub) x = lsqnonlin(fun,x0,lb,ub,options)</pre>		
	[x,resnorm] = lsqnonlin()		
	<pre>[x,resnorm,residual] = lsqnonlin()</pre>		
	<pre>[x,resnorm,residual,exitflag] = lsqnonlin()</pre>		
	<pre>[x,resnorm,residual,exitflag,output] = lsqnonlin()</pre>		
	<pre>[x,resnorm,residual,exitflag,output,lambda] = lsqnonlin()</pre>		
	<pre>[x,resnorm,residual,exitflag,output,lambda,</pre>		
	jacobian] = lsqnonlin()		

Description

lsqnonlin solves nonlinear least-squares problems, including nonlinear data-fitting problems.

Rather than compute the value f(x) (the sum of squares), lsqnonlin requires the user-defined function to compute the *vector*-valued function

$$F(x) = \begin{bmatrix} f_1(x) \\ f_2(x) \\ f_3(x) \end{bmatrix}$$

Then, in vector terms, you can restate this optimization problem as

$$\min_{x} \frac{1}{2} \|F(x)\|_{2}^{2} - \frac{1}{2} \sum_{i} f_{i}(x)^{2}$$

where x is a vector and F(x) is a function that returns a vector value.

x = lsqnonlin(fun, x0) starts at the point x0 and finds a minimum of the sum of squares of the functions described in fun. fun should

return a vector of values and not the sum of squares of the values. (The algorithm implicitly sums and squares fun(x).)

x = lsqnonlin(fun, x0, lb, ub) defines a set of lower and upper bounds on the design variables in x, so that the solution is always in the range lb <= x <= ub.

x = lsqnonlin(fun, x0, lb, ub, options) minimizes with the optimization options specified in the structure options. Use optimset to set these options. Pass empty matrices for lb and ub if no bounds exist.

[x, resnorm] = lsqnonlin(...) returns the value of the squared 2-norm of the residual at x: sum(fun(x).^2).

[x, resnorm, residual] = lsqnonlin(...) returns the value of the residual fun(x) at the solution x.

[x,resnorm,residual,exitflag] = lsqnonlin(...) returns a value exitflag that describes the exit condition.

[x,resnorm,residual,exitflag,output] = lsqnonlin(...) returns a structure output that contains information about the optimization.

[x,resnorm,residual,exitflag,output,lambda] =
lsqnonlin(...) returns a structure lambda whose fields contain the
Lagrange multipliers at the solution x.

[x,resnorm,residual,exitflag,output,lambda,jacobian] =
lsqnonlin(...) returns the Jacobian of fun at the solution x.

Note If the specified input bounds for a problem are inconsistent, the output x is x0 and the outputs resnorm and residual are [].

Input"Function Arguments" on page 6-2 contains general descriptionsArgumentsof arguments passed into lsqnonlin. This section provides
function-specific details for fun and options:

Isqnonlin

fun The function whose sum of squares is minimized. fun is a function that accepts a vector x and returns a vector F, the objective functions evaluated at x. The function fun can be specified as a function handle for an M-file function

```
x = lsqnonlin(@myfun,x0)
```

where myfun is a MATLAB function such as

```
function F = myfun(x)
F = ... % Compute function values at x
```

fun can also be a function handle for an anonymous function.

x = lsqnonlin(@(x)sin(x.*x),x0);

If the user-defined values for x and F are matrices, they are converted to a vector using linear indexing.

If the Jacobian can also be computed *and* the Jacobian option is 'on', set by

options = optimset('Jacobian','on')

then the function fun must return, in a second output argument, the Jacobian value J, a matrix, at x. Note that by checking the value of nargout the function can avoid computing J when fun is called with only one output argument (in the case where the optimization algorithm only needs the value of F but not J).

```
function [F,J] = myfun(x)
F = ... % Objective function values at x
if nargout > 1 % Two output arguments
    J = ... % Jacobian of the function evaluated at x
end
```

If fun returns a vector (matrix) of m components and x has length n, where n is the length of x0, then the Jacobian J is an m-by-n matrix where J(i, j) is the partial derivative of F(i) with respect to x(j). (Note that the Jacobian J is the transpose of the gradient of F.)

options "Options" on page 8-170 provides the function-specific details for the options values.

Output Arguments

"Function Arguments" on page 6-2 contains general descriptions of arguments returned by lsqnonlin. This section provides function-specific details for exitflag, lambda, and output:

exitflag Integer identifying the reason the algorithm terminated. The following lists the values of exitflag and the corresponding reasons the algorithm terminated:

	algorithini terminatea.		
	1	Function converged to a solution x.	
	2	Change in x was less than the specified tolerance.	
	3	Change in the residual was less than the specified tolerance.	
	4	Magnitude of search direction was smaller than the specified tolerance.	
	0	Number of iterations exceeded options.MaxIter or number of function evaluations exceeded options.FunEvals.	
	- 1	Algorithm was terminated by the output function.	
	-2	Problem is infeasible: the bounds 1b and ub are inconsistent.	
	- 4	Line search could not sufficiently decrease the residual along the current search direction.	
lambda		ining the Lagrange multipliers at reparated by constraint type). The	
	lower	Lower bounds 1b	

Isqnonlin

	upper	Upper bounds ub	
output	Structure containing information about the optimization. The fields of the structure are		
	iterations	Number of iterations taken	
	funcCount	The number of function evaluations	
	algorithm	Algorithm used	
	cgiterations	Number of PCG iterations (large-scale algorithm only)	
	stepsize	The final step size taken (medium-scale algorithm only)	
	firstorderopt	Measure of first-order optimality (large-scale algorithm only)	
		For large-scale bound constrained problems, the first-order optimality is the infinity norm of v.*g, where v is defined as in "Box Constraints" on page 4-10, and g is the gradient $g = J^{T}F$ (see "Nonlinear Least-Squares" on page 4-12).	

Note The sum of squares should not be formed explicitly. Instead, your function should return a vector of function values. See "Examples" on page 8-174.

Options

Optimization options. You can set or change the values of these options using the optimset function. Some options apply to all algorithms, some are only relevant when you are using the large-scale algorithm, and others are only relevant when you are using the medium-scale algorithm. See "Optimization Options" on page 6-8 for detailed information.

The LargeScale option specifies a *preference* for which algorithm to use. It is only a preference because certain conditions must be met to use the large-scale or medium-scale algorithm. For the large-scale algorithm, the nonlinear system of equations cannot be underdetermined; that is, the number of equations (the number of elements of F returned by fun) must be at least as many as the length of x. Furthermore, only the large-scale algorithm handles bound constraints:

Medium-Scale and Large-Scale Algorithms

These options are used by both the medium-scale and large-scale algorithms:

DerivativeCheck	Compare user-supplied derivatives (Jacobian) to finite-differencing derivatives.	
Diagnostics	Display diagnostic information about the function to be minimized.	
DiffMaxChange	Maximum change in variables for finite differencing.	
DiffMinChange	Minimum change in variables for finite differencing.	
Display	Level of display. 'off' displays no output; 'iter' displays output at each iteration; 'final' (default) displays just the final output.	

LargeScale Use large-scale algorithm if possible when set to 'on'. Use medium-scale algorithm when set to 'off'.

lsqnonlin

Jacobian	If 'on', lsqnonlin uses a user-defined Jacobian (defined in fun), or Jacobian information (when using JacobMult), for the objective function. If 'off', lsqnonlin approximates the Jacobian using finite differences.
MaxFunEvals	Maximum number of function evaluations allowed.
MaxIter	Maximum number of iterations allowed.
OutputFcn	Specify one or more user-defined functions that an optimization function calls at each iteration. See "Output Function" on page 6-16.
PlotFcns	Plots various measures of progress while the algorithm executes, select from predefined plots or write your own. Specifying @optimplotx plots the current point; @optimplotfunccount plots the function count; @optimplotfval plots the function value; @optimplotresnorm plots the norm of the residuals; @optimplotstepsize plots the step size; @optimplotfirstorderopt plots the first-order of optimality.
TolFun	Termination tolerance on the function value.
TolX	Termination tolerance on x.
TypicalX	Typical x values.

Large-Scale Algorithm Only

These options are used only by the large-scale algorithm:

JacobMult Function handle for Jacobian multiply function. For large-scale structured problems, this function computes the Jacobian matrix product J*Y, J'*Y, or J'*(J*Y) without actually forming J. The function is of the form

```
W = jmfun(Jinfo,Y,flag,p1,p2,...)
```

where Jinfo and the additional parameters $p1, p2, \ldots$ contain the matrices used to compute J*Y (or J'*Y, or J'*(J*Y)). The first argument Jinfo must be the same as the second argument returned by the objective function fun, for example by

[F,Jinfo] = fun(x)

Y is a matrix that has the same number of rows as there are dimensions in the problem. flag determines which product to compute:

- If flag == 0 then W = J'*(J*Y).
- If flag > 0 then W = J*Y.
- If flag < 0 then W = J'*Y.

In each case, J is not formed explicitly. lsqnonlin uses Jinfo to compute the preconditioner. The optional parameters p1, p2, ... can be any additional parameters needed by jmfun. See "Avoiding Global Variables via Anonymous and Nested Functions" on page 2-20 for information on how to supply values for these parameters.

Note 'Jacobian' must be set to 'on' for Jinfo to be passed from fun to jmfun.

See "Nonlinear Minimization with a Dense but Structured Hessian and Equality Constraints" on page 2-61 for a similar example.

	Feiße – ein eineren einer keine	0 1 20
JacobPattern	Sparsity pattern of the Jacobian for finite	8-173
	differencing. If it is not convenient to compute	
	the Jacobian matrix J in fun, 1sqnon1in can	

MaxPCGIter	Maximum number of PCG (preconditioned conjugate gradient) iterations (see "Algorithm" on page 8-175).
PrecondBandWidth	Upper bandwidth of preconditioner for PCG. By default, diagonal preconditioning is used (upper bandwidth of 0). For some problems, increasing the bandwidth reduces the number of PCG iterations. Setting PrecondBandWidth to 'Inf' uses a direct factorization (Cholesky) rather than the conjugate gradients (CG). The direct factorization is computationally more expensive than CG, but produces a better quality step towards the solution.
TolPCG	Termination tolerance on the PCG iteration.

Medium-Scale Algorithm Only

These options are used only by the medium-scale algorithm:

LevenbergMarquardt	Choose Levenberg-Marquardt over Gauss-Newton algorithm.
LineSearchType	Line search algorithm choice.

Examples

Find *x* that minimizes

$$\sum_{k=1}^{10} (2+2k-e^{kx_1}-e^{kx_2})^2$$

starting at the point x = [0.3, 0.4].

Because lsqnonlin assumes that the sum of squares is *not* explicitly formed in the user-defined function, the function passed to lsqnonlin should instead compute the vector-valued function

$$F_k(x) = 2 + 2k - e^{kx_1} - e^{kx_2}$$

for k = 1 to 10 (that is, F should have k components).

First, write an M-file to compute the k-component vector F.

function F = myfun(x)
k = 1:10;
F = 2 + 2*k-exp(k*x(1))-exp(k*x(2));

Next, invoke an optimization routine.

x0 = [0.3 0.4] % Starting guess
[x,resnorm] = lsqnonlin(@myfun,x0) % Invoke optimizer

After about 24 function evaluations, this example gives the solution

```
x =
0.2578 0.2578
resnorm % Residual or sum of squares
resnorm =
124.3622
```

Algorithm Large-Scale Optimization

By default lsqnonlin chooses the large-scale algorithm. This algorithm is a subspace trust region method and is based on the interior-reflective Newton method described in [1] and [2]. Each iteration involves the approximate solution of a large linear system using the method of preconditioned conjugate gradients (PCG). See "Trust-Region Methods for Nonlinear Minimization" on page 4-3 and "Preconditioned Conjugate Gradients" on page 4-7.

Medium-Scale Optimization

If you set the LargeScale option set to 'off' with optimset, lsqnonlin uses the Levenberg-Marquardt method with line search [4], [5], and [6]. Alternatively, you can select a Gauss-Newton method [6] with line search by setting the LevenbergMarquardt option. Setting LevenbergMarquardt to 'off' (and LargeScale to 'off') selects the Gauss-Newton method, which is generally faster when the residual $\|F(x)\|_{2}^{2}$ is small.

The default line search algorithm, i.e., the LineSearchType option set to 'quadcubic', is a safeguarded mixed quadratic and cubic polynomial interpolation and extrapolation method. You can select a safeguarded cubic polynomial method by setting the LineSearchType option to 'cubicpoly'. This method generally requires fewer function evaluations but more gradient evaluations. Thus, if gradients are being supplied and can be calculated inexpensively, the cubic polynomial line search method is preferable. The algorithms used are described fully in Chapter 3, "Standard Algorithms".

Diagnostics Large-Scale Optimization

The large-scale method does not allow equal upper and lower bounds. For example, if lb(2)==ub(2), lsqlin gives the error

Equal upper and lower bounds not permitted.

(lsqnonlin does not handle equality constraints, which is another way to formulate equal bounds. If equality constraints are present, use fmincon, fminimax, or fgoalattain for alternative formulations where equality constraints can be included.)

Limitations The function to be minimized must be continuous. lsqnonlin might only give local solutions.

lsqnonlin only handles real variables. When *x* has complex variables, the variables must be split into real and imaginary parts.

Large-Scale Optimization

The large-scale method for lsqnonlin does not solve underdetermined systems; it requires that the number of equations (i.e., the number of elements of F) be at least as great as the number of variables. In the underdetermined case, the medium-scale algorithm is used instead. (If bound constraints exist, a warning is issued and the problem is solved with the bounds ignored.) See Large-Scale Problem Coverage

and Requirements on page 2-42 for more information on what problem formulations are covered and what information must be provided.

The preconditioner computation used in the preconditioned conjugate gradient part of the large-scale method forms JTJ (where J is the Jacobian matrix) before computing the preconditioner; therefore, a row of J with many nonzeros, which results in a nearly dense product JTJ, can lead to a costly solution process for large problems.

If components of x have no upper (or lower) bounds, then lsqnonlin prefers that the corresponding components of ub (or lb) be set to inf (or -inf for lower bounds) as opposed to an arbitrary but very large positive (or negative for lower bounds) number.

Medium-Scale Optimization

The medium-scale algorithm does not handle bound constraints.

Because the large-scale algorithm does not handle underdetermined systems and the medium-scale algorithm does not handle bound constraints, problems with both these characteristics cannot be solved by lsqnonlin.

References [1] Coleman, T.F. and Y. Li, "An Interior, Trust Region Approach for Nonlinear Minimization Subject to Bounds," *SIAM Journal on Optimization*, Vol. 6, pp. 418–445, 1996.

[2] Coleman, T.F. and Y. Li, "On the Convergence of Reflective Newton Methods for Large-Scale Nonlinear Minimization Subject to Bounds," *Mathematical Programming*, Vol. 67, Number 2, pp. 189-224, 1994.

[3] Dennis, J.E., Jr., "Nonlinear Least-Squares," *State of the Art in Numerical Analysis*, ed. D. Jacobs, Academic Press, pp. 269–312, 1977.

[4] Levenberg, K., "A Method for the Solution of Certain Problems in Least-Squares," *Quarterly Applied Math. 2*, pp. 164–168, 1944.

[5] Marquardt, D., "An Algorithm for Least-Squares Estimation of Nonlinear Parameters," *SIAM Journal Applied Math.*, Vol. 11, pp. 431–441, 1963.

[6] Moré, J.J., "The Levenberg-Marquardt Algorithm: Implementation and Theory," *Numerical Analysis*, ed. G. A. Watson, *Lecture Notes in Mathematics* 630, Springer Verlag, pp. 105–116, 1977.

See Also @(function_handle), lsqcurvefit, lsqlin, optimset, optimtool

Purpose	Solve nonnegative least-squares constraint problem			
Equation	Solves nonnegative least-squares curve fitting problems of the form			
	$\min_{x} \frac{1}{2} \left\ Cx - d \right\ _{2}^{2} \text{such that} x \ge 0$			
	where the matrix C and the vector d are the coefficients of the objective function. The vector, x , of independent variables is restricted to be nonnegative.			
Syntax	<pre>x = lsqnonneg(C,d) x = lsqnonneg(C,d,x0) x = lsqnonneg(C,d,x0,options) [x,resnorm] = lsqnonneg() [x,resnorm,residual] = lsqnonneg() [x,resnorm,residual,exitflag] = lsqnonneg() [x,resnorm,residual,exitflag,output] = lsqnonneg() [x,resnorm,residual,exitflag,output,lambda] = lsqnonneg()</pre>			
Description	x = lsqnonneg(C,d) returns the vector x that minimizes norm(C*x-d) subject to x >= 0. C and d must be real.			
	x = lsqnonneg(C,d,x0) uses x0 as the starting point if all x0 >= 0; otherwise, the default is used. The default start point is the origin (the default is also used when x0==[] or when only two input arguments are provided).			
	x = lsqnonneg(C,d,x0,options) minimizes with the optimization options specified in the structure options. Use optimset to set these options.			
	$[x,resnorm] = lsqnonneg()$ returns the value of the squared 2-norm of the residual, norm(C*x-d)^2.			
	[x,resnorm,residual] = lsqnonneg() returns the residual C*x-d.			
	<pre>[x,resnorm,residual,exitflag] = lsqnonneg() returns a value exitflag that describes the exit condition of lsqnonneg.</pre>			

lsqnonneg

Input Arguments	<pre>[x,resnorm,residual,exitflag,output] = lsqnonneg() returns a structure output that contains information about the optimization. [x,resnorm,residual,exitflag,output,lambda] = lsqnonneg() returns the Lagrange multipliers in the vector lambda. "Function Arguments" on page 6-2 contains general descriptions of arguments passed into lsqnonneg. This section provides function-specific details for options:</pre>			
	options	fields in the	options s on Option	or change the values of these structure, options. See s" on page 6-8 for detailed
		Display	output; output;	f display. 'off' displays no 'final' displays just the final 'notify' (default) displays only if the function does not ge.
		TolX	Termin	ation tolerance on x.
Output Arguments	"Function Arguments" on page 6-2 contains general descriptions of arguments returned by lsqnonneg. This section provides function-specific details for exitflag, lambda, and output:			
	exitflag	term exit	inated. T	fying the reason the algorithm 'he following lists the values of the corresponding reasons the minated.
		1		Function converged to a solution x.
		0		Number of iterations exceeded options.MaxIter.

lambda	Vector containing the Lagrange multipliers: lambda(i)<=0 when $x(i)$ is (approximately 0, and lambda(i) is (approximately) 0 when x(i)>0.	
output	Structure containing information about the optimization. The fields are	
	iterations	Number of iterations taken
	algorithm	Algorithm used

Examples Compare the unconstrained least-squares solution to the 1sqnonneg solution for a 4-by-2 problem.

```
) = C
      0.0372
                  0.2869
                  0.7071
      0.6861
                  0.6245
      0.6233
     0.6344
                 0.6170];
d = [
      0.8587
      0.1781
     0.0747
     0.8405];
[C \setminus d, lsqnonneg(C,d)] =
     -2.5627
                 0
     3.1108
                  0.6929
[norm(C^{*}(C \setminus d) - d), norm(C^{*}lsqnonneg(C,d) - d)] =
         0.6674 0.9118
```

The solution from 1sqnonneg does not fit as well as the least-squares solution. However, the nonnegative least-squares solution has no negative components.

lsqnonneg

Algorithm	<pre>lsqnonneg uses the algorithm described in [1]. The algorithm starts with a set of possible basis vectors and computes the associated dual vector lambda. It then selects the basis vector corresponding to the maximum value in lambda in order to swap it out of the basis in exchange for another possible candidate. This continues until lambda <= 0.</pre>
Notes	The nonnegative least-squares problem is a subset of the constrained linear least-squares problem. Thus, when C has more rows than columns (i.e., the system is overdetermined),
	<pre>[x,resnorm,residual,exitflag,output,lambda] = lsqnonneg(C,d)</pre>
	is equivalent to
	<pre>[m,n] = size(C); [x,resnorm,residual,exitflag,output,lambda_lsqlin] = lsqlin(C,d,-eye(n,n),zeros(n,1));</pre>
	<pre>except that lambda = -lambda_lsqlin.ineqlin.</pre>
	For problems greater than order 20, lsqlin might be faster than lsqnonneg; otherwise lsqnonneg is generally more efficient.
References	[1] Lawson, C.L. and R.J. Hanson, <i>Solving Least-Squares Problems</i> , Prentice-Hall, Chapter 23, p. 161, 1974.
See Also	\ (matrix left division), lsqlin, optimset, optimtool

Purpose	Optimization options values	
Syntax	<pre>val = optimget(options,'param') val = optimget(options,'param',default)</pre>	
Description	<pre>val = optimget(options, 'param') returns the value of the specified option in the optimization options structure options. You need to type only enough leading characters to define the option name uniquely. Case is ignored for option names.</pre>	
	<pre>val = optimget(options, 'param', default) returns default if the specified option is not defined in the optimization options structure options. Note that this form of the function is used primarily by other optimization functions.</pre>	
Examples	This statement returns the value of the Display option in the structure called my_options.	
	<pre>val = optimget(my_options,'Display')</pre>	
	This statement returns the value of the Display option in the structure called my_options (as in the previous example) except that if the Display option is not defined, it returns the value 'final'.	
	optnew = optimget(my_options,'Display','final');	
See Also	optimset	

optimset

Purpose	Create or edit optimization options structure
Syntax	<pre>options = optimset('param1',value1,'param2',value2,) optimset options = optimset options = optimset(optimfun) options = optimset(oldopts,'param1',value1,) options = optimset(oldopts,newopts)</pre>
Description	options = optimset('param1',value1,'param2',value2,) creates an optimization options structure called options, in which the specified options (param) have specified values. Any unspecified options are set to [] (options with value [] indicate to use the default value for that option when you pass options to the optimization function). It is sufficient to type only enough leading characters to define the option name uniquely. Case is ignored for option names.
	optimset with no input or output arguments displays a complete list of options with their valid values.
	options = optimset (with no input arguments) creates an options structure options where all fields are set to [].
	options = optimset(optimfun) creates an options structure options with all option names and default values relevant to the optimization function optimfun.
	options = optimset(oldopts,'param1',value1,) creates a copy of oldopts, modifying the specified options with the specified values.
	options = optimset(oldopts, newopts) combines an existing options structure, oldopts, with a new options structure, newopts. Any options in newopts with nonempty values overwrite the corresponding old options in oldopts.
Options	For more information about individual options, see the reference pages for the optimization functions that use these options. "Optimization Options" on page 6-8 provides descriptions of these options and which functions use them.

In the following lists, values in { } denote the default value; some options have different defaults for different optimization functions and so no values are shown in { }.

You can also view the optimization options and defaults by typing optimset at the command line.

Optimization options used by both large-scale and medium-scale algorithms:

DerivativeCheck	'on' {'off'}
Diagnostics	'on' {'off'}
Display	'off' 'iter' 'final' 'notify'
FunValCheck	{'off'} 'on'
GradObj	'on' {'off'}
Jacobian	'on' {'off'}
LargeScale	'on' 'off'. The default for fsolve is 'off'. The default for all other functions that provide a large-scale algorithm is 'on'.
MaxFunEvals	Positive integer
MaxIter	Positive integer
OutputFcn	<pre>function_handle {[]}. Specify one or more (using a cell array of function handles) user-defined functions that an optimization function calls at each iteration. See "Output Function" on page 6-16.</pre>
PlotFcns	<pre>function_handle {[]}. Specify one or more (using a cell array of function handles) pre- or user-defined plot functions that an optimization function calls at each iteration. See "Plot Functions" on page 6-25.</pre>
TolCon	Positive scalar

optimset

TolFun	Positive scalar
TolX	Positive scalar
TypicalX	Vector of all ones

Optimization options used by large-scale algorithms only:

Hessian	'on' {'off'}
HessMult	Function {[]}
HessPattern	Sparse matrix {sparse matrix of all ones}
InitialHessMatrix	{'identity'} 'scaled-identity' 'user-supplied'
InitialHessType	scalar vector {[]}
JacobMult	Function {[]}
JacobPattern	Sparse matrix {sparse matrix of all ones}
MaxPCGIter	Positive integer {the greater of 1 and floor(n/2))} where n is the number of elements in x0, the starting point
PrecondBandWidth	Positive integer {0} Inf
TolPCG	Positive scalar {0.1}

Optimization options used by medium-scale algorithms only:

BranchStrategy	'mininfeas' {'maxinfeas'}
DiffMaxChange	Positive scalar {1e-1}
DiffMinChange	Positive scalar $ \{1e-8\}$
GoalsExactAchieve	Positive scalar integer $ \{0\}$
GradConstr	'on' {'off'}
HessUpdate	{'bfgs'} 'dfp' 'steepdesc'
LevenbergMarquardt	'on' {'off'}

MaxNodes MaxRLPIter	Positive scalar {1000*NumberOfVariables} Positive scalar
MaxRLPIter	I I
	{100*NumberOfVariables}
MaxSQPIter	Positive integer
MaxTime	Positive scalar {7200}
MeritFunction	'singleobj' {'multiobj'}
MinAbsMax	Positive scalar integer $ \{0\}$
NodeDisplayInterval	Positive scalar {20}
NodeSearchStrategy	'df' {'bn'}
NonlEqnAlgorithm	{'dogleg'} 'lm' 'gn', where 'lm' is Levenburg-Marquardt and 'gn' is Gauss-Newton.
RelLineSrchBnd	Real nonnegative scalar {[]}
RelLineSrchBndDuration	Positive integer {1}
Simplex	When you set 'Simplex' to 'on' and 'LargeScale' to 'off', linprog uses the simplex algorithm to solve a contrained linear programming problem.
TolRLPFun	Positive scalar {1e-6}
TolXInteger	Positive scalar {1e-8}

Examples This statement creates an optimization options structure called options in which the Display option is set to 'iter' and the TolFun option is set to 1e-8.

options = optimset('Display','iter','TolFun',1e-8)

This statement makes a copy of the options structure called options, changing the value of the TolX option and storing new values in optnew.

```
optnew = optimset(options, 'TolX', 1e-4);
```

This statement returns an optimization options structure options that contains all the option names and default values relevant to the function fminbnd.

```
options = optimset('fminbnd')
```

If you only want to see the default values for $\ensuremath{\mathsf{fminbnd}}$, you can simply type

optimset fminbnd

or equivalently

optimset('fminbnd')

See Also optimget, optimtool

Purpose Tool to select solver, optimization options, and run problems **Syntax** optimtool optimtool(optstruct) optimtool('solver') **Description** optimtool opens the Optimization tool, a graphical user interface (GUI) for selecting a solver, the optimization options, and running problems. See Chapter 5, "Optimization Tool" for a complete description of the tool. optimtool can be used to run any optimization solver in Optimization Toolbox. Results can be exported to an M-file or to the MATLAB workspace as a structure. optimtool(optstruct) starts the Optimization Tool with optstruct. optstruct can either be an optimization options structure or optimization problem structure. An options structure can be created using the optimset function or by using the export option from optimtool. A problem structure can be created or modified in optimtool by exporting the problem information to the MATLAB workspace. optimtool('solver') starts the Optimization Tool with the specified solver, identified as a string, and the corresponding default options and problem fields. The solver functions available in Optimization Toolbox are valid inputs to the optimtool.

Options		Quick Reference <<
Stopping criteria		fmincon Solver
Max iterations:	Use default: 400	Find a minimum of a constrained
	C Specify:	nonlinear multivariable function
Max function evaluations:	⊙ Use default: 100*numberOfVariables	Click to expand the section below corresponding to your task.
	O Specify:	
Max nodes:	😨 Use default:	Problem Setup Solver and Algorithm
	C Specify:	Function to Minimize
Time limit (seconds):	O Use default:	▶ <u>Constraints</u>
	C Specify:	Run solver and view results
X tolerance:	Use default: 1.00e-06	Options
	O Specify:	Stopping criteria
Function tolerance:	Use default: 1.00e-06	Function value check
	O Specify:	• User-supplied derivatives
Nonlinear constraint tolerance:	Use default: 1.00e-06	<u>Approximated derivatives</u>
	O Specify:	Algorithm settings
Function value check		▶ Inner iteration stopping criteria
		Plot functions
Approximated derivatives		Output function
Algorithm settings		• Display to command window
 Multiobjective problem settir 	igs	More Information
	ria	Optimization Tool Chapter
		Function Equivalent
	 Stopping criteria Max iterations: Max function evaluations: Max nodes: Max nodes: Time limit (seconds): X tolerance: Function tolerance: Nonlinear constraint tolerance: Punction value check User-supplied derivatives Algorithm settings Multiobjective problem settir Inner iteration stopping crite Plot functions Output function 	Stopping criteria Max iterations: © Use default: 400 © Specify: Max function evaluations: © Use default: 100*numberOfVariables © Specify: Max nodes: © Use default: Max nodes: © Use default: © Specify: Time limit (seconds): © Use default: © Specify: X tolerance: © Use default: 1.00e-06 © Specify: Function tolerance: © Use default: 1.00e-06 © Specify: Nonlinear constraint tolerance: © Use default: 1.00e-06 © Specify: Nonlinear constraint tolerance: © Use default: 1.00e-06 © Specify: Nonlinear constraint tolerance: © Use default: 1.00e-06 © Specify: Nonlinear constraint tolerance: © Use default: 1.00e-06 © Specify: Nonlinear constraint tolerance: © Use default: 1.00e-06 © Specify: Nonlinear constraint tolerance: © Use default: 1.00e-06 © Specify: Punction value check I User-supplied derivatives I Approximated derivatives I Algorithm settings I Multiobjective problem settings I Inner iteration stopping criteria I Plot functions



Purpose	Solve quadratic programming problems		
Equation	Finds a minimum for a problem specified by		
	$\min_{x} \frac{1}{2}x^{T}Hx + f^{T}x \text{such that} A \cdot x \leq b$		
	$Aeq \cdot x = beq$		
	$lb \le x \le ub$		
	where <i>H</i> , <i>A</i> , and <i>Aeq</i> are matrices, and <i>f</i> , <i>b</i> , <i>beq</i> , <i>lb</i> , <i>ub</i> , and <i>x</i> are vectors.		
Syntax	<pre>x = quadprog(H,f,A,b) x = quadprog(H,f,A,b,Aeq,beq) x = quadprog(H,f,A,b,Aeq,beq,lb,ub) x = quadprog(H,f,A,b,Aeq,beq,lb,ub,x0) x = quadprog(H,f,A,b,Aeq,beq,lb,ub,x0,options) [x,fval] = quadprog() [x,fval,exitflag] = quadprog() [x,fval,exitflag,output] = quadprog() [x,fval,exitflag,output,lambda] = quadprog()</pre>		
Description	x = quadprog(H,f,A,b) returns a vector x that minimizes 1/2*x'*H*x + f'*x subject to A*x <= b.		
	x = quadprog(H,f,A,b,Aeq,beq) solves the preceding problem while additionally satisfying the equality constraints Aeq*x = beq.		
	x = quadprog(H,f,A,b,Aeq,beq,lb,ub) defines a set of lower and upper bounds on the design variables, x, so that the solution is in the range lb <= x <= ub.		
	x = quadprog(H,f,A,b,Aeq,beq,lb,ub,x0) sets the starting point to x0.		
	x = quadprog(H,f,A,b,Aeq,beq,lb,ub,x0,options) minimizes with the optimization options specified in the structure options. Use optimset to set these options.		

	[x,fval] = quadprog at x:	$g(\ldots)$ returns the v	value of the objective function
	fval = 0.5*x'*H*	x + f'*x.	
	[x,fval,exitflag] = quadprog() returns a value exitflag that describes the exit condition of quadprog.		
	[x,fval,exitflag,output] = quadprog() returns a structure output that contains information about the optimization.		
	<pre>[x,fval,exitflag,output,lambda] = quadprog() returns a structure lambda whose fields contain the Lagrange multipliers at the solution x.</pre>		
	Note If the specified output x is x0 and the		problem are inconsistent, the
Input Arguments	8	o quadprog. "Option	ns general descriptions of us" on page 8-194 provides alues.
Output Arguments	"Function Arguments" on page 6-2 contains general descriptions of arguments returned by quadprog. This section provides function-specific details for exitflag, lambda, and output:		
	exitflag	terminated. The	ng the reason the algorithm following lists the values of e corresponding reasons the ated:
		1	Function converged to a solution x.

	3	Change in the objective function value was smaller than the specified tolerance.	
	4	Local minimizer was found.	
	0	Number of iterations exceeded options.MaxIter.	
	-2	Problem is infeasible.	
	-3	Problem is unbounded.	
	- 4	Current search direction was not a direction of descent. No further progress could be made.	
	-7	Magnitude of search direction became too small. No further progress could be made.	
lambda	Structure containing the Lagrange multipliers at the solution x (separated by constraint type). The fields are		
	lower	Lower bounds 1b	
	upper	Upper bounds ub	
	ineqlin	Linear inequalities	
	eqlin	Linear equalities	
output	Structure containing optimization. The f	ng information about the fields are	
	iterations	Number of iterations taken	

algorithm	Algorithm used
cgiterations	Number of PCG iterations (large-scale algorithm only)
firstorderopt	Measure of first-order optimality (large-scale algorithm only)
	For large-scale bound constrained problems, the first-order optimality is the infinity norm of v.*g, where v is defined as in "Box Constraints" on page 4-10, and g is the gradient.
	For large-scale problems with linear equalities only, the first-order optimality is the 2-norm of the scaled residual $(z = M \setminus r)$ of the reduced preconditioned conjugate gradient calculation. See "Algorithm" on page 4-7 and "Linearly Constrained Problems" on page 4-9.

Options

Optimization options. Use optimset to set or change the values of these options. Some options apply to all algorithms, some are only relevant when using the large-scale algorithm, and others are only relevant when you are using the medium-scale algorithm. See "Optimization Options" on page 6-8 for detailed information.

The option to set an algorithm preference is as follows.

LargeScale	Use large-scale algorithm if possible when set to 'on'. Use medium-scale algorithm when set to 'off'.
	'on' is only a preference. If the problem has <i>only</i> upper and lower bounds; i.e., no linear inequalities or equalities are specified, the default algorithm is the large-scale method. Or, if the problem given to quadprog has <i>only</i> linear equalities; i.e., no upper and lower bounds or linear inequalities are specified, and the number of equalities is no greater than the length of x, the default algorithm is the large-scale method. Otherwise the medium-scale algorithm is used.

Medium-Scale and Large-Scale Algorithms

These options are used by both the medium-scale and large-scale algorithms:

Diagnostics	Display diagnostic information about the function to be minimized.
Display	Level of display. 'off' displays no output, and 'final' (default) displays just the final output.
MaxIter	Maximum number of iterations allowed.
TypicalX	Typical x values.

Large-Scale Algorithm Only

These options are used only by the large-scale algorithm:

HessMult	Function handle for Hessian multiply function. For large-scale structured problems, this function computes the Hessian matrix product H*Y without actually forming H. The function is of the form
	W = hmfun(Hinfo,Y)
	where Hinfo and possibly some additional parameters contain the matrices used to compute H*Y.
	See "Quadratic Minimization with a Dense but Structured Hessian" on page 2-67 for an example that uses this option.
MaxPCGIter	Maximum number of PCG (preconditioned conjugate gradient) iterations. See "Algorithm" on page 8-200 for more information.
PrecondBandWidth	Upper bandwidth of preconditioner for PCG. By default, diagonal preconditioning is used (upper bandwidth of 0). For some problems, increasing the bandwidth reduces the number of PCG iterations. Setting PrecondBandWidth to 'Inf' uses a direct factorization (Cholesky) rather than the conjugate gradients (CG). The direct factorization is computationally more expensive than CG, but produces a better quality step towards the solution.
TolFun	Termination tolerance on the function value. TolFun is used as the exit criterion for problems with simple lower and upper bounds (lb, ub).

TolPCG	Termination tolerance on the PCG iteration. TolPCG is used as the exit criterion for problems with only equality constraints (Aeq, beq).
TolX	Termination tolerance on x.

Examples Find values of x that minimize

$$f(x) = \frac{1}{2}x_1^2 + x_2^2 - x_1x_2 - 2x_1 - 6x_2$$

subject to

$$\begin{array}{c} x_1 + x_2 \leq 2 \\ - x_1 + 2 x_2 \leq 2 \\ 2 x_1 + x_2 \leq 3 \\ 0 \leq x_1, \quad 0 \leq x_2 \end{array}$$

First, note that this function can be written in matrix notation as

$$f(x) = \frac{1}{2}x^T H x + f^T x$$

where

$$H = \begin{bmatrix} 1 & -1 \\ \\ -1 & 2 \end{bmatrix}, \qquad f = \begin{bmatrix} -2 \\ \\ -6 \end{bmatrix}, \qquad x = \begin{bmatrix} x_1 \\ \\ x_2 \end{bmatrix}$$

Enter these coefficient matrices.

```
H = [1 -1; -1 2]
f = [-2; -6]
A = [1 1; -1 2; 2 1]
b = [2; 2; 3]
lb = zeros(2,1)
```

Next, invoke a quadratic programming routine.

```
[x,fval,exitflag,output,lambda] = ...
quadprog(H,f,A,b,[],[],lb)
```

This generates the solution

```
x =
     0.6667
     1.3333
fval =
    -8.2222
exitflag =
     1
output =
       iterations: 3
        algorithm: 'medium-scale: active-set'
    firstorderopt: []
     cgiterations: []
lambda.ineqlin
ans =
    3.1111
    0.4444
         0
lambda.lower
ans =
     0
     0
```

Nonzero elements of the vectors in the fields of lambda indicate active constraints at the solution. In this case, the first and second inequality constraints (in lambda.ineqlin) are active constraints (i.e., the solution is on their constraint boundaries). For this problem, all the lower bounds are inactive.

Notes In general quadprog locates a local solution unless the problem is strictly convex.

Better numerical results are likely if you specify equalities explicitly, using Aeq and beq, instead of implicitly, using 1b and ub.

If the components of x have no upper (or lower) bounds, then quadprog prefers that the corresponding components of ub (or 1b) be set to Inf (or -Inf for 1b) as opposed to an arbitrary but very large positive (or negative in the case of lower bounds) number.

Large-Scale Optimization

By default, quadprog uses the large-scale algorithm if you specify the feasible region using, but not both, of the following types of constraints:

- Upper and lower bounds constraints
- Linear equality constraints, in which the columns of the constraint matrix Aeq are linearly independent. Aeq is typically sparse.

You cannot use inequality constraints with the large-scale algorithm. If the preceding conditions are not met, quadprog reverts to the medium-scale algorithm.

If you do not supply x0, or x0 is not strictly feasible, quadprog chooses a new strictly feasible (centered) starting point.

If an equality constrained problem is posed and quadprog detects negative curvature, the optimization terminates because the constraints are not restrictive enough. In this case, exitflag is returned with the value -1, a message is displayed (unless the options Display option is 'off'), and the x returned is not a solution but a direction of negative curvature with respect to H.

For problems with simple lower and upper bounds (1b, ub), quadprog exits based on the value of TolFun. For problems with only equality constraints (Aeq, beq), the exit is based on TolPCG. Adjust TolFun and TolPCG to affect your results. TolX is used by both types of problems.

Algorithm Large-Scale Optimization

The large-scale algorithm is a subspace trust-region method based on the interior-reflective Newton method described in [1]. Each iteration involves the approximate solution of a large linear system using the method of preconditioned conjugate gradients (PCG). See "Trust-Region Methods for Nonlinear Minimization" on page 4-3 and "Preconditioned Conjugate Gradients" on page 4-7.

Medium-Scale Optimization

quadprog uses an active set method, which is also a projection method, similar to that described in [2]. It finds an initial feasible solution by first solving a linear programming problem. This method is discussed in Chapter 3, "Standard Algorithms".

Diagnostics Large-Scale Optimization

The large-scale method does not allow equal upper and lower bounds. For example, if lb(2) = ub(2), then quadprog gives this error:

Equal upper and lower bounds not permitted in this large-scale method. Use equality constraints and the medium-scale method instead.

If you only have equality constraints you can still use the large-scale method. But if you have both equalities and bounds, you must use the medium-scale method.

Medium-Scale Optimization

When the problem is infeasible, quadprog gives this warning:

Warning: The constraints are overly stringent; there is no feasible solution.

In this case, quadprog produces a result that minimizes the worst case constraint violation.

When the equality constraints are inconsistent, quadprog gives this warning:

Warning: The equality constraints are overly stringent; there is no feasible solution.

Unbounded solutions, which can occur when the Hessian ${\tt H}$ is negative semidefinite, can result in

Warning: The solution is unbounded and at infinity; the constraints are not restrictive enough.

In this case, quadprog returns a value of x that satisfies the constraints.

Limitations At this time the only levels of display, using the Display option in options, are 'off' and 'final'; iterative output using 'iter' is not available.

The solution to indefinite or negative definite problems is often unbounded (in this case, exitflag is returned with a negative value to show that a minimum was not found); when a finite solution does exist, quadprog might only give local minima, because the problem might be nonconvex.

Large-Scale Optimization

The linear equalities cannot be dependent (i.e., Aeq must have full row rank). Note that this means that Aeq cannot have more rows than columns. If either of these cases occurs, the medium-scale algorithm is called instead. See Large-Scale Problem Coverage and Requirements on page 2-42 for more information on what problem formulations are covered and what information must be provided.

References [1] Coleman, T.F. and Y. Li, "A Reflective Newton Method for Minimizing a Quadratic Function Subject to Bounds on some of the Variables," *SIAM Journal on Optimization*, Vol. 6, Number 4, pp. 1040-1058, 1996.

[2] Gill, P. E. and W. Murray, and M.H. Wright, *Practical Optimization*, Academic Press, London, UK, 1981.

See Also linprog, lsqlin, optimtool

Index

ε-Constraint method 3-47

A

active constraints linprog example 8-135 lsqlin example 8-162 quadprog example 8-198 active set method fmincon medium-scale algorithm 8-51 linprog medium-scale algorithm 8-136 lsqlin medium-scale algorithm 8-163 quadprog medium-scale algorithm 8-200 sequential quadratic programming (SQP) 3-34 attainment factor 8-24 axis crossing.. See zero of a function

B

banana function 3-6
BFGS formula 3-8
fmincon medium-scale algorithm 8-51
fminunc medium-scale algorithm 8-89
bintprog 8-2
bisection search 8-128
bound constraints, large-scale 4-10
box constraints.. See bound constraints

C

||C times x minus d|| squared 1-5
centering parameter 4-17
CG. See conjugate gradients
color 8-11
complementarity conditions 4-16
complex variables
 lsqcurvefit 8-152
 lsqnonlin 8-176
conjugate gradients 4-4
constrained minimization 8-34

large-scale example with bound constraints and banded preconditioner 2-55 with equality constraints 2-59 constraints linear 4-9 fmincon 8-51 fminimax 8-65 positive 2-19 continuous derivative gradient methods 3-6 convex problem 3-29 curve-fitting 7-3 8-141 categories 2-5 functions that apply 7-3

D

data-fitting 7-3 8-141 categories 2-5 functions that apply 7-3 dense columns, constraint matrix 4-17 DFP formula 8-89 direction of negative curvature 4-4 discontinuities 2-99 discontinuous problems fminsearch 8-73 fminunc 8-89 discrete variables 2-100 dual problem 4-16 duality gap 4-16

E

equality constraints dense columns 2-75 medium-scale example 2-18 equality constraints inconsistent warning, quadprog 8-200 equality constraints, linear large-scale 4-9 equation solving categories 2-5 functions that apply 7-2 error, Out of memory 2-50

F

feasibility conditions 4-16 feasible point, finding 3-37 fgoalattain 8-12 example 2-37 fixed variables 4-18 fixed-step ODE solver 2-33 fminbnd 8-28 fmincon 8-34 large-scale example with bound constraints and banded preconditioner 2-55 with equality constraints 2-59 medium-scale example 2-12 fminimax 8-54 example 2-33 fminsearch 8-68 fminunc 8-75 large-scale example 2-51 medium-scale example 2-10 warning messages 2-99 fseminf 8-91 fsolve 8-107 large-scale Jacobian 2-45 medium-scale analytic Jacobian 2-22 medium-scale finite difference Jacobian 2-25 fsolve medium-scale default 8-119 function arguments 6-2 function discontinuities 2-99 functions grouped by category 7-1 fzero 8-123 fzmult 8-129

G

gangstr 8-130 Gauss-Newton method (large-scale) nonlinear least-squares 4-12 Gauss-Newton method (medium-scale) implementation, nonlinear equations 3-27 implementation, nonlinear least squares 3-22 least-squares optimization 3-20 solving nonlinear equations 3-25 global minimum 2-98 goal attainment 3-49 example 2-37 fgoalattain 7-2 8-12 goaldemo 8-24 golden section search 8-32 gradient checking, analytic 2-17 gradient examples 2-15 gradient function 2-7 gradient methods continuous first derivative 3-6 quasi-Newton 3-7 unconstrained optimization 3-6

Η

Hessian modified message 3-34 Hessian modified twice message 3-34 Hessian sparsity structure 2-54 Hessian update 3-11 stage of SQP implementation 3-33 Hessian updating methods 3-8

inconsistent constraints 8-139 indefinite problems 8-201 infeasible message 3-34 infeasible optimization problems 2-99 infeasible problems 8-52 infeasible solution warning linprog 8-139 quadprog 8-200 inline objects 2-95 input arguments 6-2 integer variables 2-100 interior-point linear programming 4-15 introduction to optimization 3-4

J

Jacobian analytic 2-22 finite difference 2-25 large-scale nonlinear equations 2-45 Jacobian sparsity pattern 2-47

Κ

Kuhn-Tucker equations 3-29

L

Lagrange multipliers large-scale linear programming 4-19 large-scale functionality coverage 2-41 large-scale methods 4-1 demos 4-6 examples 2-40 least squares 3-20 categories 2-5 functions that apply 7-3 Levenberg-Marquardt method 3-21 lsqcurvefit medium-scale default 8-151 lsgnonlin medium-scale default 8-175 search direction 3-21 line search fminunc medium-scale default 8-89 fsolve medium-scale default 8-119 lsgcurvefit medium-scale default 8-151 lsgnonlin medium-scale default 8-175

unconstrained optimization 3-9 line search strategy 2-8 linear constraints 4-9 fmincon 8-51 fminimax 8-65 linear equations solve 8-118 linear least squares constrained 8-155 large-scale algorithm 4-14 large-scale example 2-72 nonnegative 7-3 8-179 unconstrained 8-163 linear programming 7-2 8-131 implementation 3-37 large-scale algorithm 4-15 large-scale example with dense columns in equalities 2-75 with equalities and inequalities 2-73 problem 3-4 linprog 8-131 large-scale example with dense columns in equalities 2-75 with equalities and inequalities 2-73 LIPSOL 4-15 lower bounds 2-13 lsqcurvefit 8-141 lsglin 8-155 large-scale example 2-72 lsgnonlin 8-166 convergence 2-101 large-scale example 2-47 medium-scale example 2-29 lsqnonneg 8-179

Μ

maximization 2-19 medium-scale methods 3-1 demos 3-5 Mehrotra's predictor-corrector algorithm 4-15 merit function 3-38 minimax examples 2-33 minimax problem, solving 7-2 8-54 minimization categories 2-3 functions that apply 7-2 multiobjective optimization 3-43 examples 2-26 fgoalattain 7-2 8-12

Ν

negative curvature direction in PCG algorithm 4-7 in trust-region methods 4-4 negative definite problems 8-201 Nelder and Mead 3-6 Newton direction approximate 4-4 Newton's method systems of nonlinear equations 3-25 unconstrained optimization 3-6 no update message 3-34 nonconvex problems 8-201 noninferior solution 3-44 nonlinear data-fitting fminsearch 8-74 fminunc 8-88 lsgnonlin 8-166 nonlinear equations Newton's method 3-25 nonlinear equations (large-scale) example with Jacobian 2-45 solving 8-107 nonlinear equations (medium-scale) 3-25 analytic Jacobian example 2-22 finite difference Jacobian example 2-25 Gauss-Newton method 3-25 solving 8-107 trust-region dogleg method 3-25

nonlinear least squares 3-22 fminsearch 8-74 fminunc 8-88 large-scale algorithm 4-12 large-scale example 2-47 lsqcurvefit 7-3 8-141 lsqnonlin 8-166 nonlinear programming 3-4

0

objective function 2-3 return values 2-101 optimality conditions linear programming 4-16 optimget 8-183 optimization functions by category 7-1 getting to a global minimum 2-98 handling infeasibility 2-99 helpful hints 2-98 introduction 3-4 objective function return values 2-101 troubleshooting 2-98 unconstrained 3-6 optimization parameters structure 2-78 optimget 7-3 8-183 optimset 7-3 8-184 **Optimization Tool 5-1** functions that apply 7-3 opening 5-2 optimtool 8-189 options 5-30 pausing and stopping 5-28 problem 5-7 running a problem 5-28 solvers 5-5 steps 5-4 optimset 8-184 optimtool 8-189 options parameters

descriptions 6-8 possible values 8-185 utility functions 7-3 Out of memory error 2-50 output arguments 6-2 output display 2-81 output function 2-88

Ρ

PCG. See preconditioned conjugate gradients preconditioned conjugate gradients 4-7 algorithm 4-7 in large-scale linear programming 4-17 in trust-region methods 4-4 preconditioner 2-46 banded 2-55 in PCG method 4-7 predictor-corrector algorithm 4-17 preprocessing 4-18 linear programming 4-15 primal problem 4-16 primal-dual algorithm 4-16 primal-dual interior-point 4-15 projection method quadprog medium-scale algorithm 8-200 sequential quadratic programming (SQP) 3-34

Q

quadprog 8-191 large-scale example 2-65 quadratic programming 3-4 fmincon 8-51 large-scale algorithm 4-13 large-scale example 2-65 quadprog 8-191 quasi-Newton method implementation 3-11 quasi-Newton methods 3-7 fminunc medium-scale algorithm 8-89 unconstrained optimization 3-7

R

reflective line search 4-13 reflective steps 4-10 definition 4-11 residual 3-19 revised simplex algorithm 3-39 Rosenbrock banana function 8-71 Rosenbrock's function 3-6

S

sampling interval 8-99 secular equation 4-4 semi-infinite constraints 7-2 8-91 Sherman-Morrison formula 4-17 signal processing example 2-36 simple bounds 2-13 simplex search 8-73 unconstrained optimization 3-6 Simulink Response Optimization. See Simulink **Response** Optimization Simulink, multiobjective example 2-27 singleton rows 4-18 solving nonlinear systems of equations 3-25 sparsity pattern Jacobian 2-47 sparsity structure, Hessian 2-54 SQP method 3-30 fmincon 8-51 implementation 3-34 steepest descent 8-89 stopping criteria, large-scale linear programming 4-18 structural rank 4-18 subspace

determination of 4-4 subspace, two-dimensional 4-4 systems of nonlinear equations solving 8-107

T

trust region 4-3 trust-region dogleg method (medium-scale) implementation for nonlinear equations 3-27 systems of nonlinear equations 3-25 two-dimensional subspace 4-4

U

unbounded solutions warning linprog 8-139 quadprog 8-201 unconstrained minimization fminsearch 8-68 fminunc 8-75 large-scale example 2-51 medium-scale example 2-10 one dimensional 7-2 8-28 unconstrained optimization 3-6 upper bounds 2-13

V

variable-step ODE solver 2-33

W

warning
 equality constraints inconsistent,
 quadprog 8-200
 infeasible solution, linprog 8-139
 infeasible solution, quadprog 8-200
 stuck at minimum, fsolve 8-120
 unbounded solutions, linprog 8-139
 unbounded solutions, quadprog 8-201
warnings displayed 2-100
weighted sum method 3-46

Z

zero curvature direction 4-7 zero finding 8-107 zero of a function, finding 8-123